

# RANKED TOP 1% IN THE NATION









When it comes to orthopedic & spine care, no one is better at getting you, back to you.

For more information, visit **hoagorthopedicinstitute.com** or call **844-325-8666**.

Hoag Orthopedic Institute



We Get You Back to You

Proud Sponsor of The Trinity League

# Santa Margarita Swimming & Diving



## **TABLE OF CONTENTS**

President	Andy Sulick
Principal	Cheri Woods
Vice President	Sergio Muniz
APStudent Services	Tom Smith
APAcademics	John Hayek
APAthletics	Jim Hartigan
APInstruction and School Climate	Monique Harrison
APMission Integration	Patrick Visconti
APCampus Life	Sammer Darwazeh
Athletic Director	Annie Garrett, Donald Evans
Assistant Athletic Director	Matt Girardin
Activities Director	Alicia Sayles
Athletic Trainers	Andrea Vega, Hope Frisch, Mike Burns
Director of Strength & Conditioning	Geno Del Rosario
Program Photography	Clara DeLain, Renee Blanc, Ron Blanc
Program Design & Layout	Ron Blanc



Sophomore **Sammy Cummins** looks to improve upon her impressive '22 debut.

Athletic Department Greetings	2
Eagle Coaches	4
Boys Varsity	8
Girls Varsity	10
Eagle Varsity Profiles	12
Varsity School Records	31
Eagle Swimming & Diving Alumni	32
2023 CIF Standards	40
2023 All-American Standards	41
CIF Relay Records	42
Top 10 Relays	43
CIF Championship Hall of Fame	44
CIF State Championship Hall of Fame	46
2023 CIF State Championship Standards	47
Eagles Swimming Heritage	52
Eagles Diving Heritage	56
Eagles Swimming All-Americans	58
Junior Varsity and Open School Records	60
Boys Junior Varsity	62
Boys Open	64
Girls Junior Varsity	65
Girls Open	67
All-Time Records	68
Trinity League Records and History	70
Eagles All-Time Top 10	88

# 2023 SANTA MARGARITA SWIMMING & DIVING SCHEDULE

Sat. Feb. 18	Eagles Pentathlon	Eagle Aquatics Center	1:00 pm
Sat. Feb. 25	Villa Park Relays	Villa Park High School	9:00 am
Thu. Mar. 24	Capo Valley Relays	Capo Valley High School	5:00 pm
Wed. Mar. 8	San Juan Hills	Eagle Aquatics Center	3:00 pm
Sat. Mar. 11	Santa Margarita Lower Level Invitational	Eagle Aquatics Center	2:00 pm
Thu. Mar. 16	Orange Lutheran	Santiago Canyon College	3:15 pm
Fri . Mar. 17	Mission Viejo Diving Invitational	Marguerite Rec Center	10:00 am
Thu. Mar 23	Jserra	Jserra Catholic High School	3:00 pm
Tue. Mar. 28	Loyola/Harvard Westlake/Marlborough	University of Southern California Oly	mpic F 1:00 pm
Thu. Mar. 30	Servite/Rosary	Eagle Aquatics Center	3:15 pm
Thu. Mar. 31	Mater Dei	Mater Dei High School	3:15 pm
Sat. Apr. 1	Santa Margarita Diving Invitational	Eagle Aquatics Center	10:00 am
Wed. Apr. 5	Mater Dei	Eagle Aquatics Center	3:15 pm
Sat. Apr. 15	Foothill Swim Games	Foothill High School	10:00 am
Sat. Apr. 15	California Catholic Swim Challenge	Sacred Heart Prep	10:00 am
Thu. Apr. 20	Fountain Valley	Eagle Aquatics Center	3:00 pm
Thu. Apr. 20	St. John Bosco	St. John Bosco	3:15 pm
Mon. Apr. 24	Trinity League Diving Finals	Marguerite Rec Center	9:00 am
Thu. Apr. 27	CIF Division I Diving Finals	Riverside City College	8:30 am
Fri. Apr. 28	Trinity League Finals	Jserra Catholic High School	2:00 pm
Fri. May 5	CIF Division I Finals	Riverside City College	3:00 pm
Sat. May 13	CIF State Finals	Clovis West High School	10:30 am



## Welcome to the 2022-2023 Eagle season!

On behalf of the Santa Margarita Catholic High School athletics program, we would like to thank our parents, alumni, fans, and sponsors for their support and patience as we worked to navigate through this unprecedented year.

Our program's mission, first and foremost, is to foster and develop a culture of Caritas Christi – the love of Christ – within each student-athlete. We believe that student participation in Santa Margarita athletics is about more than just development in speed, strength and skill. Our student-athletes are driven to push for excellence in athletics and academics, motivated by pursuing their full potential. This year – more than ever – has been a testament to the strong character, dedication, mental toughness, and resilience of our student-athletes, coaches and staff as they continued to adjust and thrive in the face of adversity during these ever-changing times. We are filled with gratitude that our student-athletes can demonstrate their talents in competition this season. Their work ethic and commitment to living Caritas Christi are to be commended.

We are incredibly grateful for the continued support and overflowing passion shown to our student-athletes and athletic community by parents, alumni, fans, and supporters during these challenging times. Coaches, we thank you for your unwavering love and commitment to our student-athletes and our school. To our student-athletes, your perseverance and dedication to your school and one another continue to amaze us. We are proud to call you Eagle student-athletes and are praying for you as you pursue greatness through spiritual growth, academic success and athletic development. Best of luck to all of our student-athletes and teams! Go Eagles!

**Jim Hartigan** Assistant Principal, Athletics

Annie Mai-Garrett '04
Athletic Director



# **Santa Margarita Swimming & Diving**









## Rich Blanc-Head Coach

Coach Blanc begins his 26th year coaching the Girls Varsity and the 24th year coaching the Boys Varsity. In 2022, the Girls Varsity finished with an overall record of 6-0, won its 22nd straight Trinity League championship and won the CIF Division I Championships for the 8th year in a row. The team also was named Swimming World magazine's National high school champions. The Boys Varsity had its most successful season finishing with a 7-0 overall record, won the Trinity League championship, and won back-to-back CIF Division I title. Both varsity teams ended the season ranked in the Orange County Register top team. Coach Blanc now has a combined 323-73-3 dual meet record and SMCHS is considered one of the top swimming programs in the nation. In 2000 and 2017, he was named the Orange County Swim Coach of the Year, and in 2014 and 2022, Coach Blanc was named the National High School Swimming Coach of the Year. In addition to swimming, Coach Blanc teaches Economics at SMCHS. He resides in Portola Hills and is married to his lovely bride Taylor and together they are raising their amazing sons Adrian and Chance.



## Ron Blanc-Head Coach

Like his brother, Coach Blanc brings 35 years of swim coaching experience to the Eagles. Coach Blanc coached at Mater Dei for 9 years, winning the 1990 CIF swimming title and a school-record 40 dual meets in a row. Coach Blanc has now coached at SMCHS for 27 years. When Coach Blancs captured the 2000 CIF swimming championship at SMCHS, they became the only coaches in CIF swimming history to win 2 CIF titles at 2 different schools. Coach Blanc has had the privilege of coaching 130 All-Americans and 453 All-CIF swimmers at SMCHS. Since he began coaching at SMCHS, both varsities have been ranked in the Top 10 in the OC Register every year and has won 106 of 132 possible team league titles—a record no team in the Trinity league can match. In 2014, Coach Blanc was named the National High School Swim Coach of the Year and the California Swim Coach of the Year in 2022. He is a Level 5 Certified coach with the ASCA which only the top 5% of coaches in the U.S. achieve. He is also the Admissions Director at SMCHS and is married to his lovely bride, Kelley and reside in Ladera Ranch with their amaaaazing cat, Mochi.





SM became the first high school in over a decade to win back-to-back CIF titles in both the boys and girls last year.

# **Eagles Coaching Staff**



#### YEAR-BY-YEAR WITH COACH BLANCS

YEAR	SCHOOL	<b>GIRLS VARSITY</b>	<b>BOYS VARSITY</b>	<b>LEAGUE CHAMPIONSHIPS</b>	CIF CHAMPIONSHIP
1989	Mater Dei	8-1	5-4	League Champions (Girls)	CIF Runner Up (Girls)
1990	Mater Dei	12-0	8-3-1	League Champions (Girls)	CIF Champions (Girls)
1991	Mater Dei	11-0	6-5	League Champions (Girls)	l
1992	Mater Dei	10-0	8-2	League Champions (Girls)	
1993	Mater Dei	5-5-1	5-6		
1994	Mater Dei		6-5		
1995	Mater Dei		2-8		
1996	Santa Margarita	8-3 (JV)	7-4 (JV)		
1997	Santa Margarita	8-3-1 (JV)	8-4 (JV)		
1998	Santa Margarita	7-5	1		
1999	Santa Margarita	10-3	5-7-1		
2000	Santa Margarita	11-0	8-3	League Champions (Girls/Boys)	CIF Champions (Girls)
2001	Santa Margarita	8-1	8-1	League Champions (Girls/Boys)	CIF Runner Up (Boys)
2002	Santa Margarita	9-0	7-2	League Champions (Girls)	CIF Runner Up (Girls)
2003	Santa Margarita	7-2	6-3	League Champions (Girls)	
2004	Santa Margarita	9-1-1	6-4-1	League Champions (Girls)	
2005	Santa Margarita	9-2	9-2	League Champions (Girls/Boys)	
2006	Santa Margarita	7-1	5-3	League Champions (Girls/Boys)	CIF Runner Up (Girls)
2007	Santa Margarita	8-1	5-4	League Champions (Girls/Boys)	
2008	Santa Margarita	7-3	7-3	League Champions (Girls/Boys)	
2009	Santa Margarita	6-2	6-2	League Champions (Girls/Boys)	
2010	Santa Margarita	6-2	5-3	League Champions (Girls)	
2011	Santa Margarita	7-1	8-0	League Champions (Girls/Boys)	
2012	Santa Margarita	8-0	6-2	League Champions (Girls)	
2013	Santa Margarita	8-0	8-0	League Champions (Girls/Boys)	
2014	Santa Margarita	7-0	7-0	League Champions (Girls/Boys)	CIF Champions (Girls)
2015	Santa Margarita	6-0	6-1	League Champions (Girls)	CIF Champions (Girls)
2016	Santa Margarita	6-0	6-0-1	League Champions (Girls)	CIF Champions (Girls)
2017	Santa Margarita	6-0#	6-1	League Champions (Girls)	CIF Champions (Girls)
2018	Santa Margarita	6-0*#	5-2	League Champions (Girls/Boys)	State & CIF Champions (Girls)
2019	Santa Margarita	6-0*	6-1	League Champions (Girls/Boys)	State & CIF Champions (Girls) CIF Runner Up (Boys)
2020	Santa Margarita	1-0	0-1	Season cut short due to COVID-19	
2021	Santa Margarita	5-0*#	5-1	League Champions (Girls/Boys)	CIF Champions (Girls/Boys)
2022	Santa Margarita	6-0*#	7-0	League Champions (Girls/Boys)	CIF Champions (Girls/Boy
2022	Jania margarila	J	/	League champions (onis/boys)	Cir Circinpions (Giris/Boy

<sup>\*</sup>State Champions

**#National Champions** 

## Renee Blanc-Supernaw—Girls JV Head Coach

Coach Supernaw returns for her 26th year coaching the Eagles Junior Varsity. In her 25 years with the Eagles, Coach Supernaw has compiled one of the most impressive records of any junior varsity team in California. She has coached the team to a 179-16 overall record and has guided her swimmers to break 112 lower level school records. Her JV team in 2022 won its 22nd straight Trinity League championship, unprecedented in league history, going undefeated in league (4-0) and 6-0 overall. Coach Supernaw's teams have built a reputation as the best junior varsity girls program in California state history. 166 of her swimmers have won individual league titles in 23 years. Coach Supernaw teaches math at SM & enjoys making lemon squares and is married to the love of her life, Shaun and lives in Ladera Ranch with their incredible daughter Kayla Marie.

# in the second se

## Kristen Zepeda—Boys JV Head Coach

Santa Margarita is blessed to welcome back Coach Kristen Zepeda to the staff. In 2022, Coach Zepeda led the Boys JV team to a 6-1 overall record and back-to-back Trinity League titles. In the past four years, her team broke 11 league records and 20 school records. Coach Zepeda is no stranger to Orange County swimming as she swam for and graduated from Mission Viejo high and was a long-time member of the Mission Viejo Nadadores swim team. Coach Zepeda went on to swim at Texas Christian University (TCU) where she majored in Communications. After gaining her teaching credential from Cal State Fullerton, she student taught at Tesoro high school. For three years, Coach Zepeda was the Girls Head Water Polo coach and Boys Head Swimming Coach at Trabuco Hills high school. She currently teaches English at SM and resides in Newport Beach.







## Joel Yamasaki—Boys Open Head Coach

Finding high-quality and experienced coaches is always a challenge, so finding Coach Joel Yamasaki is truly a blessing. Coach Yamasaki bring extensive swimming experience to the position. Coach Yamasaki swam for the Hawthorne Otters swim club and the Lakewood Aquatics Club, and at Millikan High School, where he set 2 Moore League records in the 100 free (:51.11) and the 100 fly (:57.13). Coach Yamasaki then went onto swim at Long Beach City College with his 3rd legendary coach, Dennis Fosdick. In 2022, Coach Yamasaki led the Boys Open to the Trinity League championship and a 7-0 record, and his swimmers have broken 5 school and 3 league records. Coach Yamasaki enjoys "meat and potatoes" and eating anything salty and spicy.



## Olivia Romo-Slobodien—Girls Open Head Coach

Also back to the coaching staff but not new to Santa Margarita is Coach Olivia Romo. Coach Romo is no stranger to Eagle Aquatics as she swam for four years and played water polo for four years, being part of a Trinity League championship team in each season of swimming. Coach Romo was a captain of the SM Swim Team her senior year and is part of the school-record 4x50 backstroke relay. Coach Romo then swam played water polo at Goldenwest College. In 2015, 2016 and 2018 Coach Romo led the Frosh/Soph Boys teams and helped coach the team to the Trinity league title in '18. In 2022, Coach Romo led the Girls Open to the Trinity league title and a 6-0 overall record. Coach Romo enjoys going to the beach and camping, and is a newlywed to the love of her life, Ben.



## **Bailey Martin—Boys Assistant Coach**

Santa Margarita is honored to see Coach Bailey Martin return to the coaching staff. Coach Martin joined the SMCHS faculty and staff as our registrar and first swam competitively at age 10. Coach Martin spent four years on her high school swim team at Heritage High School in Northern California where she was named a team captain in her senior year. Coach Martin gained further swim experience by being a member of the Seawolves club swim team and taught swim lessons throughout high school. A lifeguard at the University of Oregon's rec center, Coach Martin works at famous Hanna's Steakhouse. Coach Martin enjoys camping at Joshua Tree, going to the beach, weightlifting and running and spending time with her beloved German Shepard.



## Johnnie Frater-Girls Assistant Coach

Joining the Eagles coaching staff this season is Coach Johnnie Frater. Coach Frater brings an extensive swimming and coaching background to the team. Coach Frater is an American Swim Coaches Association (ASCA) Level 2 certified coach which includes being a Stroke Certified coach as well. Coach Frater also has her ASCA Level 2 certification in Disability swimming and has attended Para coaching sessions at the Olympic Training Center in Colorado Springs. Coach Frater enjoys reading, practicing math, genealogy research, and spending time with family and her pets (the amazing Gema, her pet lab, and feisty Stitchy, her pet cat). Coach Frater teaches in the math department at SM and enjoys the bio-mechanical aspects of the sport of swimming.



# Clara DeLain—Boys Assistant Coach

In her first year with Santa Margarita swimming, Coach Clara Delain joins the coaching staff in 2023. Coach Delain is not a stranger to Santa Margarita Catholic High School as she teaches in the visual arts department teaching photography and art. Coach DeLain began her swimming career swimming in high school at JSerra Catholic High School and has coached swimming with the San Juan Sea Lions. She is eager to begin working with the student/athletes at SMCHS not only teaching about swimming and technique, but about the importance of being a supportive teammate and team player. Coach DeLain enjoys eating a good cheeseburger and has a go-to place—the Shwack in Dana Point—for her favorite burger bite. Coach DeLain also enjoys all things arts and crafts.



# Santa Margarita Swimming & Diving Team Captains





# **Eagle Boys Varsity**



NAME



HEIGHT

**EVENTS** 

Jacob Cadaval	Senior	<sub> </sub> 6'1"	Breaststroke, Distance, IM
Allen Cai	Senior	6'0"	Sprints, Butterfly, IM
Jaden Ficklen	Senior	6'1"	Sprints, Distance
Tony Ju	Senior	6'0"	Sprints, Butterfly, Distance
Keller Morgan	Senior	6'7"	Distance, Breaststroke, IM
Humberto Najera	Senior	6'0"	IM, Butterfly, Backstroke
Jack Nugent	Senior	6'1"	IM, Backstroke, Distance
lacky Xing	Senior	5'11"	Breaststroke, IM, Sprints
Hunter Cehelnik	Junior	5'10"	Sprints, Backstroke, Butterfly
Dean Fujimoto	Junior	6'2"	Backstroke, Distance, IM
Ramon Jiang	Junior	6'0"	Sprints, Butterfly, Backstroke
Cole Matsuoka	Junior	5'7"	Distance, Breaststroke, IM
Daniel Verdolaga	Junior	5'8"	IM, Breaststroke, Butterfly
Nathan Wu	Junior	6'0"	Breaststroke, IM, Backstroke
Jerry Yan	Junior	5'11"	Butterfly, Backstroke, IM
Ryley Yoo	Junior	5'7"	Butterfly, Breaststroke, IM
Daniel Fu	Sophomore	6'0"	Backstroke, Butterfly, IM
Matthew Kim	Sophomore	5'9"	IM, Breaststroke, Distance
Adam Lee	Sophomore	6'0"	Distance, Backstroke, Sprints
Nicholas Lee	Sophomore	5'10"	Backstroke, Butterfly, IM
Valentino Nieto	Sophomore	5'10"	Diving
Carson Eich	Freshman	5'9"	Sprints, Backstroke, Distance
Sonit Joshi	Freshman	5'5"	Breaststroke, IM, Butterfly
Chase Kim	Freshman	6'3"	Sprints, Breaststroke, IM
Darren Nguyen	Freshman	5'5"	Backstroke, Butterfly, IM
Nolan Weijland	Freshman	5'7"	Distance, Breaststroke, IM
Zachary Zhang	Freshman	5'8"	Breast, IM, Distance

**CLASS** 

# 2023

## **Boys Varsity Preview**



This is gonna be fun! Last season, the Boys Varsity enjoyed their most successful season to date. Trinity League champions, Backto-Back CIF D-1 champions, a CIF State Runner up finish, and #4 national ranking in the NISCA National Dual Meet championships. And 2023 will be even better! The most talented team in Boys SM history arrive in 2023 and the sky is the limit.

After graduating zero senior swimmers in 2022, the 2023 senior class is loaded. Rapidly improving Jacob Cadaval is set for an epic conclusion of his high school career. Being looked at by schools such as ASU, Jacob has already dropped a full second in the 100 breast and can make State finals. Allen Cai, one of the strongest freestylers in the state, is prepping for a senior year that will see him to swim at State once again. Allen swam a leg on the state runner up 400 free relay that raced to an Orange County record. Jaden Ficklen made the most of his debut season with the Eagles in 2022 with a pair of individual swims at CIF State. An All-American in the 200 freestyle, Jaden will take his considerable talents to the University of Michigan. CIF State finalist in the 100 free, Tony Ju recently signed with Cal Baptist University. Tony anchored the fastest 400 free relay in Orange County history and grabbed a second school record in the 200 free relay. CIF individual champion in the 200 IM, Keller Morgan will swim at USC next fall. Keller broke the school record in the 100 breaststroke in 2022 as the first Eagle under 56 seconds in the event. A senior currently on fire with his swimming is **Humberto Najera**. A Cal signee and three-time All-American, Humberto holds the SM record in the 200 IM, knocking off legendary Grant Shoults off of the record board. UC Santa Barbarabound Jack Nugent takes his State-qualifying backstroke speed into his senior year. Jack has made steady progress in all of his strokes to make All-American in multiple events in 2023. Jacky **Xing** is one of the top breaststroke stars in the U.S. owning a rare sub-2:00 in the 200 breast. Jacky will rebound from a year dealing with a back injury to finish his career at State.

The junior class is deep and dangerous! Hunter Cehelnik exploded onto the high school swimming world with 4 swims at CIF State. Hunter also owns three school records on all three relays and is being recruited by the top universities in the land. Dean Fujimoto has a PhD in the backstroke but has become a more versatile swimmer in the past year. With an eye on qualifying for CIF, Dean is also a team player willing to swim whatever the team needs him to race. Ramon Jiang broke through with his first school record shattering the mark in the 100 backstroke. An All-American in the back in 2023, Ramon is also a premier sprinter who will take his skills a fortunate university in two years. Cole Matsuoka earned a varsity letter being on JV last year and now takes a varsity spot this year. Cole's 4:55 500 free places him close to CIF consideration times in the distance race. Daniel Verdolaga is nationally ranked in the butterfly earning his second straight All-American recognition in the 100 fly. His versatility shines in his All-American time in the 200 IM and developing freestyle sprints—committed to West Point. Nathan Wu won't be satisfied with his high school swimming until he reaches CIF State and posts All-American times. Both goals are in range in 2023 and the coaches look at Nathan as a key component of the team's run to the state title. Focused and hardworking, Jerry Yan brings an exemplary work-ethic to every practice and meet. Jerry scored points at CIF State in the 100 fly and earned his first All-American time in that race. Ryley Yoo joined the team as a sophomore in 2022 and immediately made an impact. Ryley snapped up his first-ever CIF individual swim in the 100 fly and wants to take the next step and advance to State finals

A talented sophomore class elevated its star power with three talented transfers. Daniel Fu took full advantage of his varsity roster spot in 2022 to get a CIF consideration time in the 100 fly. An improved freestyle sprinter and IM swimmer, Daniel is a definition of versatility. Matthew Kim enjoyed a CIF swim in the 500 freestyle in his freshman year. Freshmen at CIF are rare sights making Matthew's accomplishment that much more impressive. Adam Lee transfers in with a CIF pedigree in the 200 and 500 freestyles. Adam's 4:37 in the 500 free makes him one of the top distance swimmers at CIF and he can take his talents all the way to state too. Nicholas Lee arrives from St. Francis HS where he qualified for CIF in the backstroke as a freshman. Nicholas has just dropped major time in the 100 and 200 freestyles and will be a factor at CIF this year. Potentially the transfer with the largest impact on CIF and State scoring is diver Valentino Nieto. Valentino is the defending CIF section diving champion and placed 7th at CIF State finals as a freshman.

Some fabulous freshmen begin their Eagle journey on varsity. Carson Eich already owns a 22-48-1:45 combo in the 50, 100, and 200 freestyles. A future Eagle sprinting great. Sonit Joshi cracked a 1:00 in the 100 breast and is ready to go sub-2:00 in the IM. Sonit will be a team captain in the years to come. Chase Kim is a 6'3" freshman sprinter with CIF and State potential. An unlimited future ahead of him. Darren Nguyen is the top flyback combo swimmer in Orange County in the Class of 2026. That makes his IM dangerous too. Nolan Weijland swam a swift 4:47 in the 500, dropping 15 seconds from his prior PR. A few more seconds will give Nolan a CIF entry time. Zachary Zhang already is a 58 in the breast and has freestyle sprint times as well. To put the 58 in perspective, that is faster than the current school record holder's incoming freshman time in the breast.







NAME	CLASS	HEIGHT	EVENTS	NAME	CLASS	HEIGHT	EVENTS
Ellie Davis	Senior	5'8"	Butterfly, Breaststroke, IM	Nicole Christensen	Sophomore	5'4"	IM, Breaststroke, Distance
Leah Healy	Senior	5'5"	Backstroke, Butterfly, IM	Cameron Craycraft	Sophomore	5'3"	Diving
Asia Kozan	Senior	5'8"	Butterfly, IM, Sprints	Sammy Cummins	Sophomore	5'4"	Butterfly, Distance, IM
Lena Li	Senior	5'11"	Breaststroke, Butterfly, IM	Jenna Haigh	Sophomore	5'8"	Diving
Maggie McGuire	Senior	5'8"	Backstroke, Distance, IM	Giselle Hollis	Sophomore	5'10"	Distance, Sprints, Backstroke
Abby O'Sullivan	Senior	5'5"	Distance, Butterfly, IM	Morgan Hoppe	Sophomore	5'9"	Backstroke, Breaststroke, IM
Matilde Turrini	Senior	5'7"	Distance, Backstroke, Sprints	Audrey Lee	Sophomore	5'5"	Sprints, Butterfly, IM
Linda Yu	Senior	5'5"	Sprints, Distance, Butterfly	Victoria Mori	Sophomore	5'4"	Breaststroke, Butterfly, IM
Kaitlyn Kreb	Junior	5'10"	Sprints, Breaststroke, IM	Teagan O'Dell	Sophomore	6'0"	Backstroke, IM, Freestyle
Zoe Le	Junior	5'6"	Backstroke, Distance, IM	Caroline Powell	Sophomore	5'3"	Butterfly, Sprints, IM
Ariel Lin	Junior	5'5"	Sprints, Backstroke, Butterfly	Chloe Stinson	Sophomore	5'9"	Sprints, Butterfly, IM
Teia Salvino	Junior	5'9"	Sprints, Backstroke, Butterfly	Riley Covas	Freshman	5'8"	Diving
Charlie Spittle	Junior	5'7"	Diving	Kali Rankin Zelada	Freshman	5'3"	Distance, Butterfly, IM
Makenna Wilson	Junior	5'6"	IM, Butterfly, Backstroke	Kenna Stinson	Freshman	5'6"	Backstroke, Distance, IM
Gracyn Aquino	Sophomore	5'8"	Sprints, Backstroke, Distance	Sophia Zhu	Freshman	5'5"	Breaststroke, Butterfly, IM

## **Girls Varsity Preview**



Wow! That's an ideal word to describe the Girls Varsity 2022 season. Named Swimming World magazine and NISCA National Champions, a 3<sup>rd</sup> straight California State Championship, an 8<sup>th</sup> consecutive CIF title, and 22 Trinity League titles in a row and 2022 will be tough to top. Throw in a national record in the 400 free relay and 2022 will be one for the records book. And the 2023 team may be even better!

A dominant senior class begins with Ellie Davis. Ellie has developed into a CIF middle and distance freestyler with PR's of 1:57 and 5:17 in the 200 and 500 freestyles. Look for Ellie to sign with a college in the spring. Leah Healy makes the jump from Junior Varsity to Varsity in her senior year. Her dedication to the program and her stellar back, fly, and IM times earn Leah the slot. Arguably the most improved swimmer on the team, Asia Kozan has become one of the top 5 seniors in the Class of 2023. Now a 1:45 200 freestyler and a 1:57 time in the IM, Asia will contend for CIF and State individual titles. Another highly improved swimmer is senior Lena Li. Lena has dropped time in the free sprints to rank as one of the fastest sprinters in California. Auburn signee Maggie McGuire will conclude her career as one of the greatest backstroke swimmers in school history. A leader in and out of the pool, Maggie is a multi-All-American in the back and 500 free. Heading to the University of Notre Dame after this season, Abby O'Sullivan won the first 500 free CIF title in school history. Abby's 2022 season capped with a 2<sup>nd</sup> place finish at CIF State finals. Matilde Turrini wraps up her Eagle career after earning her first CIF swim in the 100 back in 2022. Matilde will be swimming at the University of Chicago next Fall. Linda Yu made All-American in the 100 freestyle last season. One of the few swimmers in America that has gone under :51 in the 100, she is college-bound.

The junior class only has six members, but all have CIF talent. Kaitlyn Kreb moves up to the varsity from two season on JV after a throw-down Pentathlon performance. Kaitlyn has CIF speed in the 50 and 100 freestyles. Zoe Le is a backstroke specialist who has just broken the 1:00 barrier in the 100 back. Zoe now takes aim on earning a CIF spot this Spring. Ariel Lin earned CIF times in the 50 and 100 free last season and swam on the CIF and CIF State champion 200 free relay. Ariel has been working hard in the high school off-season and made her first Junior Nationals qualifying in the 50 free. One of the top 5 sprinters nationally in her class is Teia Salvino. Teia won double gold in the 50 free and 100 free at the State championships in 2022 and ripped a 21.71 relay split at Junior Nationals on the 4x50 free relay this past December. Charlie Spittle is the only returning diver at SM who participated at CIF. Charlie placed 9th at CIF D-1 finals and wants to advance to State this year. Makenna Wilson raced to a blistering 2:08.00 IM last year smashing her PR. Makenna has range to swim all disciplines in all distances.

The Super Sophomore class lived up to its billing last year and aims even higher in 2023. **Gracyn Aquino** emerged as one of the top freestyle sprinters in America last year. A double All-American

in the 50 and 100 free, Gracyn made two finals at CIF State. Nicole Christensen is a force in the IM and breaststroke events. Possessing State qualifying speed, Nicole is set to enjoy a stellar season in 2023. Cameron Craycraft just missed qualifying for CIF in her first year of diving in 2022. Much improved, Cameron can qualify for and score in CIF this season. Sammy Cummins broke the magic 5:00 barrier in the 500 freestyle to garner a lane at CIF finals. Sammy has speed in the IM and fly too and can add All-American accolades this year. Jenna Haigh has the diving skills to qualify for CIF and State this season. A diving star in the making. In a competitive field, Giselle Hollis stepped up and earned a CIF swim in the 200 freestyle. Her 1:51 in the 200 free at CIF Finals earned her a lane at the State championships. Morgan Hoppe has increased her repertoire to include backstroke and breaststroke. Her times in these events and the freestyle sprints earns Morgan a varsity slot. Audrey Lee paralleled Giselle in qualifying for CIF in the 200 free and advancing all the way to the State championships. A talented freestyler who could race the 50 equally as well as the 200, Audrey is set to have a stellar year. Victoria Mori may have grabbed the reigns of the fastest breaststroker on the team with her 1:04.9 last month. Victoria swam two races at CIF last year and just missed making the State standards—much improved since last season. Teagan O'Dell began making her case as the best swimmer in Santa Margarita history last year. Her freshman campaign saw her set two school records in the IM and back, and the now famous: 47.7 leg on the equally famous national record in the 400 free relay. Caroline Powell has butterfly speed that rivals the top flyers in California. Caroline is also a sub 1:55 200 freestyler and will race for a spot at CIF this season. Chloe Stinson earned All-American and a spot at State finals in the 100 butterfly in 2022. Chloe has had a major breakthrough in her sprints hitting a PR in the 50 free with a :23.7 and rolling a :22.7 on a relay at Junior Nationals.

Freshman **Riley Covas** joins the Eagle dive team in her first year in the sport. Riley brings natural athleticism to the sport and will look to place at league finals. **Kali Rankin Zelada** brings club experience from the Swim Team and a 5:09 500 free PR. Her 500 time already ranks as a time that made CIF top 16 last year. **Kenna Stinson** is improving each time she swims and now is a sub-:59 100 backstroke swimmer and a 1:54 200 freestyler. Kenna eyes a CIF spot in the backstroke and score points at CIF. **Sophia Zhu** is improving rapidly and now stands at a 1:06 in the breaststroke. An accomplished flyer and IMer as well, Sophia has a bright future.



## **GRACYN AQUINO**

## SOPHOMORE

Best Events

50 Free 100 Free 100 Back :23.09 :50.50 :55.50

Profile:

Varsity Experience:

Second Year on Varsity

Swimming Honors:

2022 NISCA All-American 50 & 100 free 2022 CIF State Qualifier 50 & 100 free

Coach Blancs Say:

"In her freshman campaign, Gracyn shocked the swimming world with State swims in the 50 and 100 free and a state title--200 FR. 2X All-American."



#### **NICOLE CHRISTENSEN**

#### SOPHOMORE

Best Events

 100 Breast
 200 IM
 200 Free

 1:04.85
 2:05.54
 1:52.70

Profile:

Varsity Experience:

Second Year on Varsity

Swimming Honors:

2022 CIF Qualifying Times IM & breast

**Futures Qualifier** 

Coach Blancs Say:

"Rising sophomore Nicole is poised for a break-out season after a summer of break-through long course races. She is so determined to make CIF and State."



#### **RILEY COVAS**

#### **FRESHMAN**

Best Events

Diving
First Year Diving with SMCHS

Profile:

Varsity Experience:

First Year on Varsity

Diving Honors:

Dives for the Mission Viejo Nadadores 6th place finish at her first dive meet

Coach Blancs Say:

"Riley joins the Eagle dive team as a first-year diver. Already showing

strong potential, Riley placed 6th at the Glenn McCormick Diving Invitational."





#### **CAMERON CRAYCRAFT**

#### **SOPHOMORE**

**Best Events** 

Diving

Profile:

Varsity Experience:

**Diving Honors:** 

Coach Blancs Say:

League: 295.05--7th

Second Year on Varsity

Dives for the Mission Viejo Nadadores

2022 CIF Consideration Score

"Cameron had a successful first year in

diving in 2022, just missing a CIF score.

This year, Cameron is much improved and is focused on elevating her dive list."



## **SAMANTHA CUMMINS**

#### **SOPHOMORE**

**Best Events** 

500 Free 200 IM 100 Fly 4:59.56 2:06.54 :56.41

Profile:

Varsity Experience:

**Swimming Honors:** 

Coach Blancs Say:

Second Year on Varsity

2022 CIF Division 1--500 Freestyle

#18 All-Time in SM History--500 free

"We witnessed an incredible high school season for Sammy in 2022 with CIF in the 500. A versatile distance swimmer

with power in the fly & IM. State in '23."



#### **ELLIE DAVIS**

#### **SENIOR**

**Best Events** 

500 Free 200 Free 100 Breast 5:16.32 1:57.69 1:08.91

Profile:

Varsity Experience: **Swimming Honors:**  Fourth Year on Varsity

2023 Voted Team Captain

Coach Blancs Say:

2022 CIF Consideration 100 Fly "Senior captain Ellie Davis has seen a major time drop in her mid-distance free swims. With CIF potential in the 500, 200, and fly, Ellie has verballed to LMU."



#### JENNA HAIGH

#### **SOPHOMORE**

League: 208.80--9th

**Best Events** 

Diving

Profile:

Second Year on Varsity

Diving Honors:

Varsity Experience:

Dives for the Mission Viejo Nadadores

Nationals qualifier

Coach Blancs Say:

"Jenna is one of the most talented divers in SM history and we look forward to seeing her have a healthy season. No limits for her diving future at CIF & State."



#### **LEAH HEALY**

## **SENIOR**

Best Events

100 Back 100 fly 200 IM :59.21 :59.37 2:10.59

Profile:

Varsity Experience:

First Year on Varsity

**Swimming Honors:** 

2022 JV School/League Record--Back

Sectionals qualifier

Coach Blancs Say:

"Senior Leah Healy gets the nod to move up to varsity. Her dedication and swim times in the back, IM, and fly earns her the roster spot. So proud of her career."



#### **GISELLE HOLLIS**

#### **SOPHOMORE**

**Best Events** 

100 Free 200 Free 500 Free :52.50 1:51.47 5:04.34

Profile:

Varsity Experience:

Second Year on Varsity

Swimming Honors:

2022 CIF State Qualifier--200 Free 2022 CIF Division 1 Finalist--200 Free

Coach Blancs Say:

"A sophomore that possesses the rare experience of already swimming at CIF State, Giselle used her 200 free speed

to get to State and threatens in the 500."





#### **MORGAN HOPPE**

#### **SOPHOMORE**

**Best Events** 50 Free 100 Free 100 Back

Profile:

Varsity Experience:

Swimming Honors:

Coach Blancs Say:

:59.55 :24.46 :53.11

First Year on Varsity

2022 JV League Records 50 & 100 free 2022 JV School Records 50 & 100 free

"Morgan enjoyed a swift debut with the Eagles in 2022 winning 2 races at JV league finals. A developing breast and

back swimmer too--big hopes for '23!"



## **KAITLYN KREB**

#### JUNIOR

**Best Events** 

50 Free 100 Free 100 Fly :24.33 1:00.17 :53.19

Profile:

Varsity Experience:

**Swimming Honors:** 

Coach Blancs Say:

First Year on Varsity

2022 JV League Records--200/400 FR

2022 CIF Consideration--50 & 100 free

"Few work harder and possess the work ethic of Kaitlyn. She's earned her chance to move up to varsity with her rapid 50 and 100 freestyle times, and fly too."



#### **ASIA KOZAN**

#### **SENIOR**

**Best Events** 

200 Free 200 IM 100 Free 1:45.80 1:57.60 :48.58

Profile:

Varsity Experience:

**Swimming Honors:** 

Coach Blancs Say:

Third Year on Varsity

2022 NISCA All-American 200 IM/500

2021 CIF Champion--200 Individual Medley

"Arguably the most improved high school swimmer in America, Asia now ranks as

history. She's signed with UC San Diego."

one of the fastest swimmers in SM



#### **ZOE LE JUNIOR**

**Best Events** 100 Back 200 IM 500 Free :59.99 2:15.71 5:23.87

Profile:

Varsity Experience: First Year on Varsity

2022 Trinity JV Champion--500 Free **Swimming Honors:** 

Sectionals Qualifier

"Zoe makes the big jump from JV to Coach Blancs Say:

varsity after a stellar JV career. Her

backstroke times are CIF worthy and

she enters elite sub-1:00 back status."



#### **AUDREY LEE**

## **SOPHOMORE**

100 Free **Best Events** 200 Free 50 Free :23.61 :51.11 1:50.45

Profile:

Varsity Experience: Second Year on Varsity

2022 CIF State Qualifier--200 Free **Swimming Honors:** 

2022 NISCA All-American consid--200

"Audrey advanced to both CIF finals and Coach Blancs Say:

to the CIF State championship in her 1st year with SM. An elite all-around swimmer, Audrey can swim all HS events."



#### LENA LI

#### **SENIOR**

**Best Events** 100 Fly 100 Free 200 IM

:55.96 :51.54 2:06.47

Profile:

Varsity Experience: Fourth Year on Varsity

2022 CIF Consideration--IM and Fly **Swimming Honors:** 

2021 CIF Qualifier--100 Fly

"One of the most improved swimmers Coach Blancs Say:

> on the team, Lena is a dominant free and fly sprinter looking to return to CIF.

Lena has verballed to UC Santa Barbara."





## ARIEL LIN JUNIOR

 Best Events
 50 Free
 100 Free
 200 Free

 :23.36
 :51.06
 1:51.89

Profile:

Varsity Experience: Third Year on Varsity

Swimming Honors: 2022 State Champion--200 Free Relay 2022 CIF Champion--200 Free Relay

Coach Blancs Say: "Ariel raced to a CIF state and CIF D-1

title as a member of the 200 free relay in '22. Making her first Junior Nationals in the 50, Ariel is much faster in 2023."



#### **MAGGIE MCGUIRE**

Best Events 100 Back 200 Free 500 Free

:54.56 1:49.62 4:53.32

**SENIOR** 

Profile:

Varsity Experience: Fourth Year on Varsity

Swimming Honors: 2022 CIF State Qualifier--Back & 500

2021 CIF Champion--100 Backstroke

Coach Blancs Say: "A 2-time team captain, Maggie has

been a leader for Team Eagle for four years. A double CIF state qualifier in

22, Maggie will be an Auburn Tiger."

**SOPHOMORE** 

:56.39

2:04.92



#### **VICTORIA MORI**

Best Events 100 Breast 200 IM 100 Fly

1:04.92

Second Year on Varsity

Profile:

Varsity Experience:

Swimming Honors: 2022 CIF Qualifier--100 Breaststroke

#20 All-Time at SMCHS in 100 Breast

Coach Blancs Say: "Victoria battled through a quick field

"Victoria battled through a quick field of competitors to get a CIF swim in the 100 breast. Vastly faster this year, she can make state in multiple events."

17



#### TEAGAN O'DELL

#### **SOPHOMORE**

**Best Events** 

200 IM 100 Back 200 Free 1:55.15 :51.86 1:43.94

Profile:

Varsity Experience: **Swimming Honors:** 

2022 Swimming World #2 HS Swimmer

Second Year on Varsity

Coach Blancs Say:

2022 Orange County Swimmer of the Year "Teagan was phenomenal as a freshman in '22 breaking 4 schools records, with individual records in the IM and back. She had the #1 IM time in the U.S. in '22."



## ABBY O'SULLIVAN

#### **SENIOR**

**Best Events** 

500 Free 200 Free 200 IM 4:48.67 1:50.17 2:02.58

Profile:

Varsity Experience:

Fourth Year on Varsity

**Swimming Honors:** 

2022 CIF D1 Champion--500 Freestyle 2022 State Runner Up--500 Freestyle

Coach Blancs Say:

"Committed to the University of Notre Dame, Abby won her first individual CIF

title in the 500 free. One of the best distance swimmers ever at SMCHS."



## **CAROLINE POWELL**

#### **SOPHOMORE**

**Best Events** 

100 Fly 200 Free 100 Free :56.27 1:53.49 :52.72

Profile:

Varsity Experience:

Second Year on Varsity

**Swimming Honors:** 

2022 CIF Consideration Time--100 Fly 2022 League finalist 200 and 100 Fly

Coach Blancs Say:

"Caroline raced to her best times in the 100 butterfly and 200 freestyle in 2022.

Just a sophomore year, Caroline already

shows the dedication to make CIF in '23"





#### KALI RANKIN ZELADA

# FRESHMAN

**Best Events** 

 500 Free
 200 Free
 200 IM

 5:09.85
 1:59.83
 2:14.34

Profile:

Varsity Experience: Swimming Honors: First Year on Varsity
Swims for The Swim Team

Sectionals qualifier

Coach Blancs Say:

"An exciting freshman brings a strong distance base to the team. Kali has CIF potential in the 500 free and is working hard to break the magic 5:00 barrier."



## TEIA SALVINO

#### JUNIOR

**Best Events** 

50 Free 100 Free 100 Back :22.06 :49.34 :53.36

Profile:

Varsity Experience:

Swimming Honors:

Coach Blancs Say:

Third Year on Varsity

2022 State Champion--50 and 100 Free

2022 National Record--400 Free Relay

"No sprinter in America is swimming faster than Teia right now. A double CIF state champ in the 50 and 100, she

raced to a 21.7 50 free relay split."



#### **CHARLIE SPITTLE**

#### **JUNIOR**

**Best Events** 

Diving

League 402.85--3rd CIF 422.70--9th

Profile:

Varsity Experience:

Third Year on Varsity 2022 All-CIF Diving

Diving Honors:

Dives for the Mission Viejo Nadadores

Coach Blancs Say:

"Charlie is the only returning SM diver to have qualified for CIF. She scored in the finals in 2022 and will be looked for leadership with the younger divers."



## **CHLOE STINSON**

## SOPHOMORE

**Best Events** 

 100 Fly
 50 Free
 100 Free

 :55.18
 :23.63
 :51.77

Profile:

Varsity Experience: Swimming Honors:

2022 State Qualifier--100 Butterfly

Second Year on Varsity

2022 NISCA All-American--100 Butterfly

Coach Blancs Say:

"Chloe had an outstanding freshman year with an All-American time in the fly. Her freestyle sprints are faster and she has already done a 22.7 relay 50."



#### KENNA STINSON

## FRESHMAN

Best Events

100 Back 200 Free 200 IM :58.58 1:54.25 2:10.59

Profile:

Varsity Experience:

First Year on Varsity

Swimming Honors:

Swims for the Mission Viejo Nadadores

Coach Blancs Say:

Futures qualifier

"Kenna brings tremendous speed in the back and IM events and can race the mid-distance freestyles too. Big goals for Kenna in '23 with CIF on the horizon."



## **MATILDE TURRINI**

#### **JUNIOR**

**Best Events** 

 500 Free
 200 Free
 100 Back

 4:54.56
 1:50.01
 :57.63

Profile:

Varsity Experience:

Third Year on Varsity

Swimming Honors:

2022 CIF Qualifier--100 Backstroke #17 All-Time SM History--100 Back

Coach Blancs Say:

"Matti enjoyed her first taste of CIF in her return year from Italy. She qualified for CIF in the 100 back after a year away from SM. Matti will swim at Chicago"





#### **MAKENNA WILSON**

## **JUNIOR**

**Best Events** 

200 IM 200 Free 100 Fly 2:08.00 1:57.01 :59.73

Profile:

Varsity Experience: **Swimming Honors:**  Second Year on Varsity

2022 CIF Consideration Time--200 IM

Coach Blancs Say:

#26 All-Time SM History--200 IM "Makenna had a break-out season last year with her best times in the IM, fly, and freestyle. Her 2:08.00 IM was CIF consideration and a top time at SMCHS."



## LINDA YU

#### **SENIOR**

**Best Events** 

50 Free 100 Free 100 Fly :23.52 :50.52 :55.61

Profile:

Varsity Experience:

Third Year on Varsity

**Swimming Honors:** 

2022 NISCA All-American--100 Free

2022 State Qualifier--100 Free

Coach Blancs Say:

"Linda closed her junior year with a fast 100 free that qualified for State. A CIF D-1 championship finalist in the 100 free, colleges are highly interested."



#### **SOPHIA ZHU**

## **FRESHMAN**

**Best Events** 

100 Breast 100 fly 200 IM 2:10.52 1:06.38 :58.82

Profile:

Varsity Experience:

First Year on Varsity

**Swimming Honors:** 

Swims for Evolution Racing Club Sectionals qualifier

Coach Blancs Say:

"A freshman on the rise is Sophia Zhu. Sophia has improved her breaststroke

and IM times considerably over the past year. Will aim for CIF and State in '23."



#### **JACOB CADAVAL**

#### **SENIOR**

**Best Events** 

100 breast 200 Free 500 Free :57.63 1:45.37 4:44.89

Profile:

Varsity Experience:

Second Year on Varsity 2022 CIF Qualifier--500 and 100 Breast Swimming Honors:

2021 CIF Finalist 100 Breaststroke

Coach Blancs Say:

"After gettting a taste of swimming at CIF last year, Jacob is looking to make CIF and State finals. His breaststroke and distance free are his best events."



#### **ALLEN CAI**

#### **SENIOR**

**Best Events** 

200 Free 100 Free 50 Free :45.45 1:39.34 :20.95

Profile:

Varsity Experience: Fourth Year on Varsity

2022 State Qualifier--200 and 100 Free **Swimming Honors:** 

2022 School Record--400 Free Relay

Coach Blancs Say:

"A two-time team captain, Allen has had a four year varsity career to include 2 league and 2 CIF titles with one year to go. Air Force or Dartmouth for Allen."



#### **HUNTER CEHELNIK**

#### JUNIOR

**Best Events** 

100 Free 200 Free 50 Free :44.79 1:38.86 :20.76

Profile:

Varsity Experience: Second Year on Varsity

2022 NISCA All-American 100 Freestyle **Swimming Honors:** 

2022 School Records--MR, 200 & 400 FR Coach Blancs Say:

"Colleges across the nation are pursuing Hunter after an incredible first year at

SM. Hunter was named All-American in the 100 and set 3 relay school records."





#### **CARSON EICH**

FRESHMAN

 Best Events
 200 Free
 100 Free
 50 Free

 1:45.28
 :48.63
 :22.35

Profile:

Varsity Experience: First Year on Varsity

Swimming Honors: Swims for the Irvine Novas

Sectionals Qualifer

Coach Blancs Say: "One of the best young freestyle

sprinters in CA, Carson is primed for a strong Eagle debut. With range up to the 500, look for CIF times in 2023."



## **JADEN FICKLEN**

**SENIOR** 

Best Events 200 Free 100 Free 50 Free

1:38.57 :45.67 :21.36

Profile:

Varsity Experience: Second Year on Varsity

Swimming Honors: 2022 NISCA All-American 200 Freestyle

2022 School Record--400 Free Relay

Coach Blancs Say: "Jaden debut with SM swim was a domi-

nant performance earning All-American in the 200 and a 2nd place finish at CIF State. Signed to swim at Michigan."



#### DANIEL FU

**SOPHOMORE** 

Best Events 100 Fly 100 Back 100 Free :51.41 :54.33 :48.28

Profile:

Varsity Experience: Second Year on Varsity


Swimming Honors: 2022 CIF Consideration--100 Butterfly

#22 All-Time SM History--100 Butterfly

Coach Blancs Say:

"Daniel made the most of his opportunity to be on varsity last year. He improved

so much that he took a varsity spot and earned a CIF consideration time in fly."



#### **DEAN FUJIMOTO**

#### **JUNIOR**

**Best Events** 

 100 Back
 50 Free
 200 Free

 :53.46
 :22.39
 1:46.78

Profile:

Varsity Experience: Second Year on Varsity

Swimming Honors: 2022 Varsity Scholar Athlete award

2022 JV School Record 50 Backstroke

Coach Blancs Say: "Dean has grown leaps and bounds in

his first 2 seasons with SM and is set to have a breakout year in '23. Dean is

a top back swimmer with CIF aspirations."



## **RAMON JIANG**

#### **JUNIOR**

Best Events

50 Free 100 Free 100 Back :20.75 :45.40 :48.82

Profile:

Varsity Experience:

Swimming Honors: 2022 NISCA All-American--100 Back

Third Year on Varsity

First Year on Varsity

2022 School Record--100 Back, MR, 2FR

Coach Blancs Say:

"The best backstroke swimmer in SM history, Ramon swam 2 events at CIF State and set the new back standard.
One of the top college recruits in '23."



#### **SONIT JOSHI**

## FRESHMAN

**Best Events** 

100 Breast 100 Fly 200 IM :59.52 :56.53 2:00.16

Profile:

Varsity Experience:

Swims for the Irvine Novas

Sectionals Qualifier

Coach Blancs Say:

"One of the most exciting prospects for the SM varsity this year is Sonit.
Sonit has worked hard to break the magic 1:00 barrier in the 100 breast."





## TONY JU SENIOR

Best Events 100 Free 500 Free 200 Free :45.29 4:29.99 1:39.37

Profile:

Varsity Experience: Fourth Year on Varsity

Swimming Honors: 2022 NISCA All-American--200 Free

2022 School Record--200 & 400 FR

Coach Blancs Say: "Tony commands the freestyle events

and is ranked in the top 10 in SM history in multiple events. Tony aims to finish strong at State after qualifying in 2022."

**FRESHMAN** 



#### CHASE KIM

Best Events 50 Free 100 Free 100 Breast :23.11 :50.76 1:01.24

Profile:

Varsity Experience: First Year on Varsity

Swimming Honors: Swims for the Irvine Novas

Sectionals Qualifier

Coach Blancs Say: "Chase has an unlimited future in

the free sprints and breaststroke.

One of the top 9th graders in the

state, Chase will impress SM in '23."



#### **MATTHEW KIM**

#### **SOPHOMORE**

Best Events

 200 IM
 200 Free
 500 Free

 1:55.70
 1:44.33
 4:44.30

Profile:

Varsity Experience: Second Year on Varsity

Swimming Honors: 2022 CIF Qualifier--500 Freestyle

#33 All-Time SM History--500 Freestyle

Coach Blancs Say: "Matthew had an exciting SM debut in

2022 qualifying for CIF in the 500 free

as a first year freshman. He looks to take even bigger strides this year in '23."



#### **ADAM LEE**

#### **SOPHOMORE**

**Best Events** 500 Free 200 Free 100 Back 4:37.93 1:40.74 :51.19

Profile:

Varsity Experience: First Year on Varsity

Swims for the Irvine Novas Swimming Honors:

2022 CIF Qualifier--200 & 500 Free

"SM is blessed to see Adam transfer in Coach Blancs Say: from University HS to join forces with

> SM swim. A distance freestyle ace, Adam is a terrific addition to the Eagles."



## NICHOLAS LEE

#### **SOPHOMORE**

**Best Events** 100 Back 200 Free 100 Free :52.10 1:41.50 :46.99

First Year on Varsity

Second Year on Varsity

Profile:

Varsity Experience:

Swims for the Mission Viejo Nadadores **Swimming Honors:** 

2022 CIF Qualifier--100 Backstroke

"Transferring in from St. Francis HS, Coach Blancs Say:

SM is proud to see Nicholas join the

Eagles. A fast-improving freestyler and backstroker, high hopes for 2023."



#### **COLE MATSUOKA**

#### JUNIOR

**Best Events** 

500 Free 200 Free 100 Free 4:55.97 1:49.24 :49.96


Profile:

Varsity Experience:

2022 JV League Champ 500 Free **Swimming Honors:** 

Coach Blancs Say:

Ranks Top 75 in SM history--500 "Getting the call up from the JV, Cole earned a varsity letter last year and will be full-time varsity in '23. Cole is a star distance swimmer for SM."





#### **KELLER MORGAN**

 Best Events
 200 IM
 100 Breast
 100 Fly

 1:47.21
 :55.66
 :48.94

Profile:

Varsity Experience: Fourth Year on Varsity

Swimming Honors: 2022 NISCA All-American--IM & Breast

2022 CIF D-1 Champion--200 IM

Coach Blancs Say: "A USC Trojan sign-ee, Keller won the

2022 CIF title in the 200 IM. A multievent All-American, Keller will go down as one of the best ever SM swimmers."

**SENIOR** 

1:38.31

:48.04

**SENIOR** 



#### **HUMBERTO NAJERA**

Best Events 200 IM 200 Free 100 Back

1:46.62

Profile:

Varsity Experience: Fourth Year on Varsity

Swimming Honors: 2022 NISCA All-American--200 IM

2021 CIF D-1 Champion--200 IM

Coach Blancs Say: "Humberto will graduate SM as one of

the most versatile high school swimmers in the nation. He has signed with Cal and holds the school record in the IM."

#### **VALENTINO NIETO**

## SOPHOMORE

**Best Events** 

Diving
CIF 269.55--1st State 513.20--7th

Profile:

Varsity Experience: First Year on Varsity

Diving Honors: 2022 CIF San Diego Section Champion

2022 State Finalist

Coach Blancs Say:

"SM welcomes one of the top divers in the state with Valentino transferring in. Valentino won the San Diego CIF dive title and placed 7th at State finals."



## **DARREN NGUYEN**

## FRESHMAN

Best Events

200 IM 100 Back 100 Fly :52.61 :51.27 1:59.66

Profile:

Varsity Experience: **Swimming Honors:**  First Year on Varsity 2022 State Qualifier--200 and 100 Free

Coach Blancs Say:

2022 School Record--400 Free Relay "A freshman with massive potential, Darren has the speed in fly, back, and IM immediately and improving free sprint speed. Future All-American."



#### **JACK NUGENT**

#### **SENIOR**

**Best Events** 

200 Free 100 Back 100 Free :50.30 1:40.92 :47.11

Profile:

Varsity Experience:

Fourth Year on Varsity 2022 CIF Qualifier--200 Free & Back **Swimming Honors:** 

2022 State Qualifier--100 Backstroke

Coach Blancs Say:

"One of our senior captains, Jack has signed with UC Santa Barbara and ranks as one of the top SM backstrokers in history. Jack qualified for State in '22."



#### DANIEL VERDOLAGA

#### JUNIOR

**Best Events** 

100 Fly 200 IM 100 Back :47.75 1:48.30 :49.55

Profile:


Varsity Experience: Third Year on Varsity

2022 NISCA All-American--IM & Fly **Swimming Honors:** 

2022 School Record--200 Medley Relay

Coach Blancs Say:

"A two-time All-American and powerful flyer and IMer, Daniel is getting faster in every event including free. He is verbally committed to Army swim."



**FRESHMAN** 



#### **NOLAN WEIJLAND**

500 Free 100 Breast 200 IM 4:47.71 1:01.29 2:02.06

Profile:

**Best Events** 

Varsity Experience: First Year on Varsity

Swims for the Mission Viejo Nadadores

**Futures Qualifier** 

Coach Blancs Say: "Nolan is getting faster each time

he swims and has become a distance prospect. A CIF swim is just a few

seconds away for this freshman."



## **NATHAN WU**

JUNIOR

Best Events 100 Breast 200 IM 500 Free :55.32 1:50.17 4:38.66

Profile:

Varsity Experience: Third Year on Varsity

Swimming Honors: 2022 CIF Qualifier--200 IM & Breast

Junior Nationals Qualifier

Coach Blancs Say: "Nathan is much improved this past HS

off season as is ready for a spectacular 2023 season. Nathan's IM and breast times rank him among the U.S. elite."

#### **JACKY XING**

**SENIOR** 

Best Events 100 Breast 200 IM 100 Fly :55.81 1:53.30 :50.53

Profile:

Varsity Experience: Fourth Year on Varsity

Swimming Honors: 2022 State Qualifier--100 Breaststroke

2022 CIF Qualifier--100 Breaststroke

Coach Blancs Say: "Jacky is the #2 breaststroke swimmer

in school history and advanced to the State finals last year. He wants to end

his SM career on a championship note."



## JERRY YAN JUNIOR

Best Events 100 Fly 100 Back 100 Free :48.92 :50.27 :46.03

Profile:

Varsity Experience: Third Year on Varsity


Swimming Honors: 2022 State Qualifier--100 Fly & Back

2022 NISCA All-American--100 Butterfly

Coach Blancs Say: "Jerry earned his first All-American time

in the 100 fly and advanced to State in the fly and back. One of the best flyers

in America, Jerry is big time sprinter too."



## RYLEY YOO JUNIOR

Best Events 100 Fly 100 Breast 200 IM :51.48 :59.53 1:56.00

Profile:

Varsity Experience: Second Year on Varsity

Swimming Honors: 2022 CIF Qualifier--100 Butterfly

#17 All-Time SM History--100 Butterfly

Coach Blancs Say: "Rylee enjoyed a successful first year

with SM swimming after transferring in in 2022. Rylee qualified for CIF in the

100 fly and now is aiming for CIF state."



## ZACHARY ZHANG FRESHMAN

 Best Events
 100 Breast
 200 IM
 100 Free

 :58.38
 2:00.58
 :51.40

Profile:

Varsity Experience: First Year on Varsity

Swims for the Irvine Novas

**Futures Qualifier** 

Coach Blancs Say: "Zach is taking the swimming world

by storm with massive time drops in

the breast and IM. A spectacular

future awaits Zach with SM swim."



# **Varsity School Records**



	Girls Varsity		
200 Medley Relay	Macky Hodges, Teagan O'Dell, Justina Kozan, Lindsay Ervin	1:39.04@	2022
200 Freestyle	Katie McLaughlin	1:43.01@	2015
200 Individual Medley	Teagan O'Dell	1:55.15	2022
50 Freestyle	Anicka Delgado	:22.54	2019
100 Butterfly	Katie McLaughlin	:51.53*	2015
100 Freestyle	Katie McLaughlin	:48.69	2015
500 Freestyle	Mackenzie Degn	4:46.62	2019
200 Freestyle Relay	Anicka Delgado, Marriott Hoffmann, Mackenzie Degn, Samantha Shelton	1:31.47@	2018
100 Backstroke	Teagan O'Dell	:52.27	2022
100 Breaststroke	Isabelle Odgers	1:01.82	2018
400 Freestyle Relay	Macky Hodges, Teia Salvino, Teagan O'Dell, Justina Kozan	3:14.80*	2022
Diving	Alexandra Barnes	576.55	2019
	Boys Varsity		
200 Medley Relay	Ramon Jiang, Keller Morgan, Daniel Verdolaga, Hunter Cehelnik	1:30.08@	2022
200 Freestyle	Grant Shoults	1:33.26*	2016
200 Individual Medley	Humberto Najera	1:47.26	2021
50 Freestyle	Phillipe Demers	:20.54	1997
100 Butterfly	Grant Shoults	:48.11	2016
100 Freestyle	Grant Shoults	:44.80	2016
500 Freestyle	Grant Shoults	4:12.87*	2016
200 Freestyle Relay	Jerry Yan, Hunter Cehelnik, Tony Ju, Ramon Jiang	1:23.22	2022
100 Backstroke	Ramon Jiang	:49.13	2022
100 Breaststroke	Keller Morgan	:55.66	2022
400 Freestyle Relay	Hunter Cehelnik, Allen Cai, Jaden Ficklen, Tony Ju	3:01.96@	2022
Diving	Nicholas Leavell	599.55	2019

<sup>\*</sup> National High School Record

<sup>@</sup> Orange County Record























#### **Olympic Trials**

Phillipe Demers-1996, 2000

Frank Uxa-2000

Matt Martin-2000

Meagan Brown-2008

Conor Murphy-2012

Katie McLaughlin-2012, 2016, 2021

Mackenzie Degn-2016

Isabelle Odgers-2016, 2021

Kahley Rowell-2016

Grant Shoults-2016, 2021

Samantha Shelton-2016

Chris Taber-2016

Noah Brune-2021

Ella Ristic-2021

Justine Kozan-2021

Macky Hodges-2021

Anicka Delgado-2021

#### **Class of 1991**

Kevin Henricks-Auburn (swim)

#### Class of 1994

Paul Ferguson–Air Force (polo) Brendan Herlihy–Denison (swim)

#### **Class of 1995**

Lisa Henningsen–Saddleback (swim) Brooke Martin–USC (swim) Cassandra Sanders–USC (polo)

#### Class of 1996

Stephen Ferguson–Long Beach St. (polo) John Peterson–LMU (swim) Caroline Staub–Cal (polo)

#### **Class of 1997**

Phillipe Demers–USC (swim)
Julie Egus–Cal Baptist (polo)
Katie Ferguson–Cal Baptist (polo)
Siobhan Herlify–Peperdine (swim)
Matt Martin–Purdue (swim)
Marianne Scheil–Saddleback (swim)
Matt Shipstead–Air Force (swim)
Trevor Walsh–Princeton (polo)

#### Class of 1998

Chris Ansevin–George Washington (polo)
Andrew Jensen–LMU (polo)
Justin Kroeze–USC (polo)
Ryan Peterson–UC Santa Cruz (swim)
Tyler Wilson–Dartmouth (polo)
Frank Uxa–Cal (swim)



Jeni Griffin '17

#### Class of 1999

Laurie Egus-Saddleback (swim)
James Major-Saddleback (swim)
Kristen Marquis-Texas (dive)
Dominique Rash-Brown (polo)
Lauren Roberts-LMU (swim)



Katie McLaughlin '15

#### Class of 2000

Kristin Buhagiar–UCI (swim)
Alex DeRubira–Bowdoin (swim)
Jamie Kroeze–LMU (polo)
Erin McKeon–USC (dive)
Becca Peterson–LMU (polo)
Rachelle Routsong–BYU (dive)
Alicia Sayles–Saddleback (swim)
Pia Tomescu–Mary Washington (swim)

#### Class of 2001

Katy Kunkel–UCSB (polo)
Clare Peyrebrune–Michigan (polo)
Edmund Herlihy–Pacific (swim)
Jonathan Russell–Pacific (swim)
Harris Radie–UCSB (swim)
Lindsay Vaughn–Pacific (polo)



## **Eagles Swimming & Diving Alumni**





















#### Class of 2002

Brooke Chamberlain—Cal Poly SLO (swim)
Michele Gonzalez—UCSB (swim)
Kristina Kunkel—UCLA (polo)
Shannon McKeon—UCI (dive)
Darcy Mulhaupt—UCSB (polo)
Shannon Packard—Northern Arizona (swim)
Joaquin Pelaez—Rochester Instit. (swim)
Mike Cavander—Colorado (swim)
Nick Nolan—UCLA (polo)
Matt Sabatasso—Cal Poly SLO (swim)

#### Class of 2003

Erika Figge–USC (polo)
Sarah Hamilton–LMU (polo)
Jaime Hosner–North Texas (swim)
Aimee Stachowski–UCSB (polo)
Stephanie Scott–UCSB (swim)
Kacy Kunkel–UCLA (polo)
Erica Welch–Chapman (polo)
Cutberto Hemandez–LMU (polo)
Bryan Kelley–Redlands (swim)
Tommy Markel–Pacific (polo)

#### Class of 2004

Brittany Hosner–North Texas (swim)
Anne Markel–LMU (polo)
Alisa Rodriguez–Saddleback (polo)
Morgan Tharpe–Saddleback (polo)
Taylor Smith–Chapman (polo)
Christina Maher–Sonoma St. (polo)
Ryan Archdeacon–Johns Hopkins (swim)
Bryce Cullinane–Stoneybrooke (swim)
Toshi Kido–Middlebury (swim)



Tommy Jankovich '09, Garrison Nauman '10, Mike Tran '09, Mark Reese '09

#### Class of 2005

Mary Cousineau–USC (polo) Kristin Palase–LMU (polo) David Husen–UCSB (polo) Julien Lomant–LMU (polo)

#### Class of 2006

Darby Anderson–Cal (polo)
Trudy Chancellor–UCI (polo)
Caitlin Atkinson–San Diego St. (dive)
Devonie Migues–Pacific (swim)
Katie Whitchard–Naval Academy (swim)
Eric Babbitt–Wooster (swim)
Brett Chamberlain–UCSB (swim)
Hannah Feldman–Saddleback (polo)



Erika Figge '03

#### Class of 2007

Alliso Beck-Maryland (polo)
Mark Connor-Fordham (polo)
Stephanie Lavayen-USC (polo)
Eric Macey-Cal Maritime (polo)
Amanda Nauman-Stevens Instit. (swim)
Ashley Novack-San Diego St. (polo)
Stephanie Peckham-Cal (polo)
Jessica Stevenson-Marist (polo)
Rickey Wilson-SMU (swim)

#### Class of 2008

Kacey Anderson–Cal (polo)
Meagan Brown–UC Santa Barbara (swim)
Lorenzo Cadiz–Saddleback (swim)
Breanna Gordon–Denison (swim)
Stephen Hansen–Saddleback (swim)
Sara Joseph–Indiana (polo)
Mike Lockett–Custa (polo)
Ryan Morasse–Saddleback (swim)
Tyler Simmons–Concordia (polo)



Kimmy Woolfenden & Caitlin Caruso '19

#### Class of 2009

Tommy Jankovich–SMU (swim)
Joseph Kalb–Puget Sound (swim)
Aaron Babbitt–Coe College (swim)
Ross Kirkbaumer–George Washington (polo)
Mark Reese–SMU (swim)
Michael Tran–Denison (swim)





















#### Class of 2010

Alex Delaney-Columbia (swim)
Samantha Goff-Villanova (polo)
Dani Lombardi-Chapman (swim)
Kahley Rowell-Cal (dive)
Kassandra Smith-LMU (polo)
Sarah Tennis-Villanova (polo)
Rutger Choquehuanca-LMU (polo)
Conor Murphy-Indiana (dive)
Garrison Nauman-Arizona (swim)



Allison Plamondon '17

#### Class of 2011

Mackenzie Beck–LMU (polo)
Carina Carballo–San Diego St. (polo)
Shannon Mack–Pacific (swim)
Tyler Jankovich–OCC (swim)
Chad Naughton–Concordia (swim)
Tony Vuona–UCI (polo)

#### Class of 2012

Izzy Choquehuanca–San Diego St. (dive)
Kellie Fecarotta–Duquense (swim)
Megan Gehrich–Fordham (swim)
Olivia Romo–Goldenwest (swim)
Pablo Carballo–UCI (polo)
Collin Latham–Florida Southem (swim)
Kyle Olson–Saddleback (swim)
Alex Simmons–Cal Lutheran (swim)

#### Class of 2013

Tessa deRecat–Sonoma St. (polo)
Emily Loughlin–Cal (polo)
Morgan Martinez–UCI (polo)
Jackie Villarreal–San Diego St. (polo)
Stephen Riggins–UCLA (polo)
Riley Smith–LMU (polo)



Emily Boggess '16

#### Class of 2014

Kacey Avalos-Cal (polo) Kelli Baumgardner-UCI (polo) Diana Carballo-Marist (polo) Lizzie Devitt--Duke (swim) Payton Gabris-San Diego St. (dive) Emily Gibson-Cinncinnati (swim) Roxy Markus-Saddlebach (swim) Raquel Remick-Arizona St. (swim) Megan Roby-UC Santa Cruz (swim) Jax Shoults-UCLA (swim) Haley Wan-Princeton (polo) Annie Whelan-USC (dive) James Betz-Stevens Instit. (swim) Max Cervera-Goldenwest (swim) Chandler Kaltenbach-Long Beach St. (polo) Troy Kaltenbach-Long Beach St. (polo) Sage Pfieffer-LMU (polo) Axel Reed-Chapman (swim) Chris Taber-Utah (swim) Logan Wright-Redlands (swim)



Andrea Laliena '15

#### Class of 2015

Sydney Franzen-Rice (swim)
Audrey Johnstone-Emmanuel (swim)
Andrea Laliena-Cal Baptist (swim)
Katie McLaughlin-Cal (swim)
Abigael McShane-Providence (swim)
Spencer Lupin-Peperdine (polo)
Aaron Magazine-Towson (swim)
Jerod Magazine-Providence (swim)
Sam Slobodien-USC (polo)

#### Class of 2016

Emily Boggess–UCSB (swim)
Taylor Calaiacovo–Chapman (swim)
Kristi Fecarotta–Boston College (swim)
Maureen McShane–Lafayette (swim)
Patricia Noble–Concordia (swim)
Austin Clark–LMU (polo)
Marc Morizono–Comell (swim)
Alex Piecuch–Navy (polo)
Grant Shoults–Stanford (swim)



Ella Ristic '20

### **Eagles Swimming & Diving Alumni**



















#### Class of 2017

Jack Baumgardner–UCI (polo)
Daniel Fang–Willamette (swim)
Zach Lebovic–Lewis & Clark (swim)
Kyle Monteleone–Lewis & Clark (swim)
Alexander Qu–Chicago (swim)
Kaikea Wilinski–Holy Cross (swim)
Lucia Carballo–San Diego St. (polo)
Julia Ferrara–Babson (swim)
Jeni Griffin–Tulane (swim)
Paige Gohr–Georgia Tech (dive)
Vicki Ochoa–Cal Baptist (polo)
Allison Plamondon–Seattle (swim)



Isa Odgers '18

#### Class of 2018

Aiden Asuncion-Duong-Babson (swim)
Jackson Odgers-USC (swim)
AJ Rossman-Stanford (polo)
Jacob Wright-UC Davis (polo)
Londen Christensen-UC Davis (dive)
Marriott Hoffmann-UCSB (swim)
Caroline Needell-Amherst (swim)
Isa Odgers-USC (swim)
Bela Patino-George Washington (swim)
Samantha Shelton-Harvard (swim)
Joelle Weltner-Cal Poly SLO (dive)
Jordan Werkmeister-San Diego St. (polo)



Anicka Delgao '20

#### Class of 2019

Caitlin Caruso–Seattle (swim)
Kimmy Woolfenden–Air Force (swim)
Mackenzie Degn–Cal Baptist (swim)
Miranda Renner–UC San Diego (swim)
Alexander Ness–Biola (swim)
Jack Forsythe–Redlands (swim)
Kevin Tu–Penn (swim)
Nicholas Leavell–Michigan (dive)



Grant Shoults '16

Noah Brune-Harvard (swim)

Yurian Quinones-Princeton (polo)

Jacob Marquez-UC San Diego (polo)

#### Class of 2020

Ella Ristic-Indiana (swim)
Mia Ristic-Indiana (swim)
Anicka Delgado-USC (swim)
Natalie Oien-UCSD (swim)
Josette Odgers-UCSD (swim)
Katie Nugent-UCSB (swim)
Kayla Haigh-Cal (dive)
Alexandra Bames-Wisconsin (dive)
Bailey Woinarowicz-LMU (swim)
Junie Carlos-Cal Poly SLO (swim)
Mike Maurer-Biola (swim)
Harry Needell-Trinity (swim)

#### Class of 2021

Connor Cohen–Pepperdine (polo)
Miles Fujimoto–Chapman (swim)
Alexandru Ispas–Northwestem (swim)
Jack McHenry–Saddleback (swim)

#### Class of 2022

lan Asuncion-Duong-Air Force (dive) Isabella Abrajan-Duke (swim) Lindsay Ervin-Northwestem (swim) Abby Isaly-Cal Poly SLO (swim) Justina Kozan-USC (swim) Julia Stafford-Notre Dame (swim) Carly McMurray-UCLA (polo) Zach Cwiertnia-Pepperdine (polo)





**Nicole Christensen** has All-American speed in the IM.



Junior **Teia Salvino** is a top 5 U.S.A. sprinter.



**Teagan O'Dell** was named the #2 high school swimmer in the U.S. in 2022—in her freshman year.



Giselle Hollis made State in the 200 freestyle.



Soph. **Gracyn Aquino** was a double All-American in '22.

### **Girls Varsity**





**Victoria Mori** is one of the top breaststroke swimmers in CA



Soph. Chloe Stinson is an All-American flyer.



All-CIF swimmer **Matilde Turrini** aims to repeat those swims in her senior year.



**Audrey Lee** is a State 200 freestyler from 2022.



Freshman **Kenna Stinson** has unlimited future in the back.









Hunter Cehelnik made All-American in the 100.



Senior captain Allen Cai swims the 400 free relay at CIF in 2022.



Frosh **Sonit Joshi** is making waves in IM and breast.



**Ramon Jiang** rockets off the block at CIF in 2022.

### **Boys Varsity**





**Nathan Wu** will take a swing at the 100 breast record.



All-CIF **Matthew Kim** is progressing on his freestyle.



Junior **Ryley Yoo** qualified for CIF in the 100 butterfly in 2022.



Newcomer **Adam Lee** has All-American potential.



USC-bound **Keller Morgan** dominates his races.

## **2023 CIF Standards**

Boys	Divis	Division I Division II		Divisi	on III	Division IV		
Event	Auto.	Consid.	Auto.	Consid.	Auto.	Consid.	Auto.	Consid.
200 Medley Relay	1:35.59	1:45.21	1:39.98	1:46.08	1:45.90	1:53.31	2:02.88	2:18.21
200 Freestyle	1:40.92	1:46.46	1:43.30	1:49.43	1:47.01	1:58.90	2:06.16	2:26.22
200 Individual Medley	1:53.20	2:01.64	1:57.24	2:06.01	2:03.88	2:16.17	2:21.62	2:53.54
50 Freestyle	:21.12	:22.40	:21.84	:22.82	:22.33	:23.74	:23.71	:26.74
100 Butterfly	:50.23	:53.67	:51.41	:55.89	:53.79	:59.02	1:01.40	1:15.70
100 Freestyle	:46.43	:48.71	:47.60	:50.21	:48.96	:52.44	:55.00	1:01.13
500 Freestyle	4:39.02	4:55.18	4:42.61	5:10.37	5:00.39	5:38.02	5:43.25	6:47.94
200 Freestyle Relay	1:26.14	1:34.01	1:29.88	1:34.76	1:33.36	1:39.00	1:46.92	1:56.32
100 Backstroke	:51.05	:56.31	:53.63	:57.87	:58.24	1:04.06	1:07.52	1:20.69
100 Breaststroke	:57.41	1:01.41	:59.83	1:03.62	1:02.80	1:09.39	1:11.44	1:22.19
400 Freestyle Relay	3:10.05	3:25.82	3:15.68	3:23.14	3:25.44	3:41.73	4:01.15	4:51.10
Diving (11 Dives)	DD 22.5	DD 20.5	DD 22.1	DD 19.8	DD 20.9	DD 18.8	DD 20.9	DD 18.8
Girls	Divis	ion I	Divis	ion II	Divisi	on III	Divisi	on IV
Event	Auto.	Consid.	Auto.	Consid.	Auto.	Consid.	Auto.	Consid.
<b>Event</b> 200 Medley Relay	<b>Auto.</b> 1:49.07	<b>Consid.</b> 2:00.47	<b>Auto.</b> 1:52.93	<b>Consid.</b> 2:02.38	Auto. 1:59.95	<b>Consid.</b> 2:09.14	<b>Auto.</b> 2:19.08	<b>Consid.</b> 2:34.61
200 Medley Relay	1:49.07	2:00.47	1:52.93	2:02.38	1:59.95	2:09.14	2:19.08	2:34.61
200 Medley Relay 200 Freestyle	1:49.07 1:52.16	2:00.47 1:58.69	1:52.93 1:56.87	2:02.38 2:07.29	1:59.95 2:02.25	2:09.14 2:13.47	2:19.08 2:17.79	2:34.61 2:37.67
200 Medley Relay 200 Freestyle 200 Individual Medley	1:49.07 1:52.16 2:06.45	2:00.47 1:58.69 2:15.20	1:52.93 1:56.87 2:11.32	2:02.38 2:07.29 2:22.50	1:59.95 2:02.25 2:20.66	2:09.14 2:13.47 2:31.39	2:19.08 2:17.79 2:42.60	2:34.61 2:37.67 3:03.69
200 Medley Relay 200 Freestyle 200 Individual Medley 50 Freestyle	1:49.07 1:52.16 2:06.45 :24.22	2:00.47 1:58.69 2:15.20 :25.37	1:52.93 1:56.87 2:11.32 :24.70	2:02.38 2:07.29 2:22.50 :26.18	1:59.95 2:02.25 2:20.66 :25.30	2:09.14 2:13.47 2:31.39 :27.05	2:19.08 2:17.79 2:42.60 :28.00	2:34.61 2:37.67 3:03.69 :30.69
200 Medley Relay 200 Freestyle 200 Individual Medley 50 Freestyle 100 Butterfly	1:49.07 1:52.16 2:06.45 :24.22 :56.21	2:00.47 1:58.69 2:15.20 :25.37 1:00.65	1:52.93 1:56.87 2:11.32 :24.70 :58.06	2:02.38 2:07.29 2:22.50 :26.18 1:03.88	1:59.95 2:02.25 2:20.66 :25.30 1:02.58	2:09.14 2:13.47 2:31.39 :27.05 1:08.42	2:19.08 2:17.79 2:42.60 :28.00 1:12.47	2:34.61 2:37.67 3:03.69 :30.69 1:26.81
200 Medley Relay 200 Freestyle 200 Individual Medley 50 Freestyle 100 Butterfly 100 Freestyle	1:49.07 1:52.16 2:06.45 :24.22 :56.21 :52.01	2:00.47 1:58.69 2:15.20 :25.37 1:00.65 :55.43	1:52.93 1:56.87 2:11.32 :24.70 :58.06 :53.28	2:02.38 2:07.29 2:22.50 :26.18 1:03.88 :56.96	1:59.95 2:02.25 2:20.66 :25.30 1:02.58 :56.13	2:09.14 2:13.47 2:31.39 :27.05 1:08.42 :59.51	2:19.08 2:17.79 2:42.60 :28.00 1:12.47 1:02.58	2:34.61 2:37.67 3:03.69 :30.69 1:26.81 1:09.95
200 Medley Relay 200 Freestyle 200 Individual Medley 50 Freestyle 100 Butterfly 100 Freestyle 500 Freestyle	1:49.07 1:52.16 2:06.45 :24.22 :56.21 :52.01 5:06.59	2:00.47 1:58.69 2:15.20 :25.37 1:00.65 :55.43 5:25.56	1:52.93 1:56.87 2:11.32 :24.70 :58.06 :53.28 5:15.25	2:02.38 2:07.29 2:22.50 :26.18 1:03.88 :56.96 5:47.11	1:59.95 2:02.25 2:20.66 :25.30 1:02.58 :56.13 5:29.23	2:09.14 2:13.47 2:31.39 :27.05 1:08.42 :59.51 6:07.66	2:19.08 2:17.79 2:42.60 :28.00 1:12.47 1:02.58 6:24.27	2:34.61 2:37.67 3:03.69 :30.69 1:26.81 1:09.95 7:16.77
200 Medley Relay 200 Freestyle 200 Individual Medley 50 Freestyle 100 Butterfly 100 Freestyle 500 Freestyle 200 Freestyle Relay	1:49.07 1:52.16 2:06.45 :24.22 :56.21 :52.01 5:06.59 1:38.38	2:00.47 1:58.69 2:15.20 :25.37 1:00.65 :55.43 5:25.56 1:52.50	1:52.93 1:56.87 2:11.32 :24.70 :58.06 :53.28 5:15.25 1:41.71	2:02.38 2:07.29 2:22.50 :26.18 1:03.88 :56.96 5:47.11 1:50.44	1:59.95 2:02.25 2:20.66 :25.30 1:02.58 :56.13 5:29.23 1:48.39	2:09.14 2:13.47 2:31.39 :27.05 1:08.42 :59.51 6:07.66 1:54.29	2:19.08 2:17.79 2:42.60 :28.00 1:12.47 1:02.58 6:24.27 2:00.99	2:34.61 2:37.67 3:03.69 :30.69 1:26.81 1:09.95 7:16.77 2:12.32
200 Medley Relay 200 Freestyle 200 Individual Medley 50 Freestyle 100 Butterfly 100 Freestyle 500 Freestyle 200 Freestyle Relay 100 Backstroke	1:49.07 1:52.16 2:06.45 :24.22 :56.21 :52.01 5:06.59 1:38.38 :57.98	2:00.47 1:58.69 2:15.20 :25.37 1:00.65 :55.43 5:25.56 1:52.50	1:52.93 1:56.87 2:11.32 :24.70 :58.06 :53.28 5:15.25 1:41.71 :59.83	2:02.38 2:07.29 2:22.50 :26.18 1:03.88 :56.96 5:47.11 1:50.44 1:05.61	1:59.95 2:02.25 2:20.66 :25.30 1:02.58 :56.13 5:29.23 1:48.39 1:03.86	2:09.14 2:13.47 2:31.39 :27.05 1:08.42 :59.51 6:07.66 1:54.29 1:09.63	2:19.08 2:17.79 2:42.60 :28.00 1:12.47 1:02.58 6:24.27 2:00.99 1:13.79	2:34.61 2:37.67 3:03.69 :30.69 1:26.81 1:09.95 7:16.77 2:12.32 1:27.70



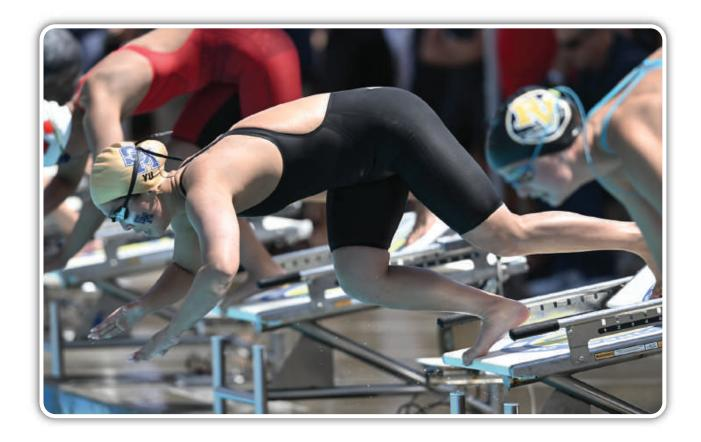
**Jack Nugent** qualified for CIF and earned a swim at the CIF State Championships in 2022.

### **2023 All-American Standards**



Boys	S		Gir	ls
Auto.	Consid.	Event	Auto.	Consid.
1:32.90	1:34.48	200 Medley Relay	1:44.25	1:46.16
1:38.42	1:40.06	200 Freestyle	1:48.76	1:50.56
1:49.41	1:51.52	200 Individual Medley	2:01.46	2:03.55
:20.49	:20.87	50 Freestyle	:23.17	:23.53
:48.72	:49.77	100 Butterfly	:54.39	:55.48
:44.86	:45.67	100 Freestyle	:50.17	:51.00
4:28.76	4:33.05	500 Freestyle	4:52.54	4:57.06
1:24.50	1:25.77	200 Freestyle Relay	1:35.33	1:36.73
:49.09	:50.24	100 Backstroke	:54.75	:55.83
:55.65	:56.83	100 Breaststroke	1:02.58	1:03.75
3:05.78	3:08.49	400 Freestyle Relay	3:27.49	3:30.90
375.0 Points	D.D. 13.3	Diving	375.0 Points	D.D. 13.0

The 2023 NISCA All-American list will recognize the top 100 athletes nationally in each event as All-Americans.



Senior Linda Yu earned her third All-American time in 2022 with her :50.86 in the 100 freestyle.

	<b>Boys Varsity</b>			Girls Varsity		
4 X 100 IM	Jack Nugent	:55.09	2020	Macky Hodges	:56.57	2022
	Keller Morgan	:52.63		Isabella Abrajan	:58.25	
	Humberto Najera	:53.29		Asia Kozan	:56.62	
	L. Morales-Ostergaard	:51.86		Justina Kozan	:55.62	
	C	3:32.87			3:47.06 *	
6 X 50 Freestyle	Jack Forsythe	:22.76	2017	Anicka Delgado	:23.78	2017
	Jackson Odgers	:22.15		Jeni Griffin	:24.62	
	Alexander Ness	:22.62		Allison Plamondon	:24.70	
	Cody Henmi	:22.45		Marriott Hoffmann	:23.70	
	Evan Czaja	:22.43		Mackenzie Degn	:23.66	
	AJ Rossman	:20.92		Samantha Shelton	:23.15	
		2:13.33			2:23.61 *	
4 X 50 Breast	Jackson Odgers	:28.72	2017	Miranda Renner	:30.43	2018
	Evan Czaja	:29.64		Kimmy Woolfenden	:30.90	
	Cody Henmi	:27.86		Caitlin Caruso	:31.04	
	Alexander Qu	:25.95		Isabelle Odgers	:29.75	
		1:52.17			2:02.12 *	
4 X 50 Butterfly	Marc Morizono	:23.69	2014	Bela Patino	:26.44	2018
	Axel Reed	:24.37		Miranda Renner	:25.74	
	Chris Taber	:23.16		Mia Ristic	:25.30	
	Grant Shoults	:22.59		Anicka Delgado	:24.31	
		1:33.81			1:41.79 *	
4 X 50 Back	AJ Rossman	:24.19	2017	Macky Hodges	:27.02	2020
	Alexander Ness	:25.26		Maggie McGuire	:26.05	
	Kyle Monteleone	:23.43		Isabella Abrajan	:25.49	
	Kevin Tu	:22.94		Mia Ristic	:25.53	
		1:35.82			1:44.09 *	
4 X 100 Freestyle	Grant Shoults	:45.64	2015	Ella Ristic	:51.00	2017
	Spencer Lupin	:48.59		Mackenzie Degn	:51.44	
	Scott Reese	:49.10		Anicka Delgado	:50.47	
	Marc Morizono	:46.67		Samantha Shelton	:50.97	
		3:10.00			3:23.88	
4 X 50 Medley	Kevin Tu	:24.28	2017	Andrea Laliena	:27.38	2015
	Alexander Qu	:25.74		Amy Qin	:30.50	
	Kyle Monteleone	:23.22		Katie McLaughlin	:23.85	
	Jack Forsythe	:22.34		Samantha Shelton	:23.94	
		1:35.58			1:45.67 *	





# **Top 10 Relays**



Girls 201	N Medlev	Relav								
1	1:39.04	2022	M. Hodges	·25 19	T. O'Dell	-27.75	J. Kozan	.23.72	L. Ervin	:22.38
2	1:42.38	2015	A. Laliena		A. Qin		K. McLaughlin	:23.44	S. Shelton	:22.43
3	1:42.57	2021	M. Hodges		M. LeVine		I. Abrajan	:24.17		:23.11
4	1:42.62	2018	E. Ristic		I. Odgers		M. Ristic		M. Hoffmann	:23.26
5	1:43.20	2019	I. Abrajan		K. Nugent		M. Ristic		J. Odgers	:23.25
6	1:43.86	2017	E. Ristic	:26.07	I. Odgers	:29.47	M. Ristic	:25.50	M. Hoffmann	:22.92
7	1:45.50	2013	J. Shoults	:27.23	E. Gibson	:29.25	R. Remick	:25.36	A. Johnstone	:23.66
8	1:45.60	2014	A. Laliena	:27.11	E. Gibson	:29.30	R. Remick	:25.06	C. Barry	:24.13
9	1:46.05	2020	M. McGuire		K. Nugent		M. Ristic		L. Ervin	:23.25
10	1:47.45	2016	A. Plamondon	:28.03	I. Odgers	:29.79	I. Patino	:26.20	M. Hoffmann	:23.43
Girls 201		•	_							
1	1:31.47	2018	A. Delgado		M. Hoffmann		M. Degn		S. Shelton	:22.52
2	1:31.88	2019	A. Delgado	:22.82	L. Ervin		E. Ristic	:22.79		:23.03
3	1:32.12	2022	G. Aquino		T. Salvino		L. Ervin		M. Hodges	:22.37
4 5	1:32.33 1:33.66	2017 2021	A. Delgado J. Kozan	:23.12	M. Hoffmann T. Salvino	:23.60	M. Degn	:23.35		:22.07
6	1:34.02	2016	M. Degn	:23.36	M. Hoffmann		J. Griffin		S. Shelton	:22.76
7	1:34.61	2014	C. Barry	:24.34	R. Remick	:24.13	L. Devitt		K. McLaughlin	:22.11
8	1:36.87	2015	J. Griffin	:24.78	A. Plamondon		M. Hoffmann	:23.91	C. Barry	:23.61
9	1:37.33	2020	M. Hodges	:24.08	J. Carlos	:25.34	L. Ervin	:24.04	•	:23.87
10	1:37.78	2012	R. Remick	:24.84	J. Shoults	:24.54	S. Franzen	:24.70	L. Devitt	:23.70
Girls 40	O Freestv	vie Relav								
1	3:14.80	2022	M. Hodges	:49.18	T. Salvino	:49.20	T. O'Dell	:47.75	J. Kozan	:48.67
2	3:18.26	2017	E. Ristic	:49.83	M. Degn	:50.08	A. Delgado	:49.64		:48.71
3	3:18.63	2018	A. Delgado	:49.79	M. Degn	:49.90	E. Ristic	:49.51	S. Shelton	:49.43
4	3:20.32	2019	A. Delgado	:49.64	L. Ervin	:51.03	E. Ristic	:49.08	M. Degn	:50.57
5	3:20.49	2021	M. Hodges	:50.12	T. Salvino	:50.19	L. Yu	:50.47	J. Kozan	:49.71
6	3:21.04	2015	S. Shelton	:49.85	S. Franzen		C. Barry		K. McLaughlin	:48.11
7	3:24.32	2014	L. Devitt	:52.22	S. Franzen		E. Boggess	:51.78		:48.46
8	3:24.38	2016	M. Degn	:50.79	E. Boggess		I. Patino		S. Shelton	:48.92
9 10	3:28.51 3:29.76	2020 2013	M. Turrini	:54.18	M. Hodges		L. Ervin H. Wan		E. Ristic	:51.45
D 001			R. Remick	:52.51	S. Franzen	.51.60	11. wan	:53.89	L. Devitt	.51.50
Boys ZUI	D Medley	•	ln r	22.57	lv. 34	25.10	D W 11	21.60	lu a i i i	20.64
1	1:30.08	2022	R. Jiang		K. Morgan		D. Verdolaga		H. Cehelnik	:20.64
2 3	1:32.46 1:32.96	2021 2017	H. Najera K. Tu		N. Wu A. Qu		D. Verdolaga K. Monteleone	:22.43	L. Ostergaard A. Rossman	:20.51
4	1:34.52	2017	K. Tu		A. Qu		K. Monteleone		G. Yacoubian	:21.38
5	1:34.87	2015	G. Shoults		A. Qu		M. Morizono		S. Lupin	:21.47
6	1:35.15	2018	A. Rossman		J. Odgers		K. Tu		J. Wright	:21.74
7	1:35.62	2019	K. Tu		R. Huang		N. Brune		J. Forsythe	:21.30
8	1:37.06	2013	M. Walsh	:25.36	A. Cerda	:26.94	G. Shoults	:22.90	S. Riggins	:21.87
9	1:37.35	2014	A. Qu	:25.30	A. Cerda	:26.73	C. Taber	:23.38	L. Wright	:21.94
10	1:37.87	2009	G. Nauman	:26.07	M. Reese	:26.82	M. Tran	:24.21	T. Jankovich	:20.77
<b>Boys 20</b> (	D Freesty	le Relay								
1	1:23.22	2022	J. Yan		H. Cehelnik	:20.52			R. Jiang	:20.40
2	1:24.56		A. Cai		T. Ju		L. Ostergaard		R. Jiang	:21.02
3	1:25.10	2019	J. Forsythe		L. Ostergaard		N. Brune		Y. Quinones	:20.73
4	1:25.54		Y. Quinones		J. Odgers		J. Wright		A. Rossman	:20.38
5	1:25.68	1996	P. Demers		F. Uxa		D. Jensen		J. Peterson	:21.04
6 7	1:25.94 1:26.17	2016 2015	G. Shoults M. Morizono		G. Yacoubian S. Lupin		A. Qu S. Slobodien		M. Morizono G. Shoults	:21.48
8	1:26.36	2013	M. Morizono		J. Betz		L. Wright		G. Shoults	:20.85
9	1:26.39		P. Demers		A. Jensen		T. Wilson		F. Uxa	:21.17
10	1:27.01	1994	J. Peterson		B. Herlihy		C. Rochon		P. Demers	:21.07
<b>Boys</b> 401		le Relay								
1	3:01.96		H. Cehelnik	:45.30	A. Cai	:45.86	J. Ficklen	:45.12	T. Ju	:45.68
2	3:03.87	2016	M. Morizono		K. Tu		K. Monteleone		G. Shoults	:43.96
3	3:04.22	2021	R. Jiang	:47.11			K. Morgan		A. Cai	:46.19
4	3:04.71	2019	A. Ness		L. Ostergaard		Y. Quinones		K. Tu	:46.30
5	3:06.52	2014	M. Morizono		A. Cerda		J. Betz		G. Shoults	:44.94
6	3:07.88	2017	K. Monteleone	:48.10	N. Brune	:47.23	K. Tu	:46.46	A. Rossman	:46.09
7	3:07.88	2015	S. Lupin	:48.43	S. Reese	:48.86	M. Morizono	:45.40	G. Shoults	:45.28
8	3:08.41	2018	A. Rossman		A. Ness		J. Odgers		K. Tu	:46.82
9	3:08.72	1997	P. Demers		M. Martin		M. Shipstead		F. Uxa	:46.42
10	3:10.70	2020	A. Cai	:47.42	A. Ispas	:47.94	K. McShane	:49.24	L. Ostergaard	:46.10

# **CIF Championships Hall of Fame**





2021 2021

2019











## **2023 State Qualifying Standards**





ROÁ	S		GIP	IS
Auto.	Consid.	Event	Auto.	Consid.
1:34.76	1:37.99	200 Medley Relay	1:47.23	1:51.99
1:40.11	1:42.99	200 Freestyle	1:51.23	1:54.99
1:51.91	1:54.99	200 Individual Medley	2:04.23	2:07.99
:20.99	:21.69	50 Freestyle	:23.68	:24.39
:49.78	:51.99	100 Butterfly	:55.68	:57.99
:46.16	:47.99	100 Freestyle	:51.47	:52.99
4:32.17	4:39.99	500 Freestyle	4:58.81	5:07.99
1:25.74	1:28.99	200 Freestyle Relay	1:37.17	1:40.99
:50.18	:52.99	100 Backstroke	:56.47	:58.99
:56.72	:58.99	100 Breaststroke	1:03.88	1:05.99
3:08.14	3:13.99	400 Freestyle Relay	3:32.12	3:37.99

Times to qualify for the CIF State Championships must be obtained at CIF Section championship meet finals.



**Daniel Verdolaga** not only eyes the school record in the 100 butterfly, but a repeat showing at the State finals.

### **Girls Junior Varsity**



Sophomore **Danielle Gorrell** ready to race the fly.



Freshman **Reese Salazar** reflects on her race in the 200.



Freshman **Hannah Campbell** is a star-in-the-making with CIF speed in the freestyle events.



**Emerson Kavelaars-Eakins** has CIF potential in the back.



Jamie Ciborowski is an all-around sprinter.

### **Boys Junior Varsity**





Senior **Trent Coulston** has been dedicated to SM swim.



**James Zhou** has CIF speed in the 100 breaststroke.



Freshman **Parker Coombs** brings extensive swim club experience to the team—has a big-time future.



**Tyler Ringhofer** aims for CIF in the IM.



**Diego Dilao** broke the league and school record in the 100 breast.









**Keira Mayes** has worked hard to get faster every day.



Freshman **Alea Gauthier** has found her specialty—backstroke—and aims for league finals.



Laura Liu blasts off of the starting blocks.



**Lucy Stiles** is committed to improve her swim skills.

### **Boys Open**





**Andrew Curtis** will threaten for a league breaststroke title.



Abanoub Abdelmalek is a 100% team player.



Sophomore Marek Seablom-Michel is a powerful fly and free sprinter.



**Zakari Huey-Nazareno** is the spirit of SM swim.



**Darius Mahjoob** has put in four years of dedication.



### **AII-CIF**

1989	Brooke Gammel	500, Br	1998	Kristin Buhagiar	Br	2003	Erika Figge	50, 100
1989	Kevin Henricks	IM, Ba	1998	Priscilla Tomescu	Br	2003	Sarah Hamilton	Fly, Br
1990	Chantal Dreis	200, Fly	1998	Frank Uxa	IM, Ba	2003	Devonie Migues	Ba, Br
1990	Jenny Maskrey	200,500	1998	Harris Radie	IM, Ba	2003	Darby Anderson	200
1990	Kevin Henricks	IM, Ba	1998	Andrew Jensen	50, 100	2003	Brittany Hosner	Fly, 500
1991	Carrie Gammel	IM, Ba	1998	Alex Tomescu	Fly	2003	Jaime Hosner	500
1991	Jenny Maskrey	500	1998	Edmund Herlihy	500	2003	Kathryn Leahy	500
1991	Kevin Henricks	IM, Ba	1998	Jonathan Russell	50, 100	2003	Doug Ciolli	50, 100
1992	Gwen Ho Sing Loy	200, 500	1999	Michele Gonzalez	200, 500	2003	Cutberto Hernandez	50, 100
1992	Jen Connellan	IM, 500	1999	Shannon Packard	IM, Ba	2003	Bryce Cullinane	200,500
1992	Brooke Martin	100, Ba	1999	Jamie Kroeze	50	2003	Scott Collins	200, Br
1992	Lisa Henningsen	Ba	1999	Dominique Rash	Fly, Ba	2003	Bryan Kelley	50, 100
1992	Brendan Herlihy	500	1999	Kristin Buhagiar	Br	2004	Devonie Migues	Ba, Br
1993	Brooke Martin	IM, Ba	1999	Edmund Herlihy	200,500	2004	Darby Anderson	200
1993	Jen Connellan	200, 500	1999	Harris Radie	IM, Ba	2004	Mary Cousineau	Fly
1993	Lisa Henningsen	Ba	1999	Jonathan Russell	50, 100	2004	Bryce Cullinane	200,500
1993	Brendan Herlihy	200, 500	2000	Erika Figge	50, Br	2004	Eric Babbitt	IM, Fly
1993	John Peterson	500	2000	Jaime Hosner	200, 500	2004	Brett Chamberlain	500
1994	Brooke Martin	50, Fly	2000	Stephanie Scott	Ba	2004	Ryan Archdeacon	Br
1994	Jen Connellan	200, 500	2000	Michele Gonzalez	100, 200	2004	Alex Rogers	Fly
1994	Lisa Henningsen	50, Ba	2000	Shannon Packard	IM. Ba	2005	Meagan Brown	200, 500
1994	Katie Cramm	200, 500	2000	Alicia Sayles	200	2005	Breanna Gordon	100, 200
1994	Andrea Uxa	50, 100	2000	Kristin Buhagiar	Fly	2005	Amanda Nauman	500
1994	Brendan Herlihy	200, 500	2000	Jamie Kroeze	50, 100	2005	Darby Anderson	200
1994	John Peterson	50	2000	John Voith	IM, 500	2005	Brooke Figge	50
1994	Phillipe Demers	IM, Fly	2000	Doug Ciolli	50, 100	2005	Devonie Migues	50, Ba
1995	Katie Cramm	200, 500	2000	Edmund Herlihy	200, 500	2005	Mary Cousineau	50, 100
1995	Siobhan Herlihy	200,500	2000	Harris Radie	IM, Ba	2005	Rickey Wilson	IM, Ba
1995	Lisa Henningsen	50, Ba	2000	Jonathan Russell	100, 200	2005	Eric Babbitt	IM, Fly
1995	Brooke Martin	Fly, Ba	2001	Brittany Hosner	IM, 500	2005	Brett Chamberlain	200, 500
1995	Christine Connellan	Ba	2001	Jaime Hosner	200, 500	2005	David Husen	IM
1995	John Peterson	50, 100	2001	Erika Figge	50, Br	2005	Nick Shorr	Br
1995	Phillipe Demers	200, Fly	2001	Stephanie Scott	Ba	2006	Darby Anderson	100, 200
1995	Frank Uxa	Ba	2001	Michele Gonzalez	200, 500	2006	Meagan Brown	200, 500
1996	Caroline Staub	Br	2001	Shannon Packard	IM, Ba	2006	Trudy Chancellor	IM
1996	Siobhan Herlihy	200, 500	2001	Bryce Cullinane	500	2006	Danica Elbertse	Br
1996	Christine Connellan	Ba	2001	Bryan Kelley	Ba	2006	Breanna Gordon	100, 200
1996	John Peterson	50, 100	2001	Matt Sabatasso	Fly	2006	Devonie Migues	50, Ba
1996	Matt Martin	500, Ba	2001	Doug Ciolli	50, 100	2006	Amanda Nauman	500 Ba
1996	Matt Shipstead	500, Ba	2001	Edmund Herlihy	200, 500	2006	Katie Whichard	50
1996	Phillipe Demers	200, Fly	2001	Harris Radie	IM, Ba	2006	Eric Babbitt	Fly, Ba
1996	Frank Uxa	IM, Ba	2001	Jonathan Russell	100, 200	2006	Brett Chamberlain	200, 500
1997	Siobhan Herlihy	200, 500	2001	Aimee Stachowski	500	2006	Mark Reese	200, 300 Br
1997	Kristin Buhagiar	Fly, Ba	2002	Jaime Hosner	500	2006	Rickey Wilson	IM, Br
		•			IM, 500		Kacey Anderson	50
1997 1997	Dominique Rash	IM, Ba Br	2002 2002	Brittany Hosner		2007 2007	Meagan Brown	200, 500
	Priscilla Tomescu			Stephanie Scott	IM, Ba			
1997	Becca Peterson	50	2002	Sarah Hamilton	Fly, Ba	2007	Alex Delaney	100, 200
1997	Jamie Kroeze	50	2002	Erika Figge	50, 100	2007	Breanna Gordon	100, 200
1997	Matt Martin	200, 500	2002	Michele Gonzalez	200, 500 FL B	2007	Rachelle Nadeau	IM, Br
1997	Matt Shipstead	500	2002	Shannon Packard	Fly, Ba	2007	Amanda Nauman	500
1997	Andrew Jensen	50	2002	Bryce Cullinane	500 D-	2007	Alex Worthen	200, Fly
1997	Frank Uxa	100, Ba	2002	Scott Collins	Br	2007	Mark Reese	Br
1997	Phillipe Demers	200, Fly	2002	Bryan Kelley	Ba 500 P	2007	Rickey Wilson	IM, Br
1997	Mark Zakrzewski	Br	2002	Mike Cavander	500, Br	2008	Alex Delaney	200, 500
1997	Alex Tomescu	Br	2002	Matt Sabatasso	Fly, Br	2008	Meagan Brown	200, 500
1998	Jamie Kroeze	50	2002	Cutberto Hernandez	50, Fly	2008	Breanna Gordon	100, 200
1998	Becca Peterson	50	2002	Doug Ciolli	50, 100	2008	Alex Worthen	Fly, 500
1998	Dominique Rash	100, Ba	2003	Stephanie Scott	IM, Ba	2008	Shannon Mack	IM, Br



2008	Katherine Delaney	IM, Br	2013	Chris Taber	Fly	2016	Tyler Johnson	Ba
2008	Bailey Wilson	Ba, Br	2013	Stephen Riggins	Ba	2016	Abigail Nugent	Ba
2008	Tommy Jankovich	50, 100	2013	Max Walsh	Ba	2016	Alicia Stewart	100
2008	Michael Tran	Br	2014	Sophia Baia	100	2016	Grant Shoults	200,500
2008	Mark Reese	Br	2014	Camryn Barry	50, Ba	2016	Marc Morizono	200, 500
2008	Garrison Nauman	Ba	2014	Emily Boggess	200, Br	2016	Kyle Monteleone	Fl, Ba
2009	Alex Delaney	100, 200	2014	Taylor Calaiacovo	100	2016	Kevin Tu	IM, Ba
2009	Kellie Fecarotta	200, 500	2014	Lizzie Devitt	200, 100	2016	Alexander Qu	IM, Br
2009	Megan Gehrich	IM, Br	2014	Kristi Fecarotta	IM, 500	2016	Noah Brune	500
2009	Shannon Mack	IM	2014	Sydney Franzen	200, 500	2017	Junie Carlos	Ba El
2009 2009	Alex Worthen	Fly	2014 2014	Emily Gibson	Br	2017	Anicka Delgado	50, Fl IM, Br
	Tommy Jankovich	50, 100 100	2014	Andrea Laliana	Fly, 500	2017	Katie Nugent	· ·
2009 2009	Alex Lavayen	50	2014	Andrea Laliena	Ba	2017	Jo Odgers Natalie Oien	Fl 200, 500
2009	Eric Martin Garrison Nauman	Ba	2014	Katie McLaughlin Allison Plamondon	200, Fly 100	2017 2017	Ella Ristic	200, 500
2009	Mark Reese	IM, Br	2014	Raquel Remick	50, Fly	2017	Mia Ristic	Fl, Ba
2009	Michael Tran	Br	2014	•		2017	Haley Calaiacovo	500
2010	Kellie Fecarotta	200, Fly	2014	Megan Roby Jax Shoults	Fly Ba	2017	Caitlin Caruso	IM, Br
2010	Megan Gehrich	IM, 500	2014	Haley Wan	IM, Br	2017	Mackenzie Degn	50, 100
2010	Alex Delaney	100, 200	2014	James Betz	200, 100	2017	Marriott Hoffmann	50, 100
2010	Shannon Mack	IM, Fly	2014	Arturo Cerda	IM, Br	2017	Abigail Nugent	500, Ba
2010	Bailey Wilson	Br	2014	Max Cervera	IM, BI IM	2017	Isabelle Odgers	IM, Br
2010	Jordan Owens	50	2014	Aaron Magazine	500	2017	Bela Patino	IM, Br
2010	Garrison Nauman	Ba	2014	Jerod Magazine	500	2017	Amy Qin	Br
2010	Lizzie Devitt	200, 500	2014	Marc Morizono	200, 100	2017	Samantha Shelton	200, Ba
2011	Kellie Fecarotta	100	2014	Alex Qu	IM, Ba	2017	Jeni Griffin	50, 100
2011	Megan Gehrich	IM, Br	2014	Grant Shoults	200, 100	2017	Allison Plamondon	100
2011	Shannon Mack	IM IM	2014	Chris Taber	Fly	2017	Noah Brune	200, 500
2011	Raquel Remick	Fly	2014	Katie McLaughlin	200, Fly	2017	Kevin Tu	200, 300 200, Ba
2011	Jax Shoults	Ba	2015	Sam Shelton	200, 119	2017	Jackson Odgers	IM, Br
2011	Haley Wan	IM, Fly	2015	Sydney Franzen	200, 500	2017	AJ Rossman	50, Ba
2011	Patrick Early	IM, 500	2015	Isa Odgers	IM, Br	2017	Evan Czaja	50, Ba
2011	Tyler Jankovich	Fly	2015	Bela Patino	IM, Fly	2017	Kyle Monteleone	Fl, Ba
2011	Chad Naughton	200	2015	Camryn Barry	100, Ba	2017	Alexander Qu	Fl, Br
2011	Sydney Franzen	200, 500	2015	Kristi Fecarotta	IM, 500	2017	Kaikea Wilinski	Fl, Ba
2012	Audrey Johnstone	Fly, 500	2015	Allison Plamondon	50, Fly	2017	Junie Carlos	500, Ba
2012	Lizzie Devitt	IM, 100	2015	Amy Qin	IM, Br	2018	Anicka Delgado	50, Fl
2012	Emily Gibson	Br	2015	Jeni Griffin	50	2018	Karen Najera	30,11 Ba
2012	Raquel Remick	50, Fly	2015	Elizabeth Morris	Br	2018	Katie Nugent	IM, Br
2012	•	-	2015	Andrea Laliena	Ba	2018	Jo Odgers	50, 100
2012	Megan Roby Jax Shoults	Fly 50, Ba	2015	Maureen McShane	500	2018	Natalie Oien	200, 500
2012	Haley Wan	100, Br	2015	Grant Shoults	200, 500	2018	Ella Ristic	100, 200
2012	Kellie Fecarotta	50, Fly	2015	Marc Morizono	200, 500	2018	Mia Ristic	Fl, Ba
2012	Megan Gehrich	IM, Br	2015	Alexander Qu	IM, Br	2018	Haley Calaiacovo	500
2012	Chris Taber	Fly, 500	2015	Jerod Magazine	500	2018	Caitlin Caruso	IM
2012	Andrew Cusator	Br	2015	Spencer Lupin	50	2018	Mackenzie Degn	200, 500
2012	Max Walsh	Ba	2015	Chasen Baumgardner	Br	2018	Miranda Renner	Fl, Br
2012	Stephen Riggins	Ва	2015	Samantha Shelton		2018		50, Br
2012	1 00	IM			200, Fly		Kimmy Woolfenden Marriott Hoffmann	50, Bi
2013	Emily Boggess Maureen McShane	500	2016 2016	Emily Boggess	200, 500	2018		30, 100 Ba
				Isabelle Odgers	IM, Br	2018	Abigail Nugent	IM, Br
2013	Sydney Franzen	200, 500 Fly 500	2016	Kristi Fecarotta	IM, 500	2018	Isabelle Odgers	
2013	Audrey Johnstone	Fly, 500	2016	Marriott Hoffmann	50, 100 Ely Dr	2018	Bela Patino	Fl, 100
2013	Lizzie Devitt	IM, 100	2016	Bela Patino	Fly, Br	2018	Samantha Shelton	200, IM
2013	Emily Gibson	Br	2016	Amy Qin	Fly, Br	2018	Lucas Morales-Ostergaard	
2013	Raquel Remick	Fly, Ba	2016	Mackenzie Degn	50, 100	2018	Mike Maurer	FI 200 500
2013	Megan Roby	Fly	2016	Haley Calaiacovo	200, 500	2018	Noah Brune	200, 500
2013	Jax Shoults	Ba IM Ba	2016	Allison Plamondon	50, Ba	2018	Kevin Tu	Fl, Ba
2013	Haley Wan	IM, Br	2016	Caitlin Caruso	IM, Br	2018	Jackson Odgers	IM, Br
2013	Grant Shoults	Fly, 500	2016	Jeni Griffin	50, 100	2018	AJ Rossman	50, Ba
2013	Arturo Cerda	IM, Br	2016	Maureen McShane	200, 500	2019	Abigal Isaly	Ba



2019	Anicka Delgado	50, Fl	2021	Asia Kozan	IM, Fl	2022	Macky Hodges	50, Ba
2019	Caitlin Caruso	Br	2021	Teia Salvino	50, 100	2022	Lindsay Ervin	50, 100
2019	Ella Ristic	200, 100	2021	Lindsay Ervin	50, 100	2022	Gracyn Aquino	50, 100
2019	Haley Calaiacovo	200, 500	2021	Linda Yu	50, 100	2022	Chloe Stinson	Fl
2019	Isabella Abrajan	Fl, Ba	2021	Isabella Abrajan	Fl, Ba	2022	Lia Wiyanto	Fl, Br
2019	Jo Odgers	50, 100	2021	Lena Li	Fl	2022	Linda Yu	100
2019	Junie Carlos	IM, Ba	2021	Maggie McGuire	500, Ba	2022	Maggie McGuire	500, Ba
2019	Katie Nugent	IM, Br	2021	Abigail Isaly	500	2022	Samantha Cummins	500
2019	Karen Najera	200, 500	2021	Mirabella LeVine	Br	2022	Matilde Turrini	Ba
2019	Kimmy Woolfenden	IM, Br	2021	Tony Ju	200, 100	2022	Julia Stafford	IM, Br
2019	Lindsay Ervin	50, 100	2021	Alexandru Ispas	200, 500	2022	Mirabella Levine	Br
2019	Mackenzie Degn	200,500	2021	Allen Cai	200, 100	2022	Victoria Mori	Br
2019	Mia Ristic	Fl, Ba	2021	Humberto Najera	IM, 500	2022	Jaden Ficklen	200, 100
2019	Miranda Renner	Fl, Br	2021	Keller Morgan	IM, 500	2022	Allen Cai	200, 100
2019	Natalie Oien	IM, 500	2021	Nathan Wu	IM, Br	2022	Jack Nugent	200, Ba
2019	Alexander Ness	200, 100	2021	Jack Nugent	IM, Ba	2022	Keller Morgan	IM, Br
2019	Alexandru Ispas	200, 500	2021	Ramon Jiang	50, Ba	2022	Daniel Verdolaga	IM, Fl
2019	Jack Forsythe	50, 100	2021	Lucas Morales-Ostergaard	50, Ba	2022	Humerto Najera	IM, 500
2019	Kevin Tu	Fl, Ba	2021	Daniel Verdolaga	Fl, Br	2022	Ramon Jiang	50, Ba
2019	Killian McShane	500	2021	Jacky Xing	Fl, Br	2022	Jerry Yan	Fl, Ba
2019	Lucas Morales-Ostergaard	IM, Ba	2022	Justina Kozan	200, Fl	2022	Ryley Yoo	Fl
2019	Michael Maurer	Fl, 500	2022	Abby O'Sullivan	200,500	2022	Tony Ju	100,500
2019	Noah Brune	200, 500	2022	Giselle Hollis	200	2022	Hunter Cehelnik	50, 100
2019	Yurian Quinones	50, 100	2022	Audrey Lee	200	2022	Jacob Cadaval	500, Br
2021	Justina Kozan	200, 100	2022	Teagan O'Dell	IM, Ba	2022	Matthew Kim	500
2021	Macky Hodges	200,500	2022	Asia Kozan	IM, 500	2022	Nathan Wu	IM, Br
2021	Abby O'Sullivan	200,500	2022	Isabella Abrajan	IM, Fl			
2021	Ariel Lin	200, 50	2022	Teia Salvino	50, 100			

### **All-Orange County**

1991	Kevin Henricks	Br	2014	Girls Relays	200, 400 FR	2018	Isabelle Odgers	IM, Br
1995	Phillipe Demers	200, Fly	2014	Grant Shoults	200, 100	2018	Anicka Delgado	50, Fl
	*	, ,			*		C	<i>'</i>
1996	Phillipe Demers	200, Fly	2015	Grant Shoults	200, Fly, 500	2019	Mackenzie Degn	500
1996	Boys Relays	200, 400 FR	2015	Katie McLaughlin	200, Fly, 100	2019	Anicka Delgado	50, 100, Fl
1997	Phillipe Demers	200, Fly	2015	Girls Relays	MR, 2FR, 4FR	2019	Miranda Renner	Br
1997	Boys Relays	200, 400	2016	Grant Shoults	50, 100, 200	2019	Ella Ristic	200, 100
1998	Frank Uxa	IM, Ba			500, Fly	2019	Girls Relays	MR, 2FR, 4FR
2000	Girls Relays	200 FR	2016	Boys Relays	400 FR	2019	Noah Brune	500
2000	Jonathan Russell	100, 200	2016	Samantha Shelton	200, Fly	2022	Justina Kozan	200, Fl
2001	Jonathan Russell	100, 200	2016	Mackenzie Degn	50, 100	2022	Teagan O'Dell	IM, Ba
2001	Harris Radie	IM	2016	Isabelle Odgers	Br	2022	Teia Salvino	50
2001	Boys Relays	200, 400 FR	2017	Samantha Shelton	100, 200, Ba	2022	Macky Hodges	100, Ba
2002	Erika Figge	50	2017	Anicka Delgado	50, 100, Fl	2022	Lindsay Ervin	50
2002	Girls Relays	200 MR	2017	Isabelle Odgers	IM, Br	2022	Girls Relays	MR, 2FR, 4FR
2003	Erika Figge	50	2017	Ella Ristic	200	2022	Keller Morgan	IM
2003	Girls Relays	200 FR	2017	Girls Relays	2FR, 4FR	2022	Daniel Verdolaga	Fl
2005	Devonie Migues	Ba	2018	AJ Rossman	Ba	2022	Hunter Cehelnik	100
2006	Girls Relays	200 FR	2018	Girls Relays	MR, 2FR, 4FR	2022	Ramon Jiang	Ba
2008	Mark Reese	Br	2018	Samantha Shelton	200, IM	2022	Boys Relays	MR, 2FR, 4FR
2014	Katie McLaughlin	200, 50, Fly						



				CIF Champions	S			
1990	Kevin Henricks	Br	2016	Grant Shoults	200	2019	Delgado, Ervin,	200 FR
1991	Kevin Henricks	Br	2016	Grant Shoults	500		E. Ristic, Degn	
1995	Phillipe Demers	Fly	2016	Samantha Shelton	200	2019	Delgado, Ervin,	400 FR
1995	Phillipe Demers	200	2016	Samantha Shelton	Fly	2021	E. Ristic, Degn	D.f
996	Phillipe Demers	Fly 200	2016	M. Degn, M. Hoffmann	200 FR	2021 2021	Humberto Najera	IM 200 MR
.996 .996	Phillipe Demers P. Demers, J. Peterson,	200 FR	2016	J. Griffin, S. Shelton M. Degn, E. Boggess	400 FR	2021	Hodges, LeVine, Abrajan, Ervin	200 WIK
.,,,,	D. Jensen, F. Uxa	20011	2010	I. Patino, S. Shelton	400 110	2021	Justina Kozan	200
1997	Phillipe Demers	Fly	2017	Samantha Shelton	200	2021	Asia Kozan	IM
997	Phillipe Demers	200	2017	Ella Ristic	200	2021	Teia Salvino	50
998	Frank Uxa	IM	2017	Anicka Delgado	Fly	2021	Justina Kozan	100
998	Frank Uxa	Ba	2017	Ella Ristic	500	2021	Macky Hodges	500
2000	S. Packard, E. Figge,	200 MR	2017	A. Delgado, M. Hoffmann	200 FR	2021	J. Kozan, Salvino,	200 FR
	K. Buhagiar, J. Kroeze			M. Degn, S. Shelton			Yu, Ervin	
2000	S. Packard, B. Peterson,	200 FR	2017	Samantha Shelton	Ba	2021	Maggie McGuire	Ba
	J. Kroeze, E. Figge		2017	E. Ristic, M. Degn,	400 FR	2021	Hodges, Salvino,	400 FR
2000	Jonathan Russell	200		A. Delgado, S. Shelton			Yu, J. Kozan	
2001	Jonathan Russell	100	2018	E. Ristic, I. Odgers,	200 MR	2022	Jiang, Morgan,	200 MR
2001	Harris Radie	IM		M. Ristic, Hoffmann			Verdolaga, Cehelnik	
2006	D. Anderson, B. Gordon,	200 FR	2018	Samantha Shelton	200	2022	Keller Morgan	IM
	K. Whichard, D. Migues		2018	Isabella Odgers	IM	2022	Cehelnik, Ficklen,	200 FR
2014	Katie McLaughlin	200	2018	Anicka Delgado	50		Ju, Jiang	
2014	Katie McLaughlin	Fly	2018	Anicka Delgado	Fly	2022	Hodges, O'Dell,	200 MR
2014	Grant Shoults	200	2018	Ella Ristic	100		J. Kozan, Ervin	
2014	C. Barry, R. Remick,	200 FR	2018	Delgado, Hoffmann,	200 FR	2022	Justina Kozan	200
	L. Devitt, K. McLaughlin			Degn, Shelton		2022	Teagan O'Dell	IM
2014	L. Devitt, S. Franzen,	400 FR	2018	Isabella Odgers	Breast	2022	Teia Salvino	50
	E. Boggess, K. McLaughlin		2018	Delgado, Degn,	400 FR	2022	Justina Kozan	Fl
2015	Grant Shoults	200		E. Ristic, Shelton		2022	Abby O'Sullivan	500
2015	Grant Shoults	500	2019	Abrajan, Nugent,	200 MR	2022	Salvino, Lin,	200 FR
2015	Katie McLaughlin	200		Renner, M. Ristic			Aquino, Ervin	
2015	Katie McLaughlin	Fly	2019	Anicka Delgado	50	2022	Teagan O'Dell	Ba
2015	S. Shelton, S. Franzen	400 FR	2019	Anicka Delgado	Fly	2022	O'Dell, Salvino,	400 FR
	C. Barry, K. McLaughlin						Hodges, J. Kozan	
				State Champio	ns			
2017	M.D. J.Ohan	200 FP	2010	•		2022	T. 1. C. 1. 1.	50
2017	M. Degn, J. Odgers	200 FR	2019	Ella Ristic	200	2022	Teia Salvino	50
	M. Hoffmann, A. Delgado		2019	Ella Ristic	100	2022	Justina Kozan	Fly
2018	Delgado, Hoffmann,	200 FR	2019	E. Ristic, Ervin,	400 FR	2022	Teia Salvino	100
	Degn, Shelton			Renner, Delgado		2022	Lin, Salvino,	200 FR
2018	Delgado, Degn,	400 FR	2022	Hodges, O'Dell,	200 MR		Aquino, Ervin	
	E. Ristic, Shelton			J. Kozan, Ervin		2022	Teagan O'Dell	Back
2019	Anicka Delgado	50	2022	Justina Kozan	200	2022	Hodges, Salvino,	400 FR
2019	Delgado, Ervin,	200 FR	2022	Teagan O'Dell	IM		O'Dell, J. Kozan	
	M. Ristic, E. Ristic							

# **Eagles Diving Heritage**

AII-CIF										
1991	Megan Edmunds	Diving	2002	Erika Mannix	Diving	2014	Peter Menke	Diving		
1992	Erin McGinty	Diving	2005	Caitlin Atkinson	Diving	2015	Paige Gohr	Diving		
1992	Wendy Chase	Diving	2006	Caitlin Atkinson	Diving	2015	Londen Christensen	Diving		
1992	Caroline Kelley	Diving	2007	Kahley Rowell	Diving	2015	Joelle Weltner	Diving		
1993	Erin McGinty	Diving	2008	Kelly Kenney	Diving	2015	Mason Fredenberg	Diving		
1993	Wendy Chase	Diving	2008	Kahley Rowell	Diving	2016	Paige Gohr	Diving		
1993	Caroline Kelley	Diving	2009	Kahley Rowell	Diving	2016	Londen Christensen	Diving		
1993	Megan Edmunds	Diving	2009	Izzy Choquehuanca	Diving	2016	Joelle Weltner	Diving		
1994	Erin McGinty	Diving	2009	Kelly Kenney	Diving	2016	Peter Menke	Diving		
1994	Caroline Kelley	Diving	2009	Chandler Farings	Diving	2017	Paige Gohr	Diving		
1994	Megan Edmunds	Diving	2009	Chandler Espinoza	Diving	2017	Londen Christensen Joelle Weltner	Diving		
1995	Erin McGinty	Diving	2010	Izzy Choquehuanca	Diving	2017		Diving		
1995 1995	Wendy Chase Julie Egus	Diving	2010	Conor Murphy Chandler Espinoza	Diving	2017 2017	Alexandra Barnes Juan Cerda	Diving Diving		
1995	Caroline Kelley	Diving	2010 2010	Aidan Daoussis	Diving	2017	Nicholas Leavell	Diving		
1995	Kristen Marquis	Diving Diving	2010	Izzy Choquehuanca	Diving Diving	2017	Alexandra Barnes	Diving		
1990	Kristen Marquis	Diving	2011	Payton Gabris	Diving	2018	Londen Christensen	Diving		
1997	Kristen Marquis	Diving	2011	Annie Whelan	Diving	2018	Joelle Weltner	Diving		
1998	Rachelle Routsong	Diving	2011	Izzy Choquehuanca	Diving	2018	Nicholas Leavell	Diving		
1998	Owen Lyle	Diving	2012	Payton Gabris	Diving	2019	Alexandra Barnes	Diving		
1999	Rachelle Routsong	Diving	2012	Annie Whelan	Diving	2019	Kayla Haigh	Diving		
1999	Erin McKeon	Diving	2013	Payton Gabris	Diving	2019	Nicholas Leavell	Diving		
1999	Shannon McKeon	Diving	2013	Annie Whelan	Diving	2019	Rhys Davies	Diving		
1999	Owen Lyle	Diving	2013	Mason Fredenberg	Diving	2019	Ian Asuncion-Duong	Diving		
2000	Shannon McKeon	Diving	2013	Peter Menke	Diving	2021	Charlie Spittle	Diving		
2000	Erin McKeon	Diving	2014	Payton Gabris	Diving	2021	Ian Asuncion-Duong	Diving		
2000	Rachelle Routsong	Diving	2014	Paige Gohr	Diving	2022	Ian Asuncion-Duong	Diving		
2001	Shannon McKeon	Diving	2014	Annie Whelan	Diving	2022	Sheridan Smith	Diving		
2002	Shannon McKeon	Diving	2014	Mason Fredenberg	Diving	2022	Charlie Spittle	Diving		
				All-Orange Coul	nty					
1996	Kristen Marquis	Diving	2012	Izzy Choquehuanca	Diving	2019	Alexandra Barnes	Diving		
1998	Kristen Marquis	Diving	2018	Nicholas Leavell	Diving	2019	Nicholas Leavell	Diving		
2010	Conor Murphy	Diving								
				All-American						
1997	Kristen Marquis	Diving	2010	Izzy Choquehuanca	Diving	2014	Annie Whelan	Diving		
1998	Kristen Marquis	Diving		Conor Murphy	Diving	2017	Alexandra Barnes	Diving		
	Rachelle Routsong	Diving		Izzy Choquehuanca	Diving		Alexandra Barnes	Diving		
2005	Caitlin Atkinson	Diving		Izzy Choquehuanca	Diving	2018	Nicholas Leavell	Diving		
2006	Caitlin Atkinson	Diving		Payton Gabris	Diving	2019	Kayla Haigh	Diving		
2008	Cuitiiii i uutiiiooii									
	Kahley Rowell	Diving	2013	Annie Whelan	Diving	2022	Sheridan Smith	Diving		
2009		Diving Diving	2013	Annie Whelan	Diving	2022	Sheridan Smith	Diving		
2009	Kahley Rowell	•	2013	Annie Whelan  CIF Champions	Diving	2022	Sheridan Smith	Diving		





# GOOD LUCK EMMA!

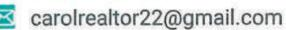
-DAD

### **Carol Li**

Realtor® DRE# 02187286









50 N Hill Ave #301, Pasadena, CA 91106 1140 Roosevelt, Irvine, CA 92620 12618 Central Ave Chino, CA 91710 5505 Cancha de Golf, Rancho Santa Fe, CA 92091







# **Swimming All-American**

### **All-Americans**

1990	Kevin Henricks	Br	2008	Meagan Brown	500	2018	Katie Nugent	Br
1991	Carrie Gammel	IM, Br	2008	Mark Reese	Br	2018	Girls Relays	MR, 200 FR, 400 FR
1991	Kevin Henricks	Br	2009	Mark Reese	Br	2019	Noah Brune	500
1993	Girls Relays	200 FR, 400 FR	2011	Megan Gehrich	IM	2019	Alexandru Ispas	500
1994	Katie Cramm	200,500	2011	Girls Relays	200 MR	2019	Boys Relays	200 FR, 400 FR
1994	Girls Relays	200 FR, 400 FR	2012	Lizzie Devitt	IM	2019	Ella Ristic	200, 100, Ba
1994	Brendan Herlihy	500 TK, 400 TK	2012	Jax Shoults	Ba	2019	Anicka Delgado	50, Fly, 100
1994	Phillipe Demers	IM, Fly	2012	Girls Relays	400 FR	2019	Mackenzie Degn	200, 100, 500
1994	Boys Relays	200 FR, 400 FR	2012	Girls Relays	MR, 400 FR	2019	Isabella Abrajan	Fly, Ba
1995	Katie Cramm	200,500	2013	Sydney Franzen	200, 500	2019	Lindsay Ervin	50, 100
1995	Phillipe Demers	IM, Fly	2013	Lizzie Devitt	IM	2019	Mia Ristic	Fly
1995	Boys Relays	200 FR	2013	Grant Shoults	500, Fly	2019	Miranda Renner	Br
1996	John Peterson	100	2013	Katie McLaughlin	50, 100, 200	2019	Katie Nugent	Br
1996	Phillipe Demers	50, 100, 200, Fly	2014	Ratic McLaughini	500, Fly	2019	Girls Relays	MR, 200 FR, 400 FR
1996	Boys Relays	200 FR, 400 FR	2014	Sydney Franzen	200, 500	2020	Girls Relays	400 FR
1997	Girls Relays	200 FR 200 FR	2014	Lizzie Devitt	200, 300	2021	Humberto Najera	IM, 500
1997	Frank Uxa	100, Ba	2014	Girls Relays	MR, 200 FR, 400 FR	2021	Keller Morgan	IM, 500
1997	Matt Martin	500	2014	Grant Shoults	100, 200, Fly	2021	Allen Cai	200
1997	Phillipe Demers	50, 100, 200, Fly	2014	Boys Relays	400 FR	2021	Alexandru Ispas	500
1997	Boys Relays	200 FR, 400 FR	2014	Katie McLaughlin	50, 100, 200, 500	2021	Tony Ju	200
1998	Frank Uxa	IM, Ba	2013	Kauc WicLaugiiiii	Fly, Ba, IM	2021	Daniel Verdolaga	Fly
1998	Boys Relays	200 FR, 400 FR	2015	Samantha Shelton	100, 200	2021	Boys Relays	MR, 200 FR, 400 FR
1999	Shannon Packard	Ba	2015	Sydney Franzen	200, 500	2021	Justin Kozan	200, IM, 50,
1999	Girls Relays	200 MR, 200 FR	2015	Girls Relays	200, 500 200 MR, 400 FR	2021	Justin Kozan	Fly, 100
2000	Erika Figge	50, Br	2015	Grant Shoults	100, 200, 500	2021	Macky Hodges	200, 100, 500
2000	Shannon Packard	IM, Ba	2013	Grant Shouns	Fly, IM	2021	Asia Kozan	IM, Fly
2000	Girls Relays	200 MR, 200 FR	2015	Marc Morizono	200, 500	2021	Maggie McGuire	500, Ba
2000	Edmund Herlihy	500 MR, 200 FR	2015	Alexander Qu	Br	2021	Lindsay Ervin	50, 100
2000	Harris Radie	Ba	2015	Boys Relays	400 FR	2021	Teia Salvino	50, 100
2000	Jonathan Russell	100, 200	2015	Samantha Shelton	50, 100, 200,	2021	Isabella Abrajan	Fly
2000	Erika Figge	50	2010	Samanula Shellon	500, Fly	2021	Abby O'Sullivan	500
2001	Shannon Packard	Ba	2016	Isabelle Odgers	IM, Br	2021	Linda Yu	50
2001	Jaime Hosner	500	2016	Mackenzie Degn	50, 100	2021	Girls Relays	MR, 200 FR, 400 FR
2001	Girls Relays	200 FR, 400 FR	2016	Girls Relays	200 FR, 400 FR	2021	Jaden Ficklen	200 FR, 400 FR
2001	Edmund Herlihy	500 TK, 400 TK	2016	Grant Shoults	50, 100, 200,	2022	Tony Ju	200
2001	Harris Radie	IM, Ba	2010	Grant Shouns	500, Fly	2022	Keller Morgan	IM, Br
2001	Jonathan Russell	100, 200, Ba	2016	Marc Morizono	500, 119	2022	Humberto Najera	IM IM
2001	Boys Relays	400 FR	2016	Noah Brune	500	2022	Daniel Verdolaga	IM, Fly
2001	Stephanie Scott	Ba	2016	Boys Relays	200 MR, 400 FR	2022	Jerry Yan	Fly
2002	Sarah Hamilton	Br	2017	Samantha Shelton	200, 100, Ba	2022	Hunter Cehelnik	100
2002	Erika Figge	50, 100	2017	Anicka Delgado	50, Fly, 100	2022	Ramon Jiang	Ba
2002	Girls Relays	MR, 200, 400 FR	2017	Ella Ristic	200, 100, 500	2022	Boys Relays	MR, 200 FR, 400 FR
2002	Doug Ciolli	50, 100	2017	Isabelle Odgers	IM, Br	2022	Justin Kozan	200, Fly, 500
2002	Boys Relays	400 FR	2017	Mackenzie Degn	50, 100	2022	Macky Hodges	200, 50, 100,
2002	Erika Figge	50, 100	2017	Marriott Hoffmann	50, 100	2022	wacky Houges	Ba
2003	Stephanie Scott	IM, Ba	2017	Girls Relays	MR, 200 FR, 400 FR	2022	Abby O'Sullivan	200, 500
2003	Sarah Hamilton	Br	2017	AJ Rossman	50, Ba	2022	Teagan O'Dell	200, IM, 100,
2003	Devonie Migues	Ba	2017	Alexander Qu	Br	2022	reagan o Den	500, Ba
2003	Girls Relays	MR, 200 FR	2017	Kevin Tu	Ba	2022	Asia Kozan	IM, 500
2003	Doug Ciolli	50	2017	Boys Relays	MR, 400 FR	2022	Julia Stafford	IM
2003	Boys Relays	200 FR, 400 FR	2017	Noah Brune	500	2022	Teia Salvino	50, 100
2003	Devonie Migues	Ba	2018	AJ Rossman	Ba	2022	Lindsay Ervin	50, 100
2004	Devonie Migues  Devonie Migues	50, Ba	2018	Samantha Shelton	200, IM, 100	2022	Gracyn Aquino	50, 100
2005	Devonie Migues	Ba	2018	Ella Ristic	200, 100	2022	Isabella Abrajan	Fly
2006	Brett Chamberlain	500	2018	Mackenzie Degn	200, 500	2022	Chloe Stinson	Fly
2006	Girls Relays	200 FR	2018	Isabelle Odgers	IM, Br	2022	Linda Yu	100
2007	Meagan Brown	500 FK	2018	Anicka Delgado	50, Fly, 100	2022	Girls Relays	MR, 200 FR, 400 FR
2007	Rickey Wilson	Br	2018	Kimmy Woolfenden	30,11y, 100 Br	2022	Giris icinys	14IX, 200 FX, 400 FX
2007	MICKEY WISOII	Di	2010	remainly woonendell	ים			

# **Eagles Swimming All-Americans**



#### **Academic All-Americans**

		440	Juuomio mii miioi i	Julio	
1999	Natalie Hornak	2012	Alex Cook	2018	Hannah Ashbrook
2001	Lauren Edwards	2012	Megan Gehrich	2018	Amber Henmi
2001	Katy Kunkel	2012	Andrew Cusator	2018	Marriott Hoffmann
2002	Joaquin Pelaez	2012	Jacob Enriquez	2018	Caroline Needell
2002	Jessica Ahlering	2012	Kyle Olson	2018	Isabelle Odgers
2002	Kristina Kunkel	2013	Jill Kennedy	2018	Samantha Shelton
2002	Nicole Loftus	2013	Alex Czaja	2018	Joelle Weltner
2002	Darcy Mulhaupt	2013	Riley Smith	2019	Haley Calaiacovo
2003	Doug Ciolli	2013	Max Walsh	2019	Caitlin Caruso
2004	Ryan Archdeacon	2014	Kacey Avalos	2019	Miranda Renner
2004	Satoshi Kido	2014	Kelli Baumgardner	2019	Kimmy Woolfenden
2004	Brittany Hosner	2014	Lizzie Devitt	2019	Noah Brune
2005	Michael Connor	2014	Haley Wan	2019	Carson Ferrara
2005	Mary Cousineau	2014	Annie Whelan	2019	Jack Forsythe
2005	Kristin Palase	2014	James Betz	2019	Nicholas Leavell
2005	Cristina Pelaez	2014	Axel Reed	2019	David Pearson
2006	Trudy Chancellor	2015	Peggy Goonan	2019	Kevin Tu
2006	Kathryn Leahy	2015	Bruno Giacobbe	2020	Junie Carlos
2006	Katie Whichard	2015	Scott Reese	2020	Anicka Delgado
2007	Mark Connor	2016	Emily Boggess	2020	Kayla Haigh
2007	Stephanie Lavayen	2016	Kristi Fecarotta	2020	Karen Najera
2007	Amanda Nauman	2016	Maureen McShane	2020	Josette Odgers
2008	Kacey Anderson	2016	Elizabeth Morris	2020	Natalie Oien
2008	Mackenzie Maurer	2016	Sarah Niemi	2020	Ella Ristic
2008	Amy Miller	2016	Austin Clark	2020	Mia Ristic
2009	Alex Worthen	2016	Marc Morizono	2020	Sophia Tiu
2009	Paul Connor	2016	Grant Shoults	2020	Allen Lu
2009	Mark Reese	2016	Gregor Yacoubian	2020	Michael Maurer
2009	Robert Tungate	2017	Grace Dawson	2020	Killian McShane
2010	Alex Delaney	2017	Jeni Griffin	2021	Connor Cohen
2010	Samantha Goff	2017	Paige Gohr	2021	Miles Fujimoto
2010	Dante Luke	2017	Allison Plamondon	2021	Kambiz Shoaei
2010	Kassandra Smith	2017	Evan Czaja	2021	Andrea Smith
2010	Sarah Tennis	2017	Daniel Fang	2021	Mary Kate Tracy
2010	Mollie Touve	2017	Kyle Monteleone	2022	Isabella Abrajan
2010	Bailey Wilson	2017	Alexander Qu	2022	Lindsay Ervin
2010	-	2017	Kaikea Wilinski	2022	Leila Kezelman
2010		2018	Cody Henmi	2022	Justina Kozan
2011	Shannon Mack	2018	Jackson Odgers	2022	Julia Stafford
2011	John Morin	2018	AJ Rossman	2022	Ian Asincion-Duong
2012	Lauren Azarvand				

Swimmers are selected as All-Americans if they achieve an All-American time standard and are among the top 100 in the United States in their event.

Athletes are selected as Academic All-Americans if they achieve a 3.75 cumulative GPA, are a senior, and have a varsity letter. Selection by the NISCA.





## **Junior Varsity School Records**

	Girls Junior Varsity		
200 Medley Relay	Zoe Le, Brooke Etter, Leah Healy, Morgan Hoppe	1:51.52	2022
200 Freestyle	Haasini Prabhakar	1:55.92	2022
100 Individual Medley	Morgan Hoppe	1:02.21	2022
200 Individual Medley	Caitlin Caruso	2:10.40	2018
50 Freestyle	Morgan Hoppe	:24.46	2022
50 Butterfly	Haasini Prabhakar	:26.82	2022
100 Butterfly	Haasini Prabhakar	:57.07	2022
100 Freestyle	Morgan Hoppe	:53.11	2022
500 Freestyle	Caroline Needell	5:14.17	2015
200 Freestyle Relay	Morgan Hoppe, Ellie Davis, Haasini Prabhakar, Kaitlyn Kreb	1:38.71	2022
50 Backstroke	Zoe Le	:27.96	2022
100 Backstroke	Leah Healy	:59.21	2022
50 Breaststroke	Caitlin Caruso	:31.39	2018
100 Breaststroke	Caitlin Caruso	1:06.30	2018
400 Freestyle Relay	Addie Matthews, Kaitlyn Kreb, Ellie Davis, Haasini Prabhakar	3:41.02	2022
	Boys Junior Varsity		
200 Medley Relay	Boys Junior Varsity  David Bao, Dylan Radovic,  Spencer Lupin, Sam Slobodien	1:42.16	2014
200 Medley Relay 200 Freestyle	David Bao, Dylan Radovic,	1:42.16 1:46.40	2014
	David Bao, Dylan Radovic, Spencer Lupin, Sam Slobodien		
200 Freestyle	David Bao, Dylan Radovic, Spencer Lupin, Sam Slobodien Nicholas Burke	1:46.40	2021
200 Freestyle 100 Individual Medley	David Bao, Dylan Radovic, Spencer Lupin, Sam Slobodien Nicholas Burke Mark Zakrzewski	1:46.40 1:02.26	2021 1996
200 Freestyle 100 Individual Medley 200 Individual Medley	David Bao, Dylan Radovic, Spencer Lupin, Sam Slobodien Nicholas Burke Mark Zakrzewski Andrew Douglas	1:46.40 1:02.26 2:02.74	2021 1996 2021
200 Freestyle 100 Individual Medley 200 Individual Medley 50 Freestyle	David Bao, Dylan Radovic, Spencer Lupin, Sam Slobodien Nicholas Burke Mark Zakrzewski Andrew Douglas Connor Cohen	1:46.40 1:02.26 2:02.74 :21.87	2021 1996 2021 2021
200 Freestyle 100 Individual Medley 200 Individual Medley 50 Freestyle 50 Butterfly	David Bao, Dylan Radovic, Spencer Lupin, Sam Slobodien Nicholas Burke Mark Zakrzewski Andrew Douglas Connor Cohen Holden Levine	1:46.40 1:02.26 2:02.74 :21.87 :24.88	2021 1996 2021 2021 2022
200 Freestyle 100 Individual Medley 200 Individual Medley 50 Freestyle 50 Butterfly 100 Butterfly	David Bao, Dylan Radovic, Spencer Lupin, Sam Slobodien Nicholas Burke Mark Zakrzewski Andrew Douglas Connor Cohen Holden Levine Nicholas Burke	1:46.40 1:02.26 2:02.74 :21.87 :24.88 :53.93	2021 1996 2021 2021 2022 2021
200 Freestyle 100 Individual Medley 200 Individual Medley 50 Freestyle 50 Butterfly 100 Butterfly 100 Freestyle	David Bao, Dylan Radovic, Spencer Lupin, Sam Slobodien  Nicholas Burke  Mark Zakrzewski  Andrew Douglas  Connor Cohen  Holden Levine  Nicholas Burke  Angel Sanchez	1:46.40 1:02.26 2:02.74 :21.87 :24.88 :53.93 :48.85	2021 1996 2021 2021 2022 2021 2018
200 Freestyle 100 Individual Medley 200 Individual Medley 50 Freestyle 50 Butterfly 100 Butterfly 100 Freestyle 500 Freestyle	David Bao, Dylan Radovic, Spencer Lupin, Sam Slobodien  Nicholas Burke  Mark Zakrzewski  Andrew Douglas  Connor Cohen  Holden Levine  Nicholas Burke  Angel Sanchez  Harry Needell  Spencer Lupin, Bruno Giacobbe,	1:46.40 1:02.26 2:02.74 :21.87 :24.88 :53.93 :48.85 4:48.58	2021 1996 2021 2021 2022 2021 2018 2019
200 Freestyle 100 Individual Medley 200 Individual Medley 50 Freestyle 50 Butterfly 100 Butterfly 100 Freestyle 500 Freestyle 200 Freestyle Relay	David Bao, Dylan Radovic, Spencer Lupin, Sam Slobodien  Nicholas Burke  Mark Zakrzewski  Andrew Douglas  Connor Cohen  Holden Levine  Nicholas Burke  Angel Sanchez  Harry Needell  Spencer Lupin, Bruno Giacobbe, Jack Garcia, Sam Slobodien	1:46.40 1:02.26 2:02.74 :21.87 :24.88 :53.93 :48.85 4:48.58 1:30.65	2021 1996 2021 2021 2022 2021 2018 2019 2014
200 Freestyle 100 Individual Medley 200 Individual Medley 50 Freestyle 50 Butterfly 100 Butterfly 100 Freestyle 500 Freestyle 200 Freestyle Relay	David Bao, Dylan Radovic, Spencer Lupin, Sam Slobodien  Nicholas Burke  Mark Zakrzewski  Andrew Douglas  Connor Cohen  Holden Levine  Nicholas Burke  Angel Sanchez  Harry Needell  Spencer Lupin, Bruno Giacobbe, Jack Garcia, Sam Slobodien  Dean Fujimoto	1:46.40 1:02.26 2:02.74 :21.87 :24.88 :53.93 :48.85 4:48.58 1:30.65	2021 1996 2021 2021 2022 2021 2018 2019 2014
200 Freestyle 100 Individual Medley 200 Individual Medley 50 Freestyle 50 Butterfly 100 Butterfly 100 Freestyle 500 Freestyle 200 Freestyle Relay 50 Backstroke 100 Backstroke	David Bao, Dylan Radovic, Spencer Lupin, Sam Slobodien  Nicholas Burke  Mark Zakrzewski  Andrew Douglas  Connor Cohen  Holden Levine  Nicholas Burke  Angel Sanchez  Harry Needell  Spencer Lupin, Bruno Giacobbe, Jack Garcia, Sam Slobodien  Dean Fujimoto	1:46.40 1:02.26 2:02.74 :21.87 :24.88 :53.93 :48.85 4:48.58 1:30.65 :25.28 :55.70	2021 1996 2021 2021 2022 2021 2018 2019 2014 2022 2021

# **Open School Records**



	Girls Open		
200 Medley Relay	May Li, Elizabeth Morris, Hannah Johnston, Fiona Goh	2:00.88	2013
200 Freestyle	Natalie Tuerk	2:00.46	2016
100 Individual Medley	Kristine Liao	1:04.90	2014
50 Freestyle	Delaney Mazelin	:25.78	2015
50 Butterfly	Anna Krishnan	:28.74	2021
100 Freestyle	Natalie Tuerk	:55.81	2016
200 Freestyle Relay	Alexa Hines, Nisha Goddard, Kristine Liao, Riley Cunningham	1:46.98	2014
50 Backstroke	May Li	:29.90	2013
50 Breaststroke	Elizabeth Morris	:33.95	2013
400 Freestyle Relay	Renee Gentry, Alexa Hines, Delaney Mazelin, Riley Cunningham	3:50.52	2014
	Boys Open		
200 Medley Relay	Alessandro Ostergaard, Jake Glassman, Joe Romo, Patrick McGowan	1:50.20	2018
200 Freestyle	Adam Engelke	1:53.75	2016
100 Individual Medley	Evan Bueras	:58.99	2022
50 Freestyle	Brian Hastings	:23.83	2010
50 Butterfly	Evan Bueras	:24.32	2022
100 Freestyle	Jacob Wright	:51.92	2015
200 Freestyle Relay	Sam Slobodien, Bruno Giacobbe, Andrew Pahl, Jack Garcia	1:36.35	2013
50 Backstroke	Evan Bueras	:26.36	2022
50 Breaststroke	Ryan McClintick	:30.30	2021
400 Freestyle Relay	Sam Slobodien, Bruno Giacobbe, Austin Clark, Jack Garcia	3:36.70	2013

# **Eagles Boys Junior Varsity**





NAME	CLASS	HEIGHT	<b>EVENTS</b>
Trent Coulston	Senior	5'10"	Sprints, Breaststroke
Diego Dilao	Senior	5'8"	Breaststroke, IM
Ryan McClintick	Senior	5'9"	Breaststroke, IM
Eugenio Navarro	Senior	5'7"	Butterfly, Distance
Tyler Ringhofer	Senior	6'0"	Breaststroke, IM
Arman Sarrafi	Senior	5'7"	Sprints, Butterfly
Andrew Smet	Senior	5'9"	Breaststroke, Sprints
Tyler Davis	Junior	6'2"	Sprints, Backstroke
Max Ellis	Junior	6'2"	Sprints, Butterfly
Miller Redfern	Junior	6'2"	Backstroke, Sprints
Evan Bueras	Sophomore	5'9"	Backstroke, Butterfly
William Jung	Sophomore	5'10"	Breaststroke, Sprints
Jackson Nigro	Sophomore	5'7"	Sprints, Distance
James Zhou	Sophomore	5'7"	Breaststroke, IM
Chris Allen	Freshman	5'8"	Distance, Sprints
Drew Calhoun	Freshman	5'10"	Distance, Sprints
Parker Coombs	Freshman	5'5"	Breaststroke, Butterfly
Adam Cuthbert	Freshman	5'8"	Breaststroke, IM
Young Zhang	Freshman	5'11"	Distance, Sprints

### **Boys JV and F/S Preview**



Sweeping all three levels at the Trinity League championships is an exceedingly rare occurrence. In 2022, SMCHS took all three levels on the Boys side—the only school in Trinity League history to do so. Can 2023 see a repeat of this feat? Only time will tell.

The seniors begin with **Trent Coulston**. Trent has been a fixture with SM swimming and anchors the sprinting corps for the team with his 23 in the 50 free. Diego Dilao set the school record in the JV 50 and 100 breast last year and re-took his league record in the 100 breast as well. Darius Mahjoob is a future Ivy-leaguer and a current backstroke and freestyle specialist. Ryan Mc-Clintick brings polo sprinter speed to the team, but his specialty is the breaststroke. Eugenio Navarro is Santa Margarita swimming personified and will be missed as a member of the swimming team family when he graduates. Tyler Ringhofer returns to the team this year and can set team and league records in the 200 IM and breaststroke. Arman Sarrafi returns to SM for his senior year and is welcomed back onto the swim team to add sprinting speed. Andrew Smet quietly improves each year and has made himself into a league-finalist breaststroke swimmer.

Junior Jackson Campopiano brings athleticism to the team in his first year with SM swimming. Tyler Davis brings tremendous freestyle speed to the team, but his strong character and integrity means the most to the coaches. Max Ellis arrives from Woodbridge HS and the polo program to add his strength and sprint speed to the Eagles. Miller Redfern has taken gigantic strides in his swimming and rocked a 23 in the 50 freestyle last year at league finals. Cooper West has decided he wants to focus on swimming and is seeing improvements in his technique.

Sophomore **Abanoub Abdelmalek** is a team leader with his swimming skills and lead-by-example attitude. **Evan Bueras** had a spectacular first year setting school records in the Open back, IM, and fly and now looks to repeat his feats on JV. **Andrew Curtis'** positivity and hustle make him a great member of SM swimming. **Aron Farkas** quietly approaches his swimming and is a valued member of the team. **James Grayce** discovered backstroke as his super power and looks to improve even more in 2023. **Christian Harter** is passionate about im-

proving his technique and can break the magic 2:00 barrier in the 200 free. Colby Hoff joins the swim team for the first time and will lend his skills in the free and fly. William Jung is newly arrived from Korea and possesses a CIF-quality breaststroke and is an emerging sprinter. Hayden Mansoury has developed his talent in the breaststroke and backstroke. John Martinez transfers in from San Clemente HS and adds pure speed in the freestyle sprints. Joey Miller has mastered butterfly and works extremely hard in the weight room. Reagan Murray is a teammate that everyone looks up to and whose presence on the team makes the team better. Jackson Nigro dropped a staggering 45 seconds in his 500 freestyle and is one of the most improved swimmers in SM history, just missing CIF consideration in the 500. Marek Seablom-Michel is a weight room warrior and an ace in freestyle. James Zhou won the league title in the 50 breast on Open in '22 and now challenges on JV.

The freshman class has some serious skills and a bright future. Chris Allen will challenge for the league titles in the middle distance freestyle events. Harrison Beck wants to show his speed beyond his playing time in water polo. Drew Calhoun's 1:55 in the 200 free is just demonstrating the beginning of his swimming potential. Parker Coombs brings years of experience from the Mission Viejo Nadadores to freestyle, IM, and breaststroke at SM. Adam Cuthbert is seeing mega time drops in all of his races, especially in breast, IM, and free. Sam Fallahi joins Eagle swimming to see where his swimming talents will take him. Hayden "Jet" Kent has a major upside in freestyle sprinting that can take him far in water polo. Luke Lagumbay owns raw speed in the freestyle events and can make league finals. Cassius Rosaler is already looking forward to the Trinity League championships when he can showcase his talents. Young Zhang already is a great freestyler in all distances and will be twice the swimmer at league finals.









NAME	CLASS	HEIGHT	EVENTS
Davius Mahinah	Senior	6'0"	Paralestrales Engastrela
Darius Mahjoob			Backstroke, Freestyle
Jackson Campopiano	Junior	5'8"	Sprints, Butterfly
Cooper West	Junior	5'11"	Freestyle, Backstroke
Abanoub Abdelmalek	Sophomore	5'5"	Freestyle, Breaststroke
Andrew Curtis	Sophomore	5'8"	Breaststroke, Freestyle
Aron Farkas	Sophomore	5'7"	Freestyle, Butterfly
James Grayce	Sophomore	5'10"	Freestyle, Backstroke
Christian Harter	Sophomore	5'6"	Sprints, Butterfly
Colby Hoff	Sophomore	5'9"	Sprints, Backstroke
Hayden Mansoury	Sophomore	6'2"	Freestyle, Breaststroke
John Martinez	Sophomore	5'8"	Sprints, Butterfly
Joey Miller	Sophomore	5'9"	Butterfly, Sprints
Reagan Murray	Sophomore	5'10"	Freestyle, Backstroke
Marek Seablom-Michel	Sophomore	5'11"	Backstroke, Freestyle
Harrison Beck	Freshman	5'11"	Sprints, Backstroke
Sam Fallahi	Freshman	6'0"	Freestyle, Breaststroke
Hayden Kent	Freshman	5'7"	Sprints, Butterfly
Luke Lagumbay	Freshman	5'6"	Breaststroke, Sprints
Cassius Rosaler	Freshman	5'7"	Sprints, Butterfly
Zakari Huey-Nazareno	Freshman	5′3″	Backstroke/Butterfly"

# **Eagles Girls Junior Varsity**





NAME	CLASS	HEIGHT	EVENTS
Jasmine Allen	Senior	5'4"	Distance, Butterfly
Kassidy Goddard	Senior	5'5"	Backstroke, Sprints
Emma Tijanich	Junior	5'5"	Butterfly, Breaststroke
Dolma Arow	Sophomore	5'9"	Backstroke, Breaststroke
Jamie Ciborowski	Sophomore	5'5"	Sprints, Backstroke
Emma Gomez	Sophomore	5'6"	Backstroke, Butterfly
Danielle Gorrell	Sophomore	5'6"	Breaststroke, IM
Addison Matthews	Sophomore	5'6"	Sprints, Butterfly
Jolyn Zheng	Sophomore	5'6"	Sprints, Butterfly
Megan Zimmerman	Sophomore	5'6"	Distance, Breaststroke
Hannah Campbell	Freshman	5'8"	Sprints, Backstroke
Emerson Kavelaars-Eakins	Freshman	5'7"	Backstroke, IM
Angela Lim	Freshman	5'10"	Butterfly, Sprints
Reese Salazar	Freshman	5'8"	Distance, Sprints
Kathy Yu	Freshman	5'7"	Butterfly, Backstroke

### **Girls JV and F/S Preview**

After completing dominant runs at Trinity League finals last season, what has the 2023 season in store for an encore? The Girls Open and Junior Varsity were named Trinity league champs after scoring 612 and 695 points at league finals, respectively. The 2023 team has intriguing talent and the capability of repeating as league champions.

There are four seniors in the program looking to complete their four years with Eagles swimming. **Jasmine Allen** had two, top-four finishes in the distance freestyles at league finals last season. **Isabella DeSanto** has been a dedicated member of the swim team and her dedication and hard work will result in a senior year with style. **Kassidy Goddard** had a PR in the 100 back at league finals—1:02.24—that ranks in the top 50 all-time in SM history. **Avery Plum** owns a sprint freestyle and breaststroke that will qualify for league finals in her senior year.

The junior class starts with **Emma Duffy**. Emma is in her first year with Eagle swimming and looks to make a contribution in freestyle and backstroke. Star water polo player **Hannah McClaskey** joins the swim team after transferring in from San Juan Hills High School this year. **Katie Pfeiffer** has talents in butterfly and breaststroke (and baking) making the top 6 in each event at league finals. **Bianca Temesvary** is another water polo starter who had impressive breaststroke and freestyle sprint times in 2022. **Emma Tijanich** moves up to JV after league-title winning 2022 on the Open team.

Sophomore **Dolma Arow** makes the step up to JV and is a league threat in the breaststroke and backstroke. Jamie Ciborowski had a dominant 2022 season sweeping the 200 and 100 freestyles at the Trinity League championships. Sofia Franco's hard work paid off last season with two, top-5 finals swims at league in the 100 IM and the 50 fly. Emma Gomez has set her sights on getting a CIF time in the backstroke and fly after posting a 1:02.47 in the back in 2022. Danielle Gorrell achieved PR's in all of her swims last year and is hungry to drop more time in the fly and breast. Brooke Kaltenbach placed 3rd and 4th respectively in the 50 and 200 freestyles scoring big points for toward the team championship. Matthews is in striking range of CIF times in the 500 free, the 100 fly, and the freestyle sprints and wants that gold cap. Keira Mayes was a championship finalist at league last year in the 100 freestyle and is improving with every practice. **Makena Moore** never missed a weightlifting practice and it paid off with a 3<sup>rd</sup> place finish at league in the 50 fly and 6<sup>th</sup> place in the 100 IM. **Sophia Popejoy** brings power from water polo to the freestyle sprints and fly. **Lucy Stiles** possesses talent in the water and talent on the stage as a member of Talon Theater—a true team player. Transfer **Jolyn Zheng** owns blazing speed in the sprints (:24.80 in the 50 free) and has the potential to be a CIF contender. **Megan Zimmerman** is all heart when she trains and races and set PR's last year in the 500 free after asking to swim in the distance lane all season.

A super talented freshman class begins with Hannah Campbell. Hannah not only has the skills to win individual JV league titles but the ability to qualify for CIF in multiple freestyle events. Eusmary Cisneros brings tremendous enthusiasm to the team and is ready to swim. Samantha Elizarraraz is new to the sport but has a positive attitude that will lead to much improvement. Gianna Fortezzo brings experience swimming for Eastside Swim Club and has range to swim all of the high school swim events. Alea Gauthier's athleticism through cheer lends itself to the sprint free and back events. Estelle Karaba has pure freestyle sprinting speed to win a league title. Emerson Kavelaars-Eakins is a rapidly improving sprinter (:26.38 in the 50 free) and a 1:03.69 backstroke swimmer in range of CIF times. Angela Lim is a powerful sprinter and butterfly with talent to qualify for CIF. Laura Liu swam for Evolution Racing Club and has the versatility to swim all strokes. Kylie McInnes is focused on giving her best each and every practice, which will lead to big time improvements. Reese Salazar is currently seeing time drops in the mid-to-distance freestyle events that will challenge for a league title. Emma Wu starts her Eagle swimming career with gusto. Eva Yang has the versatility to swim all strokes in all events. Kathy Yu is a sub-minute 100 freestyler (:59.59) and a league and CIF consideration contending 100 backstroke (1:03.65).



# **Eagles Girls Open**





NAME	CLASS	HEIGHT	EVENTS
Isabella DeSanto	Senior	5'4"	Breaststroke, Freestyle
Avery Plum	Senior	5'6"	Sprints, Breaststroke
Emma Duffy	Junior	5'4"	Freestyle, Backstroke
Hannah McClaskey	Junior	5'10"	Sprints, Breaststroke
Katie Pfeiffer	Junior	5'7"	Butterfly, IM
Bianca Temesvary	Junior	5'6"	Sprints, Breaststroke
Sofia Franco	Sophomore	5'3"	Freestyle, Backstroke
Brooke Kaltenbach	Sophomore	5'3"	Freestyle, Breaststroke
Keira Mayes	Sophomore	5'4"	Freestyle, Backstroke
Makena Moore	Sophomore	5'4"	Freestyle, Butterfly
Sophia Popejoy	Sophomore	5'8"	Sprints, Butterfly
Lucy Stiles	Sophomore	5'7"	Backstroke, Freestyle
<b>Eusmary Cisneros</b>	Freshman	5'1"	Freestyle, Backstroke
Samantha Elizarraraz	Freshman	5'6"	Freestyle, Butterfly
Gianna Fortezzo	Freshman	5'3"	Freestyle, Butterfly
Alea Gauthier	Freshman	5'6"	Backstroke, Freestyle
Estelle Karaba	Freshman	5'6"	Sprints, Breaststroke
Laura Liu	Freshman	5'4"	Freestyle, Breaststroke
Kylie McInnes	Freshman	5'0"	Freestyle, Backstroke
Emma Wu	Freshman	5'3"	Freestyle, Breaststroke
Eva Yang	Freshman	5'6"	Butterfly, Backstroke



### **All-Time Records**

### **Girls Varsity**

### **Boys Varsity**

Year	Record	Coach	League	CIF (div.)	Year	Record	Coach	League	CIF (div.)
1993	(1-8)	Geoff Marcoux	5th	7th (II)	1993	(1-8)	Geoff Marcoux	5th	30th (II)
1994	(9-1-1)	Rick Rowland	2nd	3rd (II)	1994	(5-6)	Rick Rowland	4th	6th (I)
1995	(8-2)	Rick Rowland	3rd	19th (I)	1995	(4-6)	Rick Rowland	5th	11th (I)
1996	(5-6)	Rick Rowland	4th	23rd (I)	1996	(10-1)	Rick Rowland	2nd	2nd (I)
1997	(7-5)	Rick Rowland	2nd	11th (I)	1997	(9-3)	Rick Rowland	2nd	2nd (I)
1998	(7-5)	Rich Blanc	2nd	9th (I)	1998	(9-3)	Rick Rowland	2nd	3rd (I)
1999	(10-3)	Rich and Ron Blanc	2nd	7th (I)	1999	(5-7-1)	Rich and Ron Blanc	5th	11th (I)
2000	(11-0)	Rich and Ron Blanc	Champs	Champs (II)	2000	(8-3)	Rich and Ron Blanc	Champs	3rd (I)
2001	(8-1)	Rich and Ron Blanc	Champs	5th (I)	2001	(8-1)	Rich and Ron Blanc	Champs	2nd (I)
2002	(9-0)	Rich and Ron Blanc	Champs	2nd (I)	2002	(7-2)	Rich and Ron Blanc	2nd	8th (I)
2003	(7-2)	Rich and Ron Blanc	Champs	3rd (I)	2003	(6-3)	Rich and Ron Blanc	2nd	9th (I)
2004	(9-1-1)	Rich and Ron Blanc	Champs	15th (I)	2004	(6-4-1)	Rich and Ron Blanc	2nd	42nd (I)
2005	(9-2)	Rich and Ron Blanc	Champs	6th (I)	2005	(9-2)	Rich and Ron Blanc	Champs	31st (I)
2006	(7-1)	Rich and Ron Blanc	Champs	2nd (I)	2006	(5-3)	Rich and Ron Blanc	Champs	14th(I)
2007	(8-1)	Rich and Ron Blanc	Champs	16th (I)	2007	(5-4)	Rich and Ron Blanc	Champs	18th (I)
2008	(7-3)	Rich and Ron Blanc	Champs	9th (I)	2008	(7-3)	Rich and Ron Blanc	Champs	20th (I)
2009	(6-2)	Rich and Ron Blanc	Champs	15th (I)	2009	(6-2)	Rich and Ron Blanc	Champs	17th (I)
2010	(6-2)	Rich and Ron Blanc	Champs	14th (I)	2010	(5-3)	Rich and Ron Blanc	2nd	33rd (I)
2011	(7-1)	Rich and Ron Blanc	Champs	5th (I)	2011	(8-0)	Rich and Ron Blanc	Champs	46th (I)
2012	(8-0)	Rich and Ron Blanc	Champs	3rd (I)	2012	(6-2)	Rich and Ron Blanc	2nd	39th (I)
2013	(8-0)	Rich and Ron Blanc	Champs	3rd (I)	2013	(8-0)	Rich and Ron Blanc	Champs	21st (I)
2014	(7-0)	Rich and Ron Blanc	Champs	Champs (I)	2014	(7-0)	Rich and Ron Blanc	Champs	16th (I)
2015	(6-0)	Rich and Ron Blanc	Champs	Champs (I)	2015	(6-1)	Rich and Ron Blanc	2nd	6th (I)
2016	(6-0)	Rich and Ron Blanc	Champs	Champs (I)	2016	(6-0-1)	Rich and Ron Blanc	2nd	3rd (I)
2017	(6-0)	Rich and Ron Blanc	Champs	Champs (I)	2017	(6-1)	Rich and Ron Blanc	2nd	5th (I)
2018	(6-0)	Rich and Ron Blanc	Champs	Champs (I)	2018	(5-2)	Rich and Ron Blanc	Champs	8th (I)
2019	(6-0)	Rich and Ron Blanc	Champs	Champs (I)	2019	(6-1)	Rich and Ron Blanc	Champs	2nd (I)
2020	(1-0)	Rich and Ron Blanc	NA	NA	2020	(0-1)	Rich and Ron Blanc	NA	NA
2021	(5-0)	Rich and Ron Blanc	Champs	Champs (I)	2021	(5-1)	Rich and Ron Blanc	Champs	Champs (I)
2022	(6-0)	Rich and Ron Blanc	Champs	Champs (I)	2022	(7-0)	Rich and Ron Blanc	Champs	Champs (I)

### **Girls Junior Varsity**

### **Boys Junior Varsity**

ear	Record	Coach	League		Year	Year Record	Year Record Coach
	(0-5)	Geoff Marcoux	4th		1993		
4	(6-2)	Tom Krucli	2nd	1994		( /	()
995	(9-1)	Dan Flynn	2nd	1995		(5-5)	• •
1996	(8-3)	Rich and Ron Blanc	2nd	1996		(7-4)	` '
1997	(8-3-1)	Rich and Ron Blanc	3rd	1997		(8-4)	* *
998	(7-5)	Ron Blanc	3rd	1998		(4-8)	. ,
1999	(12-1)	Renee Blanc	2nd	1999	(	(6-7)	(6-7) Mike Woods
2000	(10-1)	Renee Blanc	Champs	2000	(9-2)		Mike Woods
2001	(9-0)	Renee Blanc	Champs	2001	(8-1)		Jeff Heeren
2002	(9-0)	Renee Blanc	Champs	2002	(6-3)		Jeff Heeren
2003	(9-0)	Renee Blanc	Champs	2003	(8-1)		Kevin Ricks
2004	(10-1)	Renee Blanc	Champs	2004	(8-3)		Justin Willner
2005	(8-2)	Renee Blanc	Champs	2005	(9-1)		Kevin Ricks
2006	(5-3)	Renee Blanc	Champs	2006	(5-3)		Shaun Souza
2007	(7-2)	Renee Blanc	Champs	2007	(7-2)		Shaun Souza
2008	(9-1)	Renee Blanc	Champs	2008	(7-3)		Shaun Souza
2009	(8-1)	Renee Blanc	Champs	2009	(8-1)		Shaun Souza
2010	(7-1)	Renee Blanc	Champs	2010	(6-2)		Shaun Souza
2011	(8-0)	Renee Blanc	Champs	2011	(8-0)		Shaun Souza
2012	(8-0)	Renee Blanc	Champs	2012	(8-0)		Tim Renden
2013	(8-0)	Renee Blanc	Champs	2013	(7-1)		Brian Weathersby
2014	(7-0)	Renee Blanc	Champs	2014	(7-0)		Brian Weathersby
2015	(6-0)	Renee Blanc	Champs	2015	(6-1)		Brian Weathersby
2016	(6-0)	Renee Blanc	Champs	2016	(6-1)		Brian Weathersby
2017	(5-1)	Renee Blanc-Supernaw	Champs	2017	(5-2)		Brian Weathersby
2018	(6-0)	Renee Blanc-Supernaw	Champs	2018	(6-1)		Kristen Zepeda
2019	(6-0)	Renee Blanc-Supernaw	Champs	2019	(6-1)		Kristen Zepeda
2020	(1-0)	Renee Blanc-Supernaw	NA	2020	(0-1)		Kristen Zepeda
2021	(6-0)	Renee Blanc-Supernaw	Champs	2021	(5-1-1)		Kristen Zepeda
2022	(6-0)	Renee Blanc-Supernaw	Champs	2022	(6-1)		Kristen Zepeda  Kristen Zepeda
.022	(0-0)	Rence Diane-Supernaw	Champs	2022	(0-1)		Klisicii Zepeda

### **All-Time Records**



### Girls Open

### **Boys Open**

Year	Record	Record Coach League		Year	Record	Coach	League	
1993	(1-7)	Geoff Marcoux	5th	1993	(0-3)	Geoff Marcoux	2nd	
1994	(6-4)	Tom Krucli	4th	1994	(3-8)	Tom Krucli	7th	
1995	(4-1)	Mike Stachowski	3rd	1995	(1-4)	Mike Stachowski	5th	
1996	(4-2)	Rich and Ron Blanc	2nd	1996	(5-2)	Rich and Ron Blanc	3rd	
1997	(9-2-1)	Tyson Thomas	2nd	1997	(4-1)	Tyson Thomas	3rd	
1998	(6-2)	Renee Blanc	3rd	1998	(3-2)	Tyson Thomas	3rd	
1999	(9-1)	Christine Barker	2nd	1999	(2-3)	Scott Taylor	4th	
2000	(6-2)	Christine Barker	Champs	2000	NA	NA	NA	
2001	(5-0)	Laurie Egus	Champs	2001	NA	NA	NA	
2002	(5-1)	Laurie Egus	2nd	2002	(0-1)	Jeff Heeren	2nd	
2003	(6-2)	Laurie Egus	Champs	2003	(1-0)	Justin Willner	2nd	
2004	(8-0)	Jen Gonzalez	Champs	2004	(0-1)	Nicole Loftus	Champs	
2005	(8-0)	Alicia Sayles	Champs	2005	(3-1)	Shaun Souza	Champs	
2006	(6-2)	Alicia Sayles	Champs	2006	(5-1)	Clare Peyrebrune	Champs	
2007	(9-0)	Alicia Sayles	Champs	2007	(6-1)	Clare Peyrebrune	Champs	
2008	(10-0)	Alicia Sayles	Champs	2008	(7-2)	Clare Peyrebrune	2nd	
2009	(8-1)	Alicia Sayles	Champs	2009	(6-2)	Clare Peyrebrune	Champs	
2010	(8-0)	Alicia Sayles	Champs	2010	(7-1)	Tim Renden	Champs	
2011	(8-0)	Alicia Sayles	2nd	2011	(8-0)	Tim Renden	Champs	
2012	(8-0)	Dana Reyes	2nd	2012	(7-1)	Alicia Sayles	Champs	
2013	(8-0)	Kellie Fecarotta	Champs	2013	(8-0)	Alicia Sayles	Champs	
2014	(7-0)	Kellie Fecarotta	Champs	2014	(6-1)	Brendan Barrow	2nd	
2015	(6-0)	Taylor Blanc	Champs	2015	(5-2)	Olivia Romo	2nd	
2016	(6-0)	Taylor Blanc	Champs	2016	(5-2)	Olivia Romo	2nd	
2017	(6-0)	Taylor Blanc	Champs	2017	(5-2)	Dinara Shalhoup	2nd	
2018	(6-0)	Taylor Blanc	Champs	2018	(5-2)	Olivia Romo	Champs	
2019	(6-0)	Jennifer Abalos	Champs	2019	(6-1)	Joel Yamasaki	Champs	
2020	(1-0)	Jennifer Abalos	NA	2020	(0-1)	Joel Yamasaki	NA	
2021	(6-0)	Jennifer Abalos	Champs	2021	(5-2)	Joel Yamasaki	2nd	
2022	(6-0)	Olivia Romo-Slobodien	Champs	2022	(7-0)	Joel Yamasaki	Champs	



This is what it means to be a member of the Eagle swimming and diving family.

## **Trinity League Records**

Varsit	y Girls						Varsity Boys	
Hodges, Stafford, Stinson, Aquino	SMCHS	1:42.88	2022	200 Medley Relay	1:34.51	2022	Nugent, Wu, Yan, Xing	SMCHS
Macky Hodges	SMCHS	1:46.48	2022	200 Freestyle	1:39.35	2022	Jaden Ficklen	SMCHS
Justina Kozan	SMCHS	1:58.32	2021	200 Individual Medley	1:48.98	2015	Grant Shoults	SMCHS
Kaitlyn Albertoli	JSHS	:22.71	2014	50 Freestyle	:20.53	2019	Christian Martinez	SHS
Justina Kozan	SMCHS	:53.23	2021	100 Butterfly	:48.73	2022	Daniel Verdolaga	SMCHS
Lindsay Ervin	SMCHS	:49.48	2022	100 Freestyle	:44.80	2016	Grant Shoults	<b>SMCHS</b>
Stephanie Su	MDHS	4:49.53	2018	500 Freestyle	4:27.62	2014	Jerad Kaskawal	SHS
Aquino, Salvino, Ervin, Hodges	SMCHS	1:32.12	2022	200 Freestyle Relay	1:23.22	2022	Yan, Cehelnik, Ju, Jiang	SMCHS
Macky Hodges	SMCHS	:53.76	2022	100 Backstroke	:49.57	2022	Ramon Jiang	SMCHS
Isabelle Odgers	SMCHS	1:01.82	2018	100 Breaststroke	:56.33	2022	Keller Morgan	SMCHS
Hodges, Salvino, Yu, J. Kozan	SMCHS	3:24.15	2021	400 Freestyle Relay	3:04.21	2022	Cehelnik, Verdolaga, Cai, Ju	SMCHS
Izzy Choquehuanca	SMCHS	549.40	2011	Diving	588.30	2000	Michael Hilde	SHS
Junior Va	rsitv Gir	'ls				lı	inior Varsity Boys	
Le, Etter, Healy, Hoppe	SMCHS	1:51.52	2022	200 Medley Relay	1:40.37	2021	Kaplan, Quach, Gallivan, Bryant	MDHS
Haasini Prabhakar	SMCHS	1:55.92	2022	200 Freestyle	1:46.40	2021	Nicholas Burke	SMCHS
Jessica Ahlering	SMCHS	1:08.93	2000	100 Individual Medlev	1:02.91	2000	Adam Szeremeta	SMCHS
Caitlin Caruso	SMCHS	2:10.40	2018	200 Individual Medley	1:59.97	2018	Erik Franck	MDHS
Morgan Hoppe	SMCHS	:24.46	2022	50 Freestyle	:21.87	2021	Connor Cohen	SMCHS
Haasini Prabhakar	SMCHS	:26.82	2022	50 Butterfly	:24.88	2022	Holden Levine	SMCHS
Haasini Prabhakar	SMCHS	:57.07	2022	100 Butterfly	:53.61	2016	Corey Smith	MDHS
Morgan Hoppe	SMCHS	:53.11	2022	100 Freestyle	:48.85	2018	Angel Sanchez	SMCHS
Kailia Utley	MDHS	4:54.51	2021	500 Freestyle	4:48.58	2019	Harry Needell	SMCHS
Hoppe, Davis, Prabhakar, Kreb	SMCHS	1:38.71	2022	200 Freestyle Relay	1:30.65	2014	Lupin, Giacobbe, Garcia, Slobodien	SMCHS
Zoe Le	SMCHS	:27.96	2022	50 Backstroke	:25.28	2022	Dean Fujimoto	SMCHS
Kailia Utley	MDHS	:56.02	2021	100 Backstroke	:55.02	2021	Ethan Kaplan	MDHS
Caitlin Caruso	SMCHS	:31.39	2018	50 Breaststroke	:28.54	2021	Cody Quach	MDHS
Caitlin Caruso	SMCHS	1:06.30	2018	100 Breaststroke	1:00.63	2022	Diego Dilao	SMCHS
Matthews, Kreb, Davis, Prabhakar	SMCHS	3:41.02	2022	400 Freestyle Relay	3:20.17	2021	Burke, Fujimoto, cohen, Douglas	SMCHS
One	n Girls						Open Boys	
Li, Morris, Johnston, Goh	SMCHS	2:00.88	2013	200 Medley Relay	1:48.16	2017	Sanders, Classen, Finby, Teitscheid	MDHS
Natalie Tuerk	SMCHS	2:00.46	2016	200 Freestyle	1:53.46	2016	Jack Reid	MDHS
Kristine Liao	SMCHS	1:04.90	2014	100 Individual Medley	:58.93	2018	William O'Sullivan	MDHS
Delaney Mazelin	SMCHS	:25.78	2015	50 Freestyle	:23.00	2018	William Ludovico	MDHS
Stephanie Morris	SMCHS	:29.17	2015	50 Butterfly	:24.32	2022	Evan Bueras	SMCHS
Natalie Tuerk	SMCHS	:55.81	2016	100 Freestyle	:50.91	2014	Christian Hockenbury	MDHS
Hines, Goddard, Liao, Cunningham	SMCHS	1:46.98	2014	200 Freestyle Relay	1:36.10	2017	Nguyen, Sanders, Classen, Teitsheid	MDHS
May Li	SMCHS	:30.01	2012	50 Backstroke	:26.36	2022	Evan Bueras	SMCHS
Elizabeth Morris	SMCHS	:33.95	2013	50 Breaststroke	:30.05	2017	Ryan Lee	SHS
					.50.05	,	,	





# Wishing Carson and the SM Eagles a Fantastic 2023 Season!

### The Eich Family

LEAGUE,
CIF,
STATE,
NATIONAL...

GO EAGLES!

THE FARKAS
FAMILY





### **Trinity League Champions-Girls Varisty**

200 Medley Relay		200 Freestyle		200 Individual Medley	
2000 Rosary	1:56.40	2000 Michele Gonzalez, SM	1:59.79	2000 Alex Stauber, ROS	2:13.78
2001 Rosary	1:55.37	2001 Jessica Cruzat, ROS	1:55.08	2001 Alex Stauber, ROS	2:12.96
2002 Santa Margarita	1:52.15	2002 Jessica Cruzat, ROS	1:53.92	2002 Shannon Packard, SM	2:14.03
2003 Santa Margarita	1:52.08	2003 Marissa Jospeh, MD	1:55.49	2003 Stephanie Scott, SM	2:10.29
2004 Santa Margarita	1:57.33	2004 Kaylen Hewko, ROS	1:53.47	2004 Brittany Hosner, SM	2:17.64
2005 Santa Margarita	1:56.85	2005 Kaylen Hewko, ROS	1:54.29	2005 Devonie Migues, SM	2:09.27
2006 Mater Dei	1:56.61	2006 Kaylen Hewko, ROS	1:56.24	2006 Devonie Migues, SM	2:09.07
2007 Mater Dei	1:52.80	2007 Alex Delaney, SM	1:55.01	2007 Melissa Bates, MD	2:08.86
2008 Mater Dei	1:50.55	2008 Alex Delaney, SM	1:53.78	2008 Melissa Bates, MD	2:04.87
2009 Santa Margarita	1:52.83	2009 Alex Delaney, SM	1:53.42	2009 Melissa Bates, MD	2:06.21
2010 Mater Dei	1:50.79	2010 Alex Delaney, SM	1:54.20	2010 Jiana Vargem, MD	2:06.36
2011 Santa Margarita	1:50.51	2011 Lizzie Devitt, SM	1:53.47	2011 Jiana Vargem, MD	2:06.77
2012 Santa Margarita	1:48.08	2012 Katie McLaughlin, JS	1:48.89	2012 Lizzie Devitt, SM	2:02.02
2013 JSerra	1:45.00	2013 Katie McLaughlin, JS	1:48.27	2013 Lizzie Devitt, SM	2:02.69
2014 JSerra	1:45.79	2014 Kaitlyn Albertoli, JS	1:47.76	2014 Katie Glavinovich, JS	2:03.84
2015 Santa Margarita	1:44.89	2015 Samantha Shelton, SM	1:47.78	2015 Sonia Wang, JS	2:00.16
2016 Mater Dei	1:46.13	2016 Samantha Shelton, SM	1:48.24	2016 Isa Odgers, SM	2:03.70
2017 Santa Margarita	1:46.38	2017 Ella Ristic, SM	1:46.93	2017 Katie Glavinovich, JS	2:00.88
2018 Santa Margarita	1:44.87	2018 Ella Ristic, SM	1:46.98	2018 Samantha Shelton, SM	2:00.63
2019 Santa Margarita	1:45.49	2019 Ella Ristic, SM	1:47.44	2019 Mackenzie Degn, SM	2:03.32
2021 Santa Margarita	1:45.80	2021 Macky Hodges, SM	1:47.30	2021 Justina Kozan, SM	1:58.32
2022 Santa Margarita	1:42.88	2022 Macky Hodges, SM	1:46.48	2022 Asia Kozam, SM	2:02.59
50 Freestyle		100 Butterfly		100 Freestyle	
50 Freestyle 2000 Jamie Kroeze, SM	:24.48	100 Butterfly 2000 Jenna Cruzat, ROS	1:00.21	100 Freestyle 2000 Jamie Kroeze, SM	:54.42
	:24.48 :24.61	·	1:00.21 1:00.34	•	:54.42 :57.31
2000 Jamie Kroeze, SM		2000 Jenna Cruzat, ROS		2000 Jamie Kroeze, SM	
2000 Jamie Kroeze, SM 2001 Erika Figge, SM	:24.61	2000 Jenna Cruzat, ROS 2001 Jenna Cruzat, ROS	1:00.34	2000 Jamie Kroeze, SM 2001 Marla Pavik, SM	:57.31
2000 Jamie Kroeze, SM 2001 Erika Figge, SM 2002 Erika Figge, SM	:24.61 :24.43	2000 Jenna Cruzat, ROS 2001 Jenna Cruzat, ROS 2002 Sarah Hamilton, SM	1:00.34 <b>1:00.20</b>	2000 Jamie Kroeze, SM 2001 Marla Pavik, SM 2002 Erika Figge, SM	:57.31 :54.18
2000 Jamie Kroeze, SM 2001 Erika Figge, SM 2002 Erika Figge, SM 2003 Erika Figge, SM	:24.61 :24.43 :24.01	2000 Jenna Cruzat, ROS 2001 Jenna Cruzat, ROS 2002 Sarah Hamilton, SM 2003 Sarah Hamilton, SM	1:00.34 1:00.20 1:00.67	2000 Jamie Kroeze, SM 2001 Marla Pavik, SM 2002 Erika Figge, SM 2003 Erika Figge, SM	:57.31 :54.18 :53.57
2000 Jamie Kroeze, SM 2001 Erika Figge, SM 2002 Erika Figge, SM 2003 Erika Figge, SM 2004 Amanda Loera, MD	:24.61 :24.43 :24.01 :24.65	2000 Jenna Cruzat, ROS 2001 Jenna Cruzat, ROS 2002 Sarah Hamilton, SM 2003 Sarah Hamilton, SM 2004 Erin Schaadt, STJ	1:00.34 1:00.20 1:00.67 1:01.20	2000 Jamie Kroeze, SM 2001 Marla Pavik, SM 2002 Erika Figge, SM 2003 Erika Figge, SM 2004 Amanda Loera, MD	:57.31 :54.18 :53.57 :55.64
2000 Jamie Kroeze, SM 2001 Erika Figge, SM 2002 Erika Figge, SM 2003 Erika Figge, SM 2004 Amanda Loera, MD 2005 Brooke Figge, SM	:24.61 :24.43 :24.01 :24.65 :25.21	2000 Jenna Cruzat, ROS 2001 Jenna Cruzat, ROS 2002 Sarah Hamilton, SM 2003 Sarah Hamilton, SM 2004 Erin Schaadt, STJ 2005 Mary Cousineau, SM	1:00.34 1:00.20 1:00.67 1:01.20 1:04.50	2000 Jamie Kroeze, SM 2001 Marla Pavik, SM 2002 Erika Figge, SM 2003 Erika Figge, SM 2004 Amanda Loera, MD 2005 Mary Flynn, MD	:57.31 :54.18 :53.57 :55.64 :55.02
2000 Jamie Kroeze, SM 2001 Erika Figge, SM 2002 Erika Figge, SM 2003 Erika Figge, SM 2004 Amanda Loera, MD 2005 Brooke Figge, SM 2006 Katie Whichard, SM	:24.61 :24.43 :24.01 :24.65 :25.21 :25.64	2000 Jenna Cruzat, ROS 2001 Jenna Cruzat, ROS 2002 Sarah Hamilton, SM 2003 Sarah Hamilton, SM 2004 Erin Schaadt, STJ 2005 Mary Cousineau, SM 2006 Amanda Nauman, SM	1:00.34 1:00.20 1:00.67 1:01.20 1:04.50 1:02.41	2000 Jamie Kroeze, SM 2001 Marla Pavik, SM 2002 Erika Figge, SM 2003 Erika Figge, SM 2004 Amanda Loera, MD 2005 Mary Flynn, MD 2006 Darby Anderson, SM	:57.31 :54.18 :53.57 :55.64 :55.02 :54.12
2000 Jamie Kroeze, SM 2001 Erika Figge, SM 2002 Erika Figge, SM 2003 Erika Figge, SM 2004 Amanda Loera, MD 2005 Brooke Figge, SM 2006 Katie Whichard, SM 2007 Jennifer Lai, MD	:24.61 :24.43 :24.01 :24.65 :25.21 :25.64 :25.39	2000 Jenna Cruzat, ROS 2001 Jenna Cruzat, ROS 2002 Sarah Hamilton, SM 2003 Sarah Hamilton, SM 2004 Erin Schaadt, STJ 2005 Mary Cousineau, SM 2006 Amanda Nauman, SM 2007 Alex Worthen, SM	1:00.34 1:00.20 1:00.67 1:01.20 1:04.50 1:02.41 1:01.38	2000 Jamie Kroeze, SM 2001 Marla Pavik, SM 2002 Erika Figge, SM 2003 Erika Figge, SM 2004 Amanda Loera, MD 2005 Mary Flynn, MD 2006 Darby Anderson, SM 2007 Breanna Gordon, SM	:57.31 :54.18 :53.57 :55.64 :55.02 :54.12
2000 Jamie Kroeze, SM 2001 Erika Figge, SM 2002 Erika Figge, SM 2003 Erika Figge, SM 2004 Amanda Loera, MD 2005 Brooke Figge, SM 2006 Katie Whichard, SM 2007 Jennifer Lai, MD 2008 Hannah Croghan, ROS	:24.61 :24.43 :24.01 :24.65 :25.21 :25.64 :25.39 :25.39	2000 Jenna Cruzat, ROS 2001 Jenna Cruzat, ROS 2002 Sarah Hamilton, SM 2003 Sarah Hamilton, SM 2004 Erin Schaadt, STJ 2005 Mary Cousineau, SM 2006 Amanda Nauman, SM 2007 Alex Worthen, SM 2008 Alex Worthen, SM	1:00.34 1:00.20 1:00.67 1:01.20 1:04.50 1:02.41 1:01.38 :59.84	2000 Jamie Kroeze, SM 2001 Marla Pavik, SM 2002 Erika Figge, SM 2003 Erika Figge, SM 2004 Amanda Loera, MD 2005 Mary Flynn, MD 2006 Darby Anderson, SM 2007 Breanna Gordon, SM 2008 Breanna Gordon, SM	:57.31 :54.18 :53.57 :55.64 :55.02 :54.12 :55.00
2000 Jamie Kroeze, SM 2001 Erika Figge, SM 2002 Erika Figge, SM 2003 Erika Figge, SM 2004 Amanda Loera, MD 2005 Brooke Figge, SM 2006 Katie Whichard, SM 2007 Jennifer Lai, MD 2008 Hannah Croghan, ROS 2009 Hannah Croghan, ROS	:24.61 :24.43 :24.01 :24.65 :25.21 :25.64 :25.39 :25.39 :25.35	2000 Jenna Cruzat, ROS 2001 Jenna Cruzat, ROS 2002 Sarah Hamilton, SM 2003 Sarah Hamilton, SM 2004 Erin Schaadt, STJ 2005 Mary Cousineau, SM 2006 Amanda Nauman, SM 2007 Alex Worthen, SM 2008 Alex Worthen, SM 2009 Alex Worthen, SM	1:00.34 1:00.20 1:00.67 1:01.20 1:04.50 1:02.41 1:01.38 :59.84 1:00.42	2000 Jamie Kroeze, SM 2001 Marla Pavik, SM 2002 Erika Figge, SM 2003 Erika Figge, SM 2004 Amanda Loera, MD 2005 Mary Flynn, MD 2006 Darby Anderson, SM 2007 Breanna Gordon, SM 2008 Breanna Gordon, SM 2009 Kellie Fecarotta	:57.31 :54.18 :53.57 :55.64 :55.02 :54.12 :55.00 :54.31 :54.20
2000 Jamie Kroeze, SM 2001 Erika Figge, SM 2002 Erika Figge, SM 2003 Erika Figge, SM 2004 Amanda Loera, MD 2005 Brooke Figge, SM 2006 Katie Whichard, SM 2007 Jennifer Lai, MD 2008 Hannah Croghan, ROS 2009 Hannah Croghan, ROS 2010 Kellie Fecarotta, SM	:24.61 :24.43 :24.01 :24.65 :25.21 :25.64 :25.39 :25.39 :25.35 :24.64	2000 Jenna Cruzat, ROS 2001 Jenna Cruzat, ROS 2002 Sarah Hamilton, SM 2003 Sarah Hamilton, SM 2004 Erin Schaadt, STJ 2005 Mary Cousineau, SM 2006 Amanda Nauman, SM 2007 Alex Worthen, SM 2008 Alex Worthen, SM 2009 Alex Worthen, SM 2010 Casey Mims, JS	1:00.34 1:00.20 1:00.67 1:01.20 1:04.50 1:02.41 1:01.38 :59.84 1:00.42 :57.10	2000 Jamie Kroeze, SM 2001 Marla Pavik, SM 2002 Erika Figge, SM 2003 Erika Figge, SM 2004 Amanda Loera, MD 2005 Mary Flynn, MD 2006 Darby Anderson, SM 2007 Breanna Gordon, SM 2008 Breanna Gordon, SM 2009 Kellie Fecarotta 2010 Melissa Bates, MD	:57.31 :54.18 :53.57 :55.64 :55.02 :54.12 :55.00 :54.31 :54.20
2000 Jamie Kroeze, SM 2001 Erika Figge, SM 2002 Erika Figge, SM 2003 Erika Figge, SM 2004 Amanda Loera, MD 2005 Brooke Figge, SM 2006 Katie Whichard, SM 2007 Jennifer Lai, MD 2008 Hannah Croghan, ROS 2009 Hannah Croghan, ROS 2010 Kellie Fecarotta, SM 2011 Hailey Golden, OLU	:24.61 :24.43 :24.01 :24.65 :25.21 :25.64 :25.39 :25.39 :25.35 :24.64 :24.63	2000 Jenna Cruzat, ROS 2001 Jenna Cruzat, ROS 2002 Sarah Hamilton, SM 2003 Sarah Hamilton, SM 2004 Erin Schaadt, STJ 2005 Mary Cousineau, SM 2006 Amanda Nauman, SM 2007 Alex Worthen, SM 2008 Alex Worthen, SM 2009 Alex Worthen, SM 2010 Casey Mims, JS 2011 Casey Mims, JS	1:00.34 1:00.20 1:00.67 1:01.20 1:04.50 1:02.41 1:01.38 :59.84 1:00.42 :57.10 :57.05	2000 Jamie Kroeze, SM 2001 Marla Pavik, SM 2002 Erika Figge, SM 2003 Erika Figge, SM 2004 Amanda Loera, MD 2005 Mary Flynn, MD 2006 Darby Anderson, SM 2007 Breanna Gordon, SM 2008 Breanna Gordon, SM 2009 Kellie Fecarotta 2010 Melissa Bates, MD 2011 Hailey Golden, OLU	:57.31 :54.18 :53.57 :55.64 :55.02 :54.12 :55.00 :54.31 :54.20 :51.57
2000 Jamie Kroeze, SM 2001 Erika Figge, SM 2002 Erika Figge, SM 2003 Erika Figge, SM 2004 Amanda Loera, MD 2005 Brooke Figge, SM 2006 Katie Whichard, SM 2007 Jennifer Lai, MD 2008 Hannah Croghan, ROS 2009 Hannah Croghan, ROS 2010 Kellie Fecarotta, SM 2011 Hailey Golden, OLU 2012 Kaitlyn Albertoli, JS	:24.61 :24.43 :24.01 :24.65 :25.21 :25.64 :25.39 :25.35 :24.64 :24.63 :23.51	2000 Jenna Cruzat, ROS 2001 Jenna Cruzat, ROS 2002 Sarah Hamilton, SM 2003 Sarah Hamilton, SM 2004 Erin Schaadt, STJ 2005 Mary Cousineau, SM 2006 Amanda Nauman, SM 2007 Alex Worthen, SM 2008 Alex Worthen, SM 2009 Alex Worthen, SM 2010 Casey Mims, JS 2011 Casey Mims, JS 2012 Katie McLaughlin, JS	1:00.34 1:00.20 1:00.67 1:01.20 1:04.50 1:02.41 1:01.38 :59.84 1:00.42 :57.10 :57.05 :54.45	2000 Jamie Kroeze, SM 2001 Marla Pavik, SM 2002 Erika Figge, SM 2003 Erika Figge, SM 2004 Amanda Loera, MD 2005 Mary Flynn, MD 2006 Darby Anderson, SM 2007 Breanna Gordon, SM 2008 Breanna Gordon, SM 2009 Kellie Fecarotta 2010 Melissa Bates, MD 2011 Hailey Golden, OLU 2012 Kaitlyn Albertoli, JS	:57.31 :54.18 :53.57 :55.64 :55.02 :54.12 :55.00 :54.31 :54.20 :51.57 :53.60 :51.09 :50.32 :51.62
2000 Jamie Kroeze, SM 2001 Erika Figge, SM 2002 Erika Figge, SM 2003 Erika Figge, SM 2004 Amanda Loera, MD 2005 Brooke Figge, SM 2006 Katie Whichard, SM 2007 Jennifer Lai, MD 2008 Hannah Croghan, ROS 2009 Hannah Croghan, ROS 2010 Kellie Fecarotta, SM 2011 Hailey Golden, OLU 2012 Kaitlyn Albertoli, JS 2013 Kaitlyn Albertoli, JS	:24.61 :24.43 :24.01 :24.65 :25.21 :25.64 :25.39 :25.35 :24.64 :24.63 :23.51 :22.91 :22.71 :24.26	2000 Jenna Cruzat, ROS 2001 Jenna Cruzat, ROS 2002 Sarah Hamilton, SM 2003 Sarah Hamilton, SM 2004 Erin Schaadt, STJ 2005 Mary Cousineau, SM 2006 Amanda Nauman, SM 2007 Alex Worthen, SM 2008 Alex Worthen, SM 2009 Alex Worthen, SM 2010 Casey Mims, JS 2011 Casey Mims, JS 2012 Katie McLaughlin, JS 2013 Katie McLaughlin, JS	1:00.34 1:00.20 1:00.67 1:01.20 1:04.50 1:02.41 1:01.38 :59.84 1:00.42 :57.10 :57.05 :54.45 :53.27 :53.29 :54.35	2000 Jamie Kroeze, SM 2001 Marla Pavik, SM 2002 Erika Figge, SM 2003 Erika Figge, SM 2004 Amanda Loera, MD 2005 Mary Flynn, MD 2006 Darby Anderson, SM 2007 Breanna Gordon, SM 2008 Breanna Gordon, SM 2009 Kellie Fecarotta 2010 Melissa Bates, MD 2011 Hailey Golden, OLU 2012 Kaitlyn Albertoli, JS 2013 Kaitlyn Albertoli, JS	:57.31 :54.18 :53.57 :55.64 :55.02 :54.12 :55.00 :54.31 :54.20 :51.57 :53.60 :51.09 :50.32 :51.62 :50.20
2000 Jamie Kroeze, SM 2001 Erika Figge, SM 2002 Erika Figge, SM 2003 Erika Figge, SM 2004 Amanda Loera, MD 2005 Brooke Figge, SM 2006 Katie Whichard, SM 2007 Jennifer Lai, MD 2008 Hannah Croghan, ROS 2009 Hannah Croghan, ROS 2010 Kellie Fecarotta, SM 2011 Hailey Golden, OLU 2012 Kaitlyn Albertoli, JS 2013 Kaitlyn Albertoli, JS 2014 Kaitlyn Albertoli, JS	:24.61 :24.43 :24.01 :24.65 :25.21 :25.64 :25.39 :25.35 :24.64 :24.63 :23.51 :22.91 :22.71 :24.26 :23.81	2000 Jenna Cruzat, ROS 2001 Jenna Cruzat, ROS 2002 Sarah Hamilton, SM 2003 Sarah Hamilton, SM 2004 Erin Schaadt, STJ 2005 Mary Cousineau, SM 2006 Amanda Nauman, SM 2007 Alex Worthen, SM 2008 Alex Worthen, SM 2009 Alex Worthen, SM 2010 Casey Mims, JS 2011 Casey Mims, JS 2012 Katie McLaughlin, JS 2013 Katie McLaughlin, JS 2014 Katie McLaughlin, SM	1:00.34 1:00.20 1:00.67 1:01.20 1:04.50 1:02.41 1:01.38 :59.84 1:00.42 :57.10 :57.05 :54.45 :53.27 :53.29 :54.35 :54.50	2000 Jamie Kroeze, SM 2001 Marla Pavik, SM 2002 Erika Figge, SM 2003 Erika Figge, SM 2004 Amanda Loera, MD 2005 Mary Flynn, MD 2006 Darby Anderson, SM 2007 Breanna Gordon, SM 2008 Breanna Gordon, SM 2009 Kellie Fecarotta 2010 Melissa Bates, MD 2011 Hailey Golden, OLU 2012 Kaitlyn Albertoli, JS 2013 Kaitlyn Albertoli, JS 2014 Aislinn Light, MD	:57.31 :54.18 :53.57 :55.64 :55.02 :54.12 :55.00 :54.31 :54.20 :51.57 :53.60 :51.09 :50.32 :51.62 :50.20 :50.60
2000 Jamie Kroeze, SM 2001 Erika Figge, SM 2002 Erika Figge, SM 2003 Erika Figge, SM 2004 Amanda Loera, MD 2005 Brooke Figge, SM 2006 Katie Whichard, SM 2007 Jennifer Lai, MD 2008 Hannah Croghan, ROS 2009 Hannah Croghan, ROS 2010 Kellie Fecarotta, SM 2011 Hailey Golden, OLU 2012 Kaitlyn Albertoli, JS 2013 Kaitlyn Albertoli, JS 2014 Kaitlyn Albertoli, JS 2015 Carly Vaccher, OLU	:24.61 :24.43 :24.01 :24.65 :25.21 :25.64 :25.39 :25.35 :24.64 :24.63 :23.51 :22.91 :22.71 :24.26 :23.81 :23.22	2000 Jenna Cruzat, ROS 2001 Jenna Cruzat, ROS 2002 Sarah Hamilton, SM 2003 Sarah Hamilton, SM 2004 Erin Schaadt, STJ 2005 Mary Cousineau, SM 2006 Amanda Nauman, SM 2007 Alex Worthen, SM 2008 Alex Worthen, SM 2009 Alex Worthen, SM 2010 Casey Mims, JS 2011 Casey Mims, JS 2012 Katie McLaughlin, JS 2013 Katie McLaughlin, JS 2014 Katie McLaughlin, SM 2015 Katie McLaughlin, SM	1:00.34 1:00.20 1:00.67 1:01.20 1:04.50 1:02.41 1:01.38 :59.84 1:00.42 :57.10 :57.05 :54.45 :53.27 :53.29 :54.35 :54.50 :55.36	2000 Jamie Kroeze, SM 2001 Marla Pavik, SM 2002 Erika Figge, SM 2003 Erika Figge, SM 2004 Amanda Loera, MD 2005 Mary Flynn, MD 2006 Darby Anderson, SM 2007 Breanna Gordon, SM 2008 Breanna Gordon, SM 2009 Kellie Fecarotta 2010 Melissa Bates, MD 2011 Hailey Golden, OLU 2012 Kaitlyn Albertoli, JS 2013 Kaitlyn Albertoli, JS 2014 Aislinn Light, MD 2015 Samantha Shelton, SM	:57.31 :54.18 :53.57 :55.64 :55.02 :54.12 :55.00 :54.31 :54.20 :51.57 :53.60 :51.09 :50.32 :51.62 :50.20 :50.47
2000 Jamie Kroeze, SM 2001 Erika Figge, SM 2002 Erika Figge, SM 2003 Erika Figge, SM 2004 Amanda Loera, MD 2005 Brooke Figge, SM 2006 Katie Whichard, SM 2007 Jennifer Lai, MD 2008 Hannah Croghan, ROS 2009 Hannah Croghan, ROS 2010 Kellie Fecarotta, SM 2011 Hailey Golden, OLU 2012 Kaitlyn Albertoli, JS 2013 Kaitlyn Albertoli, JS 2014 Kaitlyn Albertoli, JS 2015 Carly Vaccher, OLU 2016 Mackenzie Degn, SM 2017 Anicka Delgado, SM 2018 Anicka Delgado, SM	:24.61 :24.43 :24.01 :24.65 :25.21 :25.64 :25.39 :25.35 :24.64 :24.63 :23.51 :22.91 :22.71 :24.26 :23.81 :23.22 :23.09	2000 Jenna Cruzat, ROS 2001 Jenna Cruzat, ROS 2002 Sarah Hamilton, SM 2003 Sarah Hamilton, SM 2004 Erin Schaadt, STJ 2005 Mary Cousineau, SM 2006 Amanda Nauman, SM 2007 Alex Worthen, SM 2008 Alex Worthen, SM 2010 Casey Mims, JS 2011 Casey Mims, JS 2011 Casey Mims, JS 2012 Katie McLaughlin, JS 2013 Katie McLaughlin, JS 2014 Katie McLaughlin, SM 2015 Katie McLaughlin, SM 2016 Samantha Shelton, SM 2017 Anicka Delgado, SM 2018 Anicka Delgado, SM	1:00.34 1:00.20 1:00.67 1:01.20 1:04.50 1:02.41 1:01.38 :59.84 1:00.42 :57.10 :57.05 :54.45 :53.27 :53.29 :54.35 :54.50 :55.36 :54.17	2000 Jamie Kroeze, SM 2001 Marla Pavik, SM 2002 Erika Figge, SM 2003 Erika Figge, SM 2004 Amanda Loera, MD 2005 Mary Flynn, MD 2006 Darby Anderson, SM 2007 Breanna Gordon, SM 2008 Breanna Gordon, SM 2009 Kellie Fecarotta 2010 Melissa Bates, MD 2011 Hailey Golden, OLU 2012 Kaitlyn Albertoli, JS 2013 Kaitlyn Albertoli, JS 2014 Aislinn Light, MD 2015 Samantha Shelton, SM 2016 Mackenzie Degn, SM 2017 Ella Ristic, SM 2018 Ella Ristic, SM	:57.31 :54.18 :53.57 :55.64 :55.02 :54.12 :55.00 :54.31 :54.20 :51.57 :53.60 :51.09 :50.32 :51.62 :50.20 :50.47 :50.05
2000 Jamie Kroeze, SM 2001 Erika Figge, SM 2002 Erika Figge, SM 2003 Erika Figge, SM 2004 Amanda Loera, MD 2005 Brooke Figge, SM 2006 Katie Whichard, SM 2007 Jennifer Lai, MD 2008 Hannah Croghan, ROS 2009 Hannah Croghan, ROS 2010 Kellie Fecarotta, SM 2011 Hailey Golden, OLU 2012 Kaitlyn Albertoli, JS 2013 Kaitlyn Albertoli, JS 2014 Kaitlyn Albertoli, JS 2015 Carly Vaccher, OLU 2016 Mackenzie Degn, SM 2017 Anicka Delgado, SM 2018 Anicka Delgado, SM 2019 Anicka Delgado, SM	:24.61 :24.43 :24.01 :24.65 :25.21 :25.64 :25.39 :25.35 :24.64 :24.63 :23.51 :22.91 :22.71 :24.26 :23.81 :23.22 :23.09 :23.03	2000 Jenna Cruzat, ROS 2001 Jenna Cruzat, ROS 2002 Sarah Hamilton, SM 2003 Sarah Hamilton, SM 2004 Erin Schaadt, STJ 2005 Mary Cousineau, SM 2006 Amanda Nauman, SM 2007 Alex Worthen, SM 2008 Alex Worthen, SM 2010 Casey Mims, JS 2011 Casey Mims, JS 2011 Casey Mims, JS 2012 Katie McLaughlin, JS 2013 Katie McLaughlin, JS 2014 Katie McLaughlin, SM 2015 Katie McLaughlin, SM 2016 Samantha Shelton, SM 2017 Anicka Delgado, SM 2018 Anicka Delgado, SM 2019 Anicka Delgado, SM	1:00.34 1:00.20 1:00.67 1:01.20 1:04.50 1:02.41 1:01.38 :59.84 1:00.42 :57.10 :57.05 :54.45 :53.27 :53.29 :54.35 :54.50 :55.36 :54.17 :54.15	2000 Jamie Kroeze, SM 2001 Marla Pavik, SM 2002 Erika Figge, SM 2003 Erika Figge, SM 2004 Amanda Loera, MD 2005 Mary Flynn, MD 2006 Darby Anderson, SM 2007 Breanna Gordon, SM 2008 Breanna Gordon, SM 2009 Kellie Fecarotta 2010 Melissa Bates, MD 2011 Hailey Golden, OLU 2012 Kaitlyn Albertoli, JS 2013 Kaitlyn Albertoli, JS 2014 Aislinn Light, MD 2015 Samantha Shelton, SM 2016 Mackenzie Degn, SM 2017 Ella Ristic, SM 2018 Ella Ristic, SM 2019 Mackenzie Degn, SM	:57.31 :54.18 :53.57 :55.64 :55.02 :54.12 :55.00 :54.31 :54.20 :51.57 :53.60 :51.09 :50.32 :51.62 :50.20 :50.47 :50.05 :50.00
2000 Jamie Kroeze, SM 2001 Erika Figge, SM 2002 Erika Figge, SM 2003 Erika Figge, SM 2004 Amanda Loera, MD 2005 Brooke Figge, SM 2006 Katie Whichard, SM 2007 Jennifer Lai, MD 2008 Hannah Croghan, ROS 2009 Hannah Croghan, ROS 2010 Kellie Fecarotta, SM 2011 Hailey Golden, OLU 2012 Kaitlyn Albertoli, JS 2013 Kaitlyn Albertoli, JS 2014 Kaitlyn Albertoli, JS 2015 Carly Vaccher, OLU 2016 Mackenzie Degn, SM 2017 Anicka Delgado, SM 2018 Anicka Delgado, SM	:24.61 :24.43 :24.01 :24.65 :25.21 :25.64 :25.39 :25.35 :24.64 :24.63 :23.51 :22.91 :22.71 :24.26 :23.81 :23.22 :23.09	2000 Jenna Cruzat, ROS 2001 Jenna Cruzat, ROS 2002 Sarah Hamilton, SM 2003 Sarah Hamilton, SM 2004 Erin Schaadt, STJ 2005 Mary Cousineau, SM 2006 Amanda Nauman, SM 2007 Alex Worthen, SM 2008 Alex Worthen, SM 2010 Casey Mims, JS 2011 Casey Mims, JS 2011 Casey Mims, JS 2012 Katie McLaughlin, JS 2013 Katie McLaughlin, JS 2014 Katie McLaughlin, SM 2015 Katie McLaughlin, SM 2016 Samantha Shelton, SM 2017 Anicka Delgado, SM 2018 Anicka Delgado, SM	1:00.34 1:00.20 1:00.67 1:01.20 1:04.50 1:02.41 1:01.38 :59.84 1:00.42 :57.10 :57.05 :54.45 :53.27 :53.29 :54.35 :54.50 :55.36 :54.17	2000 Jamie Kroeze, SM 2001 Marla Pavik, SM 2002 Erika Figge, SM 2003 Erika Figge, SM 2004 Amanda Loera, MD 2005 Mary Flynn, MD 2006 Darby Anderson, SM 2007 Breanna Gordon, SM 2008 Breanna Gordon, SM 2009 Kellie Fecarotta 2010 Melissa Bates, MD 2011 Hailey Golden, OLU 2012 Kaitlyn Albertoli, JS 2013 Kaitlyn Albertoli, JS 2014 Aislinn Light, MD 2015 Samantha Shelton, SM 2016 Mackenzie Degn, SM 2017 Ella Ristic, SM 2018 Ella Ristic, SM	:57.31 :54.18 :53.57 :55.64 :55.02 :54.12 :55.00 :54.31 :54.20 :51.57 :53.60 :51.09 :50.32 :51.62 :50.20 :50.47 :50.05

### Trinity League Champions-Girls Varisty



500 Freestyle		200 Freestyle Relay		100 Backstroke	
2000 Shannon Packard, SM	5:07.14	2000 Santa Margarita	1:42.09	2000 Stephanie Scott, SM	1:02.56
2001 Jessica Cruzat, ROS	5:04.00	2001 Santa Margarita	1:41.01	2001 Frances Tran, MD	1:00.17
2002 Jessica Cruzat, ROS	5:01.79	2002 Santa Margarita	1:43.01	2002 Stephanie Scott, SM	1:00.24
2003 Marissa Joseph, MD	5:03.65	2003 Santa Margarita	1:41.66	2003 Stephanie Scott, SM	1:00.38
2004 Kaylen Hewko, ROS	5:01.52	2004 Rosary	1:43.48	2004 Devonie Migues, SM	:58.86
2005 Meagan Brown, SM	5:11.19	2005 Santa Margarita	1:41.68	2005 Devonie Migues, SM	:58.25
2006 Meagan Brown, SM	5:07.08	2006 Santa Margarita	1:40.90	2006 Devonie Migues, SM	:58.14
2007 Meagan Brown, SM	4:59.90	2007 Mater Dei	1:40.60	2007 Rachel Nguyen, ROS	1:01.99
2008 Melanie Klaren, MD	5:03.87	2008 Santa Margarita	1:43.30	2008 Melanie Klaren, MD	:59.47
2009 Alex Delaney, SM	5:07.20	2009 Mater Dei	1:40.51	2009 Kathryn Haugen, MD	1:01.14
2010 Jessica DelMonaco, MD	5:14.54	2010 Mater Dei	1:39.28	2010 Patricia Yam, ROS	:59.97
2011 Lizzie Devitt, SM	5:04.66	2011 Santa Margarita	1:39.82	2011 Jax Shoults, SM	:57.96
2012 Brittany Kahn, JS	4:55.07	2012 Jserra	1:35.67	2012 Jax Shoults, SM	:56.20
2013 Brittany Kampfer, MD	4:51.83	2013 Santa Margarita	1:40.31	2013 Aislinn Light, MD	:57.18
2014 Brittany Kampfer, MD	4:51.75	2014 Jserra	1:35.95	2014 Aislinn Light, MD	:56.14
2015 Brittany Kampfer, MD	4:50.35	2015 Santa Margarita	1:38.61	2015 Sonia Wang, JS	:54.80
2016 Stephanie Su, MD	4:54.26	2016 Santa Margarita	1:34.81	2016 Aislinn Light, MD	:54.99
2017 Stephanie Su, MD	4:50.47	2017 Santa Margarita	1:36.39	2017 Samantha Shelton, SM	:54.91
2018 Stephanie Su, MD	4:49.53	2018 Santa Margarita	1:34.11	2018 Samantha Shelton, SM	:55.97
2019 Stephanie Su, MD	4:53.53	2019 Santa Margarita	1:34.56	2019 Ella Ristic, SM	:55.37
2021 Macky Hodges, SM	4:52.74	2021 Santa Margarita	1:36.71	2021 Maggie McGuire, SM	:56.06
2022 Sydney Willson, JS	4:53.18	2022 Santa Margarita	1:32.12	2022 Macky Hodges, SM	:53.76
100 Breaststroke		400 Freestyle Relay		Diving	
100 Breaststroke 2000 Erika Figge, SM	1:07.67	400 Freestyle Relay 2000 Santa Margarita	3:42.44	•	388.40
	1:07.67 1:08.31		3:42.44 3:41.74	Diving  2000 Rachelle Routsong, SM  2001 Erika Mannix, SM	388.40 364.20
2000 Erika Figge, SM		2000 Santa Margarita 2001 Santa Margarita		2000 Rachelle Routsong, SM	
2000 Erika Figge, SM 2001 Erika Figge, SM	1:08.31	2000 Santa Margarita 2001 Santa Margarita 2002 Rosary	3:41.74	2000 Rachelle Routsong, SM 2001 Erika Mannix, SM	364.20
2000 Erika Figge, SM 2001 Erika Figge, SM 2002 Sarah Hamilton, SM	1:08.31 1:07.36	2000 Santa Margarita 2001 Santa Margarita	<b>3:41.74</b> 3:43.48	2000 Rachelle Routsong, SM 2001 Erika Mannix, SM 2002 Shannon McKeon, SM	364.20
2000 Erika Figge, SM 2001 Erika Figge, SM 2002 Sarah Hamilton, SM 2003 Sarah Hamilton, SM	1:08.31 1:07.36 1:08.57	2000 Santa Margarita 2001 Santa Margarita 2002 Rosary 2003 Santa Margarita	3:41.74 3:43.48 3:50.38	2000 Rachelle Routsong, SM 2001 Erika Mannix, SM 2002 Shannon McKeon, SM 2003 NA	364.20
2000 Erika Figge, SM 2001 Erika Figge, SM 2002 Sarah Hamilton, SM 2003 Sarah Hamilton, SM 2004 Devonie Migues, SM	1:08.31 1:07.36 1:08.57 1:08.33	2000 Santa Margarita 2001 Santa Margarita 2002 Rosary 2003 Santa Margarita 2004 Santa Margarita 2005 Santa Margarita	3:41.74 3:43.48 3:50.38 3:45.01	2000 Rachelle Routsong, SM 2001 Erika Mannix, SM 2002 Shannon McKeon, SM 2003 NA 2004 NA	364.20 391.10
2000 Erika Figge, SM 2001 Erika Figge, SM 2002 Sarah Hamilton, SM 2003 Sarah Hamilton, SM 2004 Devonie Migues, SM 2005 Mary Flynn, MD	1:08.31 1:07.36 1:08.57 1:08.33 1:11.76	2000 Santa Margarita 2001 Santa Margarita 2002 Rosary 2003 Santa Margarita 2004 Santa Margarita	3:41.74 3:43.48 3:50.38 3:45.01 3:44.59	2000 Rachelle Routsong, SM 2001 Erika Mannix, SM 2002 Shannon McKeon, SM 2003 NA 2004 NA 2005 Caitlin Atkinson, SM	364.20 391.10 513.60
2000 Erika Figge, SM 2001 Erika Figge, SM 2002 Sarah Hamilton, SM 2003 Sarah Hamilton, SM 2004 Devonie Migues, SM 2005 Mary Flynn, MD 2006 Danica Elbertse, SM	1:08.31 1:07.36 1:08.57 1:08.33 1:11.76 1:13.01	2000 Santa Margarita 2001 Santa Margarita 2002 Rosary 2003 Santa Margarita 2004 Santa Margarita 2005 Santa Margarita 2006 Santa Margarita	3:41.74 3:43.48 3:50.38 3:45.01 3:44.59 3:41.31	2000 Rachelle Routsong, SM 2001 Erika Mannix, SM 2002 Shannon McKeon, SM 2003 NA 2004 NA 2005 Caitlin Atkinson, SM 2006 Caitlin Atkinson, SM	364.20 391.10 513.60 492.15
2000 Erika Figge, SM 2001 Erika Figge, SM 2002 Sarah Hamilton, SM 2003 Sarah Hamilton, SM 2004 Devonie Migues, SM 2005 Mary Flynn, MD 2006 Danica Elbertse, SM 2007 Melissa Bates, MD	1:08.31 1:07.36 1:08.57 1:08.33 1:11.76 1:13.01 1:06.08	2000 Santa Margarita 2001 Santa Margarita 2002 Rosary 2003 Santa Margarita 2004 Santa Margarita 2005 Santa Margarita 2006 Santa Margarita 2007 Santa Margarita	3:41.74 3:43.48 3:50.38 3:45.01 3:44.59 3:41.31 3:45.50	2000 Rachelle Routsong, SM 2001 Erika Mannix, SM 2002 Shannon McKeon, SM 2003 NA 2004 NA 2005 Caitlin Atkinson, SM 2006 Caitlin Atkinson, SM 2007 Kahley Rowell, SM	364.20 391.10 513.60 492.15 425.70
2000 Erika Figge, SM 2001 Erika Figge, SM 2002 Sarah Hamilton, SM 2003 Sarah Hamilton, SM 2004 Devonie Migues, SM 2005 Mary Flynn, MD 2006 Danica Elbertse, SM 2007 Melissa Bates, MD 2008 Melissa Bates, MD	1:08.31 1:07.36 1:08.57 1:08.33 1:11.76 1:13.01 1:06.08 1:02.06	2000 Santa Margarita 2001 Santa Margarita 2002 Rosary 2003 Santa Margarita 2004 Santa Margarita 2005 Santa Margarita 2006 Santa Margarita 2007 Santa Margarita 2008 Mater Dei	3:41.74 3:43.48 3:50.38 3:45.01 3:44.59 3:41.31 3:45.50 3:37.58	2000 Rachelle Routsong, SM 2001 Erika Mannix, SM 2002 Shannon McKeon, SM 2003 NA 2004 NA 2005 Caitlin Atkinson, SM 2006 Caitlin Atkinson, SM 2007 Kahley Rowell, SM 2008 Kahley Rowell, SM	364.20 391.10 513.60 492.15 425.70 475.25
2000 Erika Figge, SM 2001 Erika Figge, SM 2002 Sarah Hamilton, SM 2003 Sarah Hamilton, SM 2004 Devonie Migues, SM 2005 Mary Flynn, MD 2006 Danica Elbertse, SM 2007 Melissa Bates, MD 2008 Melissa Bates, MD 2009 Melissa Bates, MD	1:08.31 1:07.36 1:08.57 1:08.33 1:11.76 1:13.01 1:06.08 1:02.06 1:04.82	2000 Santa Margarita 2001 Santa Margarita 2002 Rosary 2003 Santa Margarita 2004 Santa Margarita 2005 Santa Margarita 2006 Santa Margarita 2007 Santa Margarita 2008 Mater Dei 2009 Mater Dei	3:41.74 3:43.48 3:50.38 3:45.01 3:44.59 3:41.31 3:45.50 3:37.58 3:36.34	2000 Rachelle Routsong, SM 2001 Erika Mannix, SM 2002 Shannon McKeon, SM 2003 NA 2004 NA 2005 Caitlin Atkinson, SM 2006 Caitlin Atkinson, SM 2007 Kahley Rowell, SM 2008 Kahley Rowell, SM 2009 Kahley Rowell, SM	364.20 391.10 513.60 492.15 425.70 475.25 516.85
2000 Erika Figge, SM 2001 Erika Figge, SM 2002 Sarah Hamilton, SM 2003 Sarah Hamilton, SM 2004 Devonie Migues, SM 2005 Mary Flynn, MD 2006 Danica Elbertse, SM 2007 Melissa Bates, MD 2008 Melissa Bates, MD 2009 Melissa Bates, MD 2010 Casey Mims, JS	1:08.31 1:07.36 1:08.57 1:08.33 1:11.76 1:13.01 1:06.08 1:02.06 1:04.82 1:02.30	2000 Santa Margarita 2001 Santa Margarita 2002 Rosary 2003 Santa Margarita 2004 Santa Margarita 2005 Santa Margarita 2006 Santa Margarita 2007 Santa Margarita 2008 Mater Dei 2009 Mater Dei 2010 Mater Dei	3:41.74 3:43.48 3:50.38 3:45.01 3:44.59 3:41.31 3:45.50 3:37.58 3:36.34 3:34.08	2000 Rachelle Routsong, SM 2001 Erika Mannix, SM 2002 Shannon McKeon, SM 2003 NA 2004 NA 2005 Caitlin Atkinson, SM 2006 Caitlin Atkinson, SM 2007 Kahley Rowell, SM 2008 Kahley Rowell, SM 2009 Kahley Rowell, SM 2010 Izzy Choquehuanca, SM	364.20 391.10 513.60 492.15 425.70 475.25 516.85 501.05
2000 Erika Figge, SM 2001 Erika Figge, SM 2002 Sarah Hamilton, SM 2003 Sarah Hamilton, SM 2004 Devonie Migues, SM 2005 Mary Flynn, MD 2006 Danica Elbertse, SM 2007 Melissa Bates, MD 2008 Melissa Bates, MD 2009 Melissa Bates, MD 2010 Casey Mims, JS 2011 Casey Mims, JS	1:08.31 1:07.36 1:08.57 1:08.33 1:11.76 1:13.01 1:06.08 1:02.06 1:04.82 1:02.30 1:03.05	2000 Santa Margarita 2001 Santa Margarita 2002 Rosary 2003 Santa Margarita 2004 Santa Margarita 2005 Santa Margarita 2006 Santa Margarita 2007 Santa Margarita 2008 Mater Dei 2009 Mater Dei 2010 Mater Dei 2011 Santa Margarita	3:41.74 3:43.48 3:50.38 3:45.01 3:44.59 3:41.31 3:45.50 3:37.58 3:36.34 3:34.08 3:37.08	2000 Rachelle Routsong, SM 2001 Erika Mannix, SM 2002 Shannon McKeon, SM 2003 NA 2004 NA 2005 Caitlin Atkinson, SM 2006 Caitlin Atkinson, SM 2007 Kahley Rowell, SM 2008 Kahley Rowell, SM 2009 Kahley Rowell, SM 2010 Izzy Choquehuanca, SM 2011 Izzy Choquehuanca, SM	364.20 391.10 513.60 492.15 425.70 475.25 516.85 501.05 549.40
2000 Erika Figge, SM 2001 Erika Figge, SM 2002 Sarah Hamilton, SM 2003 Sarah Hamilton, SM 2004 Devonie Migues, SM 2005 Mary Flynn, MD 2006 Danica Elbertse, SM 2007 Melissa Bates, MD 2008 Melissa Bates, MD 2009 Melissa Bates, MD 2010 Casey Mims, JS 2011 Casey Mims, JS 2012 Jiana Vargem, MD	1:08.31 1:07.36 1:08.57 1:08.33 1:11.76 1:13.01 1:06.08 1:02.06 1:04.82 1:02.30 1:03.05 1:04.70	2000 Santa Margarita 2001 Santa Margarita 2002 Rosary 2003 Santa Margarita 2004 Santa Margarita 2005 Santa Margarita 2006 Santa Margarita 2007 Santa Margarita 2008 Mater Dei 2009 Mater Dei 2010 Mater Dei 2011 Santa Margarita 2012 Jserra	3:41.74 3:43.48 3:50.38 3:45.01 3:44.59 3:41.31 3:45.50 3:37.58 3:36.34 3:34.08 3:37.08 3:29.43	2000 Rachelle Routsong, SM 2001 Erika Mannix, SM 2002 Shannon McKeon, SM 2003 NA 2004 NA 2005 Caitlin Atkinson, SM 2006 Caitlin Atkinson, SM 2007 Kahley Rowell, SM 2008 Kahley Rowell, SM 2009 Kahley Rowell, SM 2010 Izzy Choquehuanca, SM 2011 Izzy Choquehuanca, SM 2012 Izzy Choquehuanca, SM	364.20 391.10 513.60 492.15 425.70 475.25 516.85 501.05 549.40 492.15
2000 Erika Figge, SM 2001 Erika Figge, SM 2002 Sarah Hamilton, SM 2003 Sarah Hamilton, SM 2004 Devonie Migues, SM 2005 Mary Flynn, MD 2006 Danica Elbertse, SM 2007 Melissa Bates, MD 2008 Melissa Bates, MD 2009 Melissa Bates, MD 2010 Casey Mims, JS 2011 Casey Mims, JS 2012 Jiana Vargem, MD 2013 Jiana Vargem, MD	1:08.31 1:07.36 1:08.57 1:08.33 1:11.76 1:13.01 1:06.08 1:02.06 1:04.82 1:02.30 1:03.05 1:04.70 1:03.44	2000 Santa Margarita 2001 Santa Margarita 2002 Rosary 2003 Santa Margarita 2004 Santa Margarita 2005 Santa Margarita 2006 Santa Margarita 2007 Santa Margarita 2008 Mater Dei 2009 Mater Dei 2010 Mater Dei 2011 Santa Margarita 2012 Jserra 2013 Jserra	3:41.74 3:43.48 3:50.38 3:45.01 3:44.59 3:41.31 3:45.50 3:37.58 3:36.34 3:34.08 3:37.08 3:29.43 3:27.02	2000 Rachelle Routsong, SM 2001 Erika Mannix, SM 2002 Shannon McKeon, SM 2003 NA 2004 NA 2005 Caitlin Atkinson, SM 2006 Caitlin Atkinson, SM 2007 Kahley Rowell, SM 2008 Kahley Rowell, SM 2009 Kahley Rowell, SM 2010 Izzy Choquehuanca, SM 2011 Izzy Choquehuanca, SM 2012 Izzy Choquehuanca, SM 2013 Annie Whelan, SM	364.20 391.10 513.60 492.15 425.70 475.25 516.85 501.05 549.40 492.15 451.75
2000 Erika Figge, SM 2001 Erika Figge, SM 2002 Sarah Hamilton, SM 2003 Sarah Hamilton, SM 2004 Devonie Migues, SM 2005 Mary Flynn, MD 2006 Danica Elbertse, SM 2007 Melissa Bates, MD 2008 Melissa Bates, MD 2009 Melissa Bates, MD 2010 Casey Mims, JS 2011 Casey Mims, JS 2011 Casey Mims, JS 2012 Jiana Vargem, MD 2013 Jiana Vargem, MD 2014 Emily Gibson, SM	1:08.31 1:07.36 1:08.57 1:08.33 1:11.76 1:13.01 1:06.08 1:02.06 1:04.82 1:02.30 1:03.05 1:04.70 1:03.44 1:04.86	2000 Santa Margarita 2001 Santa Margarita 2002 Rosary 2003 Santa Margarita 2004 Santa Margarita 2005 Santa Margarita 2006 Santa Margarita 2007 Santa Margarita 2008 Mater Dei 2009 Mater Dei 2010 Mater Dei 2011 Santa Margarita 2012 Jserra 2013 Jserra 2014 Santa Margarita	3:41.74 3:43.48 3:50.38 3:45.01 3:44.59 3:41.31 3:45.50 3:37.58 3:36.34 3:34.08 3:37.08 3:29.43 3:27.02 3:32.75	2000 Rachelle Routsong, SM 2001 Erika Mannix, SM 2002 Shannon McKeon, SM 2003 NA 2004 NA 2005 Caitlin Atkinson, SM 2006 Caitlin Atkinson, SM 2007 Kahley Rowell, SM 2008 Kahley Rowell, SM 2009 Kahley Rowell, SM 2010 Izzy Choquehuanca, SM 2011 Izzy Choquehuanca, SM 2012 Izzy Choquehuanca, SM 2013 Annie Whelan, SM 2014 Annie Whelan, SM	364.20 391.10 513.60 492.15 425.70 475.25 516.85 501.05 549.40 492.15 451.75 413.15
2000 Erika Figge, SM 2001 Erika Figge, SM 2002 Sarah Hamilton, SM 2003 Sarah Hamilton, SM 2004 Devonie Migues, SM 2005 Mary Flynn, MD 2006 Danica Elbertse, SM 2007 Melissa Bates, MD 2008 Melissa Bates, MD 2009 Melissa Bates, MD 2010 Casey Mims, JS 2011 Casey Mims, JS 2011 Casey Mims, JS 2012 Jiana Vargem, MD 2013 Jiana Vargem, MD 2014 Emily Gibson, SM 2015 Catherine Lowengrub, JS	1:08.31 1:07.36 1:08.57 1:08.33 1:11.76 1:13.01 1:06.08 1:02.06 1:04.82 1:02.30 1:03.05 1:04.70 1:03.44 1:04.86 1:04.41	2000 Santa Margarita 2001 Santa Margarita 2002 Rosary 2003 Santa Margarita 2004 Santa Margarita 2005 Santa Margarita 2006 Santa Margarita 2007 Santa Margarita 2008 Mater Dei 2009 Mater Dei 2010 Mater Dei 2011 Santa Margarita 2012 Jserra 2013 Jserra 2014 Santa Margarita 2015 Santa Margarita	3:41.74 3:43.48 3:50.38 3:45.01 3:44.59 3:41.31 3:45.50 3:37.58 3:36.34 3:34.08 3:37.08 3:29.43 3:27.02 3:32.75 3:24.90	2000 Rachelle Routsong, SM 2001 Erika Mannix, SM 2002 Shannon McKeon, SM 2003 NA 2004 NA 2005 Caitlin Atkinson, SM 2006 Caitlin Atkinson, SM 2007 Kahley Rowell, SM 2008 Kahley Rowell, SM 2009 Kahley Rowell, SM 2010 Izzy Choquehuanca, SM 2011 Izzy Choquehuanca, SM 2011 Izzy Choquehuanca, SM 2012 Izzy Choquehuanca, SM 2013 Annie Whelan, SM 2014 Annie Whelan, SM	364.20 391.10 513.60 492.15 425.70 475.25 516.85 501.05 549.40 492.15 451.75 413.15 423.75
2000 Erika Figge, SM 2001 Erika Figge, SM 2002 Sarah Hamilton, SM 2003 Sarah Hamilton, SM 2004 Devonie Migues, SM 2005 Mary Flynn, MD 2006 Danica Elbertse, SM 2007 Melissa Bates, MD 2008 Melissa Bates, MD 2009 Melissa Bates, MD 2010 Casey Mims, JS 2011 Casey Mims, JS 2011 Casey Mims, JS 2012 Jiana Vargem, MD 2013 Jiana Vargem, MD 2014 Emily Gibson, SM 2015 Catherine Lowengrub, JS 2016 Isa Odgers, SM	1:08.31 1:07.36 1:08.57 1:08.33 1:11.76 1:13.01 1:06.08 1:02.06 1:04.82 1:02.30 1:03.05 1:04.70 1:03.44 1:04.86 1:04.41 1:04.11	2000 Santa Margarita 2001 Santa Margarita 2002 Rosary 2003 Santa Margarita 2004 Santa Margarita 2005 Santa Margarita 2006 Santa Margarita 2007 Santa Margarita 2008 Mater Dei 2009 Mater Dei 2010 Mater Dei 2011 Santa Margarita 2012 Jserra 2013 Jserra 2014 Santa Margarita 2015 Santa Margarita 2016 Santa Margarita	3:41.74 3:43.48 3:50.38 3:45.01 3:44.59 3:41.31 3:45.50 3:37.58 3:36.34 3:34.08 3:37.08 3:29.43 3:27.02 3:32.75 3:24.90 3:30.07	2000 Rachelle Routsong, SM 2001 Erika Mannix, SM 2002 Shannon McKeon, SM 2003 NA 2004 NA 2005 Caitlin Atkinson, SM 2006 Caitlin Atkinson, SM 2007 Kahley Rowell, SM 2008 Kahley Rowell, SM 2009 Kahley Rowell, SM 2010 Izzy Choquehuanca, SM 2011 Izzy Choquehuanca, SM 2011 Izzy Choquehuanca, SM 2012 Izzy Choquehuanca, SM 2013 Annie Whelan, SM 2014 Annie Whelan, SM 2015 Londen Christensen, SM	364.20 391.10 513.60 492.15 425.70 475.25 516.85 501.05 549.40 492.15 451.75 413.15 423.75 374.20
2000 Erika Figge, SM 2001 Erika Figge, SM 2002 Sarah Hamilton, SM 2003 Sarah Hamilton, SM 2004 Devonie Migues, SM 2005 Mary Flynn, MD 2006 Danica Elbertse, SM 2007 Melissa Bates, MD 2008 Melissa Bates, MD 2009 Melissa Bates, MD 2010 Casey Mims, JS 2011 Casey Mims, JS 2011 Casey Mims, JS 2012 Jiana Vargem, MD 2013 Jiana Vargem, MD 2014 Emily Gibson, SM 2015 Catherine Lowengrub, JS 2016 Isa Odgers, SM 2017 Isa Odgers, SM	1:08.31 1:07.36 1:08.57 1:08.33 1:11.76 1:13.01 1:06.08 1:02.06 1:04.82 1:02.30 1:03.05 1:04.70 1:03.44 1:04.86 1:04.41 1:04.11 1:03.00	2000 Santa Margarita 2001 Santa Margarita 2002 Rosary 2003 Santa Margarita 2004 Santa Margarita 2005 Santa Margarita 2006 Santa Margarita 2007 Santa Margarita 2008 Mater Dei 2009 Mater Dei 2010 Mater Dei 2011 Santa Margarita 2012 Jserra 2013 Jserra 2014 Santa Margarita 2015 Santa Margarita 2016 Santa Margarita 2016 Santa Margarita 2017 Santa Margarita	3:41.74 3:43.48 3:50.38 3:45.01 3:44.59 3:41.31 3:45.50 3:37.58 3:36.34 3:34.08 3:29.43 3:27.02 3:32.75 3:24.90 3:30.07 3:26.24	2000 Rachelle Routsong, SM 2001 Erika Mannix, SM 2002 Shannon McKeon, SM 2003 NA 2004 NA 2005 Caitlin Atkinson, SM 2006 Caitlin Atkinson, SM 2007 Kahley Rowell, SM 2008 Kahley Rowell, SM 2009 Kahley Rowell, SM 2010 Izzy Choquehuanca, SM 2011 Izzy Choquehuanca, SM 2011 Izzy Choquehuanca, SM 2012 Izzy Choquehuanca, SM 2013 Annie Whelan, SM 2014 Annie Whelan, SM 2015 Londen Christensen, SM 2016 Londen Christensen, SM	364.20 391.10 513.60 492.15 425.70 475.25 516.85 501.05 549.40 492.15 451.75 413.15 423.75 374.20 480.45
2000 Erika Figge, SM 2001 Erika Figge, SM 2002 Sarah Hamilton, SM 2003 Sarah Hamilton, SM 2004 Devonie Migues, SM 2005 Mary Flynn, MD 2006 Danica Elbertse, SM 2007 Melissa Bates, MD 2008 Melissa Bates, MD 2009 Melissa Bates, MD 2010 Casey Mims, JS 2011 Casey Mims, JS 2012 Jiana Vargem, MD 2013 Jiana Vargem, MD 2014 Emily Gibson, SM 2015 Catherine Lowengrub, JS 2016 Isa Odgers, SM 2017 Isa Odgers, SM 2018 Isa Odgers, SM	1:08.31 1:07.36 1:08.57 1:08.33 1:11.76 1:13.01 1:06.08 1:02.06 1:04.82 1:02.30 1:03.05 1:04.70 1:03.44 1:04.86 1:04.41 1:04.11 1:03.00 1:01.82	2000 Santa Margarita 2001 Santa Margarita 2002 Rosary 2003 Santa Margarita 2004 Santa Margarita 2005 Santa Margarita 2006 Santa Margarita 2007 Santa Margarita 2008 Mater Dei 2009 Mater Dei 2010 Mater Dei 2011 Santa Margarita 2012 Jserra 2013 Jserra 2014 Santa Margarita 2015 Santa Margarita 2016 Santa Margarita 2016 Santa Margarita 2017 Santa Margarita 2018 Santa Margarita	3:41.74 3:43.48 3:50.38 3:45.01 3:44.59 3:41.31 3:45.50 3:37.58 3:36.34 3:34.08 3:29.43 3:27.02 3:32.75 3:24.90 3:30.07 3:26.24 3:26.83	2000 Rachelle Routsong, SM 2001 Erika Mannix, SM 2002 Shannon McKeon, SM 2003 NA 2004 NA 2005 Caitlin Atkinson, SM 2006 Caitlin Atkinson, SM 2007 Kahley Rowell, SM 2008 Kahley Rowell, SM 2009 Kahley Rowell, SM 2010 Izzy Choquehuanca, SM 2011 Izzy Choquehuanca, SM 2011 Izzy Choquehuanca, SM 2012 Izzy Choquehuanca, SM 2013 Annie Whelan, SM 2014 Annie Whelan, SM 2015 Londen Christensen, SM 2016 Londen Christensen, SM 2017 Alexandra Barnes, SM	364.20 391.10 513.60 492.15 425.70 475.25 516.85 501.05 549.40 492.15 451.75 413.15 423.75 374.20 480.45 489.00





### **Trinity League Champions-Girls Varsity**

#### **Team Champions**

#### 550.50 2000 Santa Margarita 2001 Santa Margarita 624.00 2002 Santa Margarita 633.00 2003 Santa Margarita 627.00 2004 Santa Margarita 611.002005 Santa Margarita 677.00 2006 Santa Margarita 672.00 2007 Santa Margarita 590.00 2008 Santa Margarita 592.00 575.50 2009 Santa Margarita 2010 Santa Margarita 548.00 2011 Santa Margarita 601.00 2012 Santa Margarita 613.00 2013 Santa Margarita 590.00 2014 Santa Margarita 637.00 2015 Santa Margarita 610.002016 Santa Margarita 668.00 2017 Santa Margarita 689.00 2018 Santa Margarita 691.00 2019 Santa Margarita 679.50 679.00 2021 Santa Margarita 720.00 2022 Santa Margarita

#### Swimmer of the Year

200	0 Jamie Kroeze, SM
200	1 Erika Figge, SM
200	2 Erika Figge, SM
	Sarah Hamilton, SM
200	3 Erika Figge, SM
	Sarah Hamilton, SM
	Stephanie Scott, SM
200	4 Devonie Migues, SM
200	5 Devonie Migues, SM
200	6 Devonie Migues, SM
200	7 Melissa Bates, MD
200	8 Melissa Bates, MD
	Melanie Klaren, MD
200	9 Melissa Bates, MD
201	0 Melissa Bates, MD
201	1 Lizzie Devitt, SM
201	2 Kaitlyn Albertoli, JS
	Katie McLaughlin, JS
201	3 Katie McLaughlin, JS
201	4 Katie McLaughlin, SM

2015 Samantha Shelton, SM

2016 Samantha Shelton, SM
2017 Anicka Delgado, SM
Ella Ristic, SM
2018 Anicka Delgado, SM
Ella Ristic, SM
Samantha Shelton, SM
2019 Mackenzie Degn, SM
Anicka Delgado, SM
Ella Ristic, SM
2021 Macky Hodges, SM
Justina Kozan, SM
Teia Salvino, SM
2022 Macky Hodges, SM



Sophomore Morgan Hoppe won a pair of JV league titles in 2022 and now steps up to varsity.

### Trinity League Champions-Boys Varsity



Medley Relay		200 Freestyle		200 Individual Medley	
2000 Santa Margarita	1:43.89	2000 Jonathan Russell, SM	1:44.27	2000 Harris Radie, SM	2:00.0
2001 Santa Margarita	1:42.27	2001 Jonathan Russell, SM	1:43.00	2001 Harris Radie, SM	1:55.88
2002 Servite	1:40.94	2002 Doug Ciolli, SM	1:45.06	2002 Adam Hewko, SER	1:58.1
2003 Servite	1:42.37	2003 Scott Schauer, SER	1:45.05	2003 Adam Hewko, SER	1:53.6
2004 Servite	1:37.53	2004 Andrew Simo, MD	1:44.55	2004 Adam Hewko, SER	1:57.2
2005 Santa Margarita	1:43.73	2005 Andrew Simo, MD	1:45.35	2005 Eric Babbitt, SM	2:01.1
2006 Santa Margarita	1:40.98	2006 Brett Chamberlain, SM	1:43.22	2006 Rickey Wilson, SM	1:59.3
2007 Servite	1:41.08	2007 Lucas Norman, JS	1:48.24	2007 Rickey Wilson, SM	2:01.4
2008 Servite	1:39.91	2008 JD Marcin, SER	1:44.99	2008 Patrick White, MD	1:58.9
2009 Sasnta Margarita	1:37.87	2009 Daniel Eaarly, JS	1:45.77	2009 JD Marcin, SER	1:58.2
2010 Mater Dei	1:37.45	2010 Daniel Eaarly, JS	1:44.53	2010 Troy Cisneros, MD	1:58.6
2011 Santa Margarita	1:40.25	2011 Chad Naughton, SM	1:45.64	2011 Patrick Early, SM	1:55.3
2012 Mater Dei	1:36.76	2012 James Betz, SM	1:46.39	2012 Zachary Graves, SER	1:56.2
2013 Mater Dei	1:36.43	2013 Grant Shoults, SM	1:40.99	2013 Dylan Payne, MD	1:53.8
2014 Santa Margarita	1:37.35	2014 Marc Morizono, SM	1:40.96	2014 Arturo Cerda, SM	1:54.8
2015 Santa Margarita	1:38.16	2015 Marc Morizono, SM	1:40.55	2015 Grant Shoults, SM	1:48.9
2016 Santa Margarita	1:36.39	2016 Marc Morizono, SM	1:40.23	2016 Daniel Yos, OLU	1:53.3
2017 Santa Margarita	1:35.60	2017 Payton Thomas, MD	1:41.85	2017 Alexnder Qu, SM	1:55.7
2018 Santa Margarita	1:36.08	2018 Kevin Tu, SM	1:42.24	2018 Jackson Odgers, SM	1:52.4
2019 Santa Margarita	1:36.03	2019 Noah Brune, SM	1:41.75	2019 L. Morales-Ostergaard, SM	1:53.8
2021 Santa Margarita	1:34.71	2021 Allen Cai, SM	1:39.96	2021 Keller Morgan, SM	1:50.0
2022 Mater Dei	1:35.59	2022 Jaden Ficklen, SM	1:39.35	2022 Daniel Verdolaga, SM	1:49.6
reestyle		100 Butterfly		100 Freestyle	
2000 Andy Prochnow, SJB	:22.49	2000 Jonathan Russell, SM	:53.73	2000 Andy Prochnow, SJB	:48.9
2001 Doug Ciolli, SM	:22.23	2001 Jonathan Russell, SM	:53.46	2001 Doug Ciolli, SM	:48.5
2002 Doug Ciolli, SM	:21.82	2002 Matt Sabatasso, SM			40.
2003 Doug Ciolli, SM		, and the second se	:53.26	2002 Cubie Hernandez, SM	
	:21.76	2003 Robert Hansen, MD	:54.22	2003 Scott Schauer, SER	:47.9
2004 Brent Hurley, SER	<b>:21.76</b> :21.05	2003 Robert Hansen, MD 2004 Alex Rogers, SM	:54.22 : <b>53.59</b>	2003 Scott Schauer, SER 2004 Robert Hansen, MD	:47.9 :47.2
2005 Robert Hansen, MD	:21.76 :21.05 :21.60	2003 Robert Hansen, MD 2004 Alex Rogers, SM 2005 Patrick White, MD	:54.22 : <b>53.59</b> :53.63	2003 Scott Schauer, SER 2004 Robert Hansen, MD 2005 Robert Hansen, MD	:47.9 :47.2 :47.5
2005 Robert Hansen, MD 2006 Patrick White, MD	:21.76 :21.05 :21.60 :21.24	2003 Robert Hansen, MD 2004 Alex Rogers, SM 2005 Patrick White, MD 2006 Eric Babbitt, SM	:54.22 :53.59 :53.63 :52.94	2003 Scott Schauer, SER 2004 Robert Hansen, MD 2005 Robert Hansen, MD 2006 Andrew LaForge, SER	:47.9 :47.2 :47.5 :48.8
2005 Robert Hansen, MD 2006 Patrick White, MD 2007 Patrick White, MD	:21.76 :21.05 :21.60 :21.24 :21.30	2003 Robert Hansen, MD 2004 Alex Rogers, SM 2005 Patrick White, MD 2006 Eric Babbitt, SM 2007 Tim Simo, MD	:54.22 :53.59 :53.63 :52.94 :53.24	2003 Scott Schauer, SER 2004 Robert Hansen, MD 2005 Robert Hansen, MD 2006 Andrew LaForge, SER 2007 Andrew LaForge, SER	:47.9 :47.2 :47.5 :48.8 :48.4
2005 Robert Hansen, MD 2006 Patrick White, MD 2007 Patrick White, MD 2008 Andrew LaForge, SER	:21.76 :21.05 :21.60 :21.24 :21.30 :21.34	2003 Robert Hansen, MD 2004 Alex Rogers, SM 2005 Patrick White, MD 2006 Eric Babbitt, SM 2007 Tim Simo, MD 2008 Chris Meinhold, JS	:54.22 :53.59 :53.63 :52.94 :53.24 :53.73	2003 Scott Schauer, SER 2004 Robert Hansen, MD 2005 Robert Hansen, MD 2006 Andrew LaForge, SER 2007 Andrew LaForge, SER 2008 Andrew LaForge, SER	:47.9 :47.2 :47.5 :48.8 :48.4
2005 Robert Hansen, MD 2006 Patrick White, MD 2007 Patrick White, MD 2008 Andrew LaForge, SER 2009 Tommy Jankovich, SM	:21.76 :21.05 :21.60 :21.24 :21.30 :21.34 :21.52	2003 Robert Hansen, MD 2004 Alex Rogers, SM 2005 Patrick White, MD 2006 Eric Babbitt, SM 2007 Tim Simo, MD 2008 Chris Meinhold, JS 2009 Chris Meinhold, JS	:54.22 :53.59 :53.63 :52.94 :53.24 :53.73 :52.94	2003 Scott Schauer, SER 2004 Robert Hansen, MD 2005 Robert Hansen, MD 2006 Andrew LaForge, SER 2007 Andrew LaForge, SER 2008 Andrew LaForge, SER 2009 Tommy Jankovich, SM	:47.9 :47.2 :47.5 :48.8 :48.4 :48.1 :47.4
2005 Robert Hansen, MD 2006 Patrick White, MD 2007 Patrick White, MD 2008 Andrew LaForge, SER 2009 Tommy Jankovich, SM 2010 David Guibord, MD	:21.76 :21.05 :21.60 :21.24 :21.30 :21.34 :21.52 :21.44	2003 Robert Hansen, MD 2004 Alex Rogers, SM 2005 Patrick White, MD 2006 Eric Babbitt, SM 2007 Tim Simo, MD 2008 Chris Meinhold, JS 2009 Chris Meinhold, JS 2010 Matt Rose, MD	:54.22 :53.59 :53.63 :52.94 :53.24 :53.73 :52.94 :51.86	2003 Scott Schauer, SER 2004 Robert Hansen, MD 2005 Robert Hansen, MD 2006 Andrew LaForge, SER 2007 Andrew LaForge, SER 2008 Andrew LaForge, SER 2009 Tommy Jankovich, SM 2010 Luke Hewko, SER	:47.9 :47.2 :47.5 :48.8 :48.4 :48.1 :47.4
2005 Robert Hansen, MD 2006 Patrick White, MD 2007 Patrick White, MD 2008 Andrew LaForge, SER 2009 Tommy Jankovich, SM 2010 David Guibord, MD 2011 Luke Hewko, SER	:21.76 :21.05 :21.60 :21.24 :21.30 :21.34 :21.52 :21.44 :21.17	2003 Robert Hansen, MD 2004 Alex Rogers, SM 2005 Patrick White, MD 2006 Eric Babbitt, SM 2007 Tim Simo, MD 2008 Chris Meinhold, JS 2009 Chris Meinhold, JS 2010 Matt Rose, MD 2011 James Walters, MD	:54.22 :53.59 :53.63 :52.94 :53.24 :53.73 :52.94 :51.86 :52.27	2003 Scott Schauer, SER 2004 Robert Hansen, MD 2005 Robert Hansen, MD 2006 Andrew LaForge, SER 2007 Andrew LaForge, SER 2008 Andrew LaForge, SER 2009 Tommy Jankovich, SM 2010 Luke Hewko, SER 2011 Eric Cristobal, SJB	:47.9 :47.2 :47.5 :48.8 :48.4 :47.4 :47.7
2005 Robert Hansen, MD 2006 Patrick White, MD 2007 Patrick White, MD 2008 Andrew LaForge, SER 2009 Tommy Jankovich, SM 2010 David Guibord, MD 2011 Luke Hewko, SER 2012 Dylan Payne, MD	:21.76 :21.05 :21.60 :21.24 :21.30 :21.34 :21.52 :21.44 :21.17 :21.32	2003 Robert Hansen, MD 2004 Alex Rogers, SM 2005 Patrick White, MD 2006 Eric Babbitt, SM 2007 Tim Simo, MD 2008 Chris Meinhold, JS 2009 Chris Meinhold, JS 2010 Matt Rose, MD 2011 James Walters, MD 2012 James Walters, MD	:54.22 :53.59 :53.63 :52.94 :53.24 :53.73 :52.94 :51.86 :52.27 :51.48	2003 Scott Schauer, SER 2004 Robert Hansen, MD 2005 Robert Hansen, MD 2006 Andrew LaForge, SER 2007 Andrew LaForge, SER 2008 Andrew LaForge, SER 2009 Tommy Jankovich, SM 2010 Luke Hewko, SER 2011 Eric Cristobal, SJB 2012 Matthew Payne, MD	:47.9 :47.2 :47.5 :48.8 :48.4 :48.1 :47.4 :47.7 :47.5 :48.7
2005 Robert Hansen, MD 2006 Patrick White, MD 2007 Patrick White, MD 2008 Andrew LaForge, SER 2009 Tommy Jankovich, SM 2010 David Guibord, MD 2011 Luke Hewko, SER 2012 Dylan Payne, MD 2013 James Walters, MD	:21.76 :21.05 :21.60 :21.24 :21.30 :21.34 :21.52 :21.44 :21.17 :21.32 :21.33	2003 Robert Hansen, MD 2004 Alex Rogers, SM 2005 Patrick White, MD 2006 Eric Babbitt, SM 2007 Tim Simo, MD 2008 Chris Meinhold, JS 2009 Chris Meinhold, JS 2010 Matt Rose, MD 2011 James Walters, MD 2012 James Walters, MD 2013 James Walters, MD	:54.22 :53.59 :53.63 :52.94 :53.24 :53.73 :52.94 :51.86 :52.27 :51.48 :50.70	2003 Scott Schauer, SER 2004 Robert Hansen, MD 2005 Robert Hansen, MD 2006 Andrew LaForge, SER 2007 Andrew LaForge, SER 2008 Andrew LaForge, SER 2009 Tommy Jankovich, SM 2010 Luke Hewko, SER 2011 Eric Cristobal, SJB 2012 Matthew Payne, MD 2013 Matthew Payne, MD	:47.9 :47.2 :47.5 :48.8 :48.4 :48.1 :47.4 :47.7 :47.5 :48.7
2005 Robert Hansen, MD 2006 Patrick White, MD 2007 Patrick White, MD 2008 Andrew LaForge, SER 2009 Tommy Jankovich, SM 2010 David Guibord, MD 2011 Luke Hewko, SER 2012 Dylan Payne, MD 2013 James Walters, MD 2014 Matthew Payne, MD	:21.76 :21.05 :21.60 :21.24 :21.30 :21.34 :21.52 :21.44 :21.17 :21.32	2003 Robert Hansen, MD 2004 Alex Rogers, SM 2005 Patrick White, MD 2006 Eric Babbitt, SM 2007 Tim Simo, MD 2008 Chris Meinhold, JS 2009 Chris Meinhold, JS 2010 Matt Rose, MD 2011 James Walters, MD 2012 James Walters, MD 2013 James Walters, MD 2014 Grant Shoults, SM	:54.22 :53.59 :53.63 :52.94 :53.73 :52.94 :51.86 :52.27 :51.48 :50.70 :49.26	2003 Scott Schauer, SER 2004 Robert Hansen, MD 2005 Robert Hansen, MD 2006 Andrew LaForge, SER 2007 Andrew LaForge, SER 2008 Andrew LaForge, SER 2009 Tommy Jankovich, SM 2010 Luke Hewko, SER 2011 Eric Cristobal, SJB 2012 Matthew Payne, MD 2013 Matthew Payne, MD 2014 Marc Morizono, SM	:47.9 :47.2 :47.5 :48.8 :48.4 :48.1 :47.4 :47.5 :48.7 :47.5
2005 Robert Hansen, MD 2006 Patrick White, MD 2007 Patrick White, MD 2008 Andrew LaForge, SER 2009 Tommy Jankovich, SM 2010 David Guibord, MD 2011 Luke Hewko, SER 2012 Dylan Payne, MD 2013 James Walters, MD 2014 Matthew Payne, MD 2015 Colin See, OLU	:21.76 :21.05 :21.60 :21.24 :21.30 :21.34 :21.52 :21.44 :21.17 :21.32 :21.33	2003 Robert Hansen, MD 2004 Alex Rogers, SM 2005 Patrick White, MD 2006 Eric Babbitt, SM 2007 Tim Simo, MD 2008 Chris Meinhold, JS 2009 Chris Meinhold, JS 2010 Matt Rose, MD 2011 James Walters, MD 2012 James Walters, MD 2013 James Walters, MD 2014 Grant Shoults, SM 2015 Alexander Qu, SM	:54.22 :53.59 :53.63 :52.94 :53.73 :52.94 :51.86 :52.27 :51.48 :50.70 :49.26 :50.93	2003 Scott Schauer, SER 2004 Robert Hansen, MD 2005 Robert Hansen, MD 2006 Andrew LaForge, SER 2007 Andrew LaForge, SER 2008 Andrew LaForge, SER 2009 Tommy Jankovich, SM 2010 Luke Hewko, SER 2011 Eric Cristobal, SJB 2012 Matthew Payne, MD 2013 Matthew Payne, MD 2014 Marc Morizono, SM 2015 Spencer Carroll, MD	:47.9 :47.2 :47.5 :48.8 :48.4 :47.4 :47.7 :47.5 :46.3 :47.4
2005 Robert Hansen, MD 2006 Patrick White, MD 2007 Patrick White, MD 2008 Andrew LaForge, SER 2009 Tommy Jankovich, SM 2010 David Guibord, MD 2011 Luke Hewko, SER 2012 Dylan Payne, MD 2013 James Walters, MD 2014 Matthew Payne, MD	:21.76 :21.05 :21.60 :21.24 :21.30 :21.34 :21.52 :21.44 :21.17 :21.32 :21.33 :20.99 :21.49 :20.69	2003 Robert Hansen, MD 2004 Alex Rogers, SM 2005 Patrick White, MD 2006 Eric Babbitt, SM 2007 Tim Simo, MD 2008 Chris Meinhold, JS 2009 Chris Meinhold, JS 2010 Matt Rose, MD 2011 James Walters, MD 2012 James Walters, MD 2013 James Walters, MD 2014 Grant Shoults, SM	:54.22 :53.59 :53.63 :52.94 :53.73 :52.94 :51.86 :52.27 :51.48 :50.70 :49.26	2003 Scott Schauer, SER 2004 Robert Hansen, MD 2005 Robert Hansen, MD 2006 Andrew LaForge, SER 2007 Andrew LaForge, SER 2008 Andrew LaForge, SER 2009 Tommy Jankovich, SM 2010 Luke Hewko, SER 2011 Eric Cristobal, SJB 2012 Matthew Payne, MD 2013 Matthew Payne, MD 2014 Marc Morizono, SM	:47.9 :47.2 :47.5 :48.8 :48.4 :47.4 :47.7 :47.5 :46.3 :47.4
2005 Robert Hansen, MD 2006 Patrick White, MD 2007 Patrick White, MD 2008 Andrew LaForge, SER 2009 Tommy Jankovich, SM 2010 David Guibord, MD 2011 Luke Hewko, SER 2012 Dylan Payne, MD 2013 James Walters, MD 2014 Matthew Payne, MD 2015 Colin See, OLU	:21.76 :21.05 :21.60 :21.24 :21.30 :21.34 :21.52 :21.44 :21.17 :21.32 :21.33 :20.99 :21.49	2003 Robert Hansen, MD 2004 Alex Rogers, SM 2005 Patrick White, MD 2006 Eric Babbitt, SM 2007 Tim Simo, MD 2008 Chris Meinhold, JS 2009 Chris Meinhold, JS 2010 Matt Rose, MD 2011 James Walters, MD 2012 James Walters, MD 2013 James Walters, MD 2014 Grant Shoults, SM 2015 Alexander Qu, SM	:54.22 :53.59 :53.63 :52.94 :53.73 :52.94 :51.86 :52.27 :51.48 :50.70 :49.26 :50.93	2003 Scott Schauer, SER 2004 Robert Hansen, MD 2005 Robert Hansen, MD 2006 Andrew LaForge, SER 2007 Andrew LaForge, SER 2008 Andrew LaForge, SER 2009 Tommy Jankovich, SM 2010 Luke Hewko, SER 2011 Eric Cristobal, SJB 2012 Matthew Payne, MD 2013 Matthew Payne, MD 2014 Marc Morizono, SM 2015 Spencer Carroll, MD	:47.9 :47.2 :47.5 :48.8 :48.4 :48.1 :47.4 :47.5 :48.7 :47.5 :46.3 :47.4 :44.8
2005 Robert Hansen, MD 2006 Patrick White, MD 2007 Patrick White, MD 2008 Andrew LaForge, SER 2009 Tommy Jankovich, SM 2010 David Guibord, MD 2011 Luke Hewko, SER 2012 Dylan Payne, MD 2013 James Walters, MD 2014 Matthew Payne, MD 2015 Colin See, OLU 2016 Christian Hockenbury, MD	:21.76 :21.05 :21.60 :21.24 :21.30 :21.34 :21.52 :21.44 :21.17 :21.32 :21.33 :20.99 :21.49 :20.69	2003 Robert Hansen, MD 2004 Alex Rogers, SM 2005 Patrick White, MD 2006 Eric Babbitt, SM 2007 Tim Simo, MD 2008 Chris Meinhold, JS 2009 Chris Meinhold, JS 2010 Matt Rose, MD 2011 James Walters, MD 2012 James Walters, MD 2013 James Walters, MD 2014 Grant Shoults, SM 2015 Alexander Qu, SM 2016 Alexander Qu, SM	:54.22 :53.59 :53.63 :52.94 :53.73 :52.94 :51.86 :52.27 :51.48 :50.70 :49.26 :50.93 :51.49	2003 Scott Schauer, SER 2004 Robert Hansen, MD 2005 Robert Hansen, MD 2006 Andrew LaForge, SER 2007 Andrew LaForge, SER 2008 Andrew LaForge, SER 2009 Tommy Jankovich, SM 2010 Luke Hewko, SER 2011 Eric Cristobal, SJB 2012 Matthew Payne, MD 2013 Matthew Payne, MD 2014 Marc Morizono, SM 2015 Spencer Carroll, MD 2016 Grant Shoults, SM	:47.9 :47.2 :47.5 :48.8 :48.4 :47.4 :47.7 :47.5 :46.3 :47.4 :46.0
2005 Robert Hansen, MD 2006 Patrick White, MD 2007 Patrick White, MD 2008 Andrew LaForge, SER 2009 Tommy Jankovich, SM 2010 David Guibord, MD 2011 Luke Hewko, SER 2012 Dylan Payne, MD 2013 James Walters, MD 2014 Matthew Payne, MD 2015 Colin See, OLU 2016 Christian Hockenbury, MD 2017 Christian Hockenbury, MD 2018 Christian Martinez, SER 2019 Christian Martinez, SER	:21.76 :21.76 :21.60 :21.24 :21.30 :21.34 :21.52 :21.44 :21.17 :21.32 :21.33 :20.99 :21.49 :20.69 :20.97 :20.66 :20.53	2003 Robert Hansen, MD 2004 Alex Rogers, SM 2005 Patrick White, MD 2006 Eric Babbitt, SM 2007 Tim Simo, MD 2008 Chris Meinhold, JS 2009 Chris Meinhold, JS 2010 Matt Rose, MD 2011 James Walters, MD 2012 James Walters, MD 2013 James Walters, MD 2014 Grant Shoults, SM 2015 Alexander Qu, SM 2016 Alexander Qu, SM 2017 Kevin Tu, SM 2018 Michael Maurer, SM 2019 Kevin Tu, SM	:54.22 :53.59 :53.63 :52.94 :53.24 :53.73 :52.94 :51.86 :52.27 :51.48 :50.70 :49.26 :50.93 :51.49 :50.16 :52.35 :50.39	2003 Scott Schauer, SER 2004 Robert Hansen, MD 2005 Robert Hansen, MD 2006 Andrew LaForge, SER 2007 Andrew LaForge, SER 2008 Andrew LaForge, SER 2009 Tommy Jankovich, SM 2010 Luke Hewko, SER 2011 Eric Cristobal, SJB 2012 Matthew Payne, MD 2013 Matthew Payne, MD 2014 Marc Morizono, SM 2015 Spencer Carroll, MD 2016 Grant Shoults, SM 2017 Christian Hockenbury, MD 2018 Connor McManigal, MD 2019 Christian Martinez, SER	:48.6 :47.9 :47.2 :47.5 :48.8 :48.4 :47.7 :47.5 :48.7 :47.5 :46.3 :47.4 :46.0 :46.7 :46.6
2005 Robert Hansen, MD 2006 Patrick White, MD 2007 Patrick White, MD 2008 Andrew LaForge, SER 2009 Tommy Jankovich, SM 2010 David Guibord, MD 2011 Luke Hewko, SER 2012 Dylan Payne, MD 2013 James Walters, MD 2014 Matthew Payne, MD 2015 Colin See, OLU 2016 Christian Hockenbury, MD 2017 Christian Hockenbury, MD 2018 Christian Martinez, SER	:21.76 :21.05 :21.60 :21.24 :21.30 :21.34 :21.52 :21.44 :21.17 :21.32 :21.33 :20.99 :21.49 :20.69 :20.97 :20.66	2003 Robert Hansen, MD 2004 Alex Rogers, SM 2005 Patrick White, MD 2006 Eric Babbitt, SM 2007 Tim Simo, MD 2008 Chris Meinhold, JS 2009 Chris Meinhold, JS 2010 Matt Rose, MD 2011 James Walters, MD 2012 James Walters, MD 2013 James Walters, MD 2014 Grant Shoults, SM 2015 Alexander Qu, SM 2016 Alexander Qu, SM 2017 Kevin Tu, SM 2018 Michael Maurer, SM	:54.22 :53.59 :53.63 :52.94 :53.24 :53.73 :52.94 :51.86 :52.27 :51.48 :50.70 :49.26 :50.93 :51.49 :50.16 :52.35	2003 Scott Schauer, SER 2004 Robert Hansen, MD 2005 Robert Hansen, MD 2006 Andrew LaForge, SER 2007 Andrew LaForge, SER 2008 Andrew LaForge, SER 2009 Tommy Jankovich, SM 2010 Luke Hewko, SER 2011 Eric Cristobal, SJB 2012 Matthew Payne, MD 2013 Matthew Payne, MD 2014 Marc Morizono, SM 2015 Spencer Carroll, MD 2016 Grant Shoults, SM 2017 Christian Hockenbury, MD 2018 Connor McManigal, MD	:47.9 :47.2 :47.5 :48.8 :48.4 :47.4 :47.7 :47.5 :46.3 :47.4 :46.0 :46.7





### Trinity League Champions-Boys Varsity

500 Freestyle		200 Freestyle Relay		100 Backstroke	
2000 Edmund Herlihy, SM	4:45.46	2000 Santa Margarita	1:30.85	2000 Harris Radie, SM	:53.06
2001 Adam Hewko, SER	4:32.99	2001 Santa Margarita	1:31.81	2001 Vince Bevins, SER	:55.95
2002 Adam Hewko, SER	4:38.65	2002 Servite	1:29.14	2002 Vince Bevins, SER	:55.01
2003 Bryce Cullinane, SM	4:52.80	2003 Servite	1:27.94	2003 Andrew Simo, MD	:55.00
2004 Bryce Cullinane, SM	4:42.57	2004 Servite	1:29.50	2004 Andrew Simo, MD	:53.57
2005 Brett Chamberlain, SM	4:46.55	2005 Santa Margarita	1:31.67	2005 Andrew Simo, MD	:53.59
2006 Brett Chamberlain, SM	4:46.20	2006 Santa Margarita	1:31.66	2006 Patrick White, MD	:54.62
2007 Patrick White, MD	4:34.87	2007 Santa Margarita	1:31.20	2007 Joshua Luebke, SER	:56.31
2008 Patrick White, MD	4:32.40	2008 Servite	1:28.96	2008 Garrison Nauman, SM	:56.87
2009 Daniel Early, JS	4:42.80	2009 Santa Margarita	1:27.56	2009 Garrison Nauman, SM	:55.82
2010 Daniel Early, JS	4:35.90	2010 Mater Dei	1:28.08	2010 Garrison Nauman, SM	:53.62
2011 Patrick Early, SM	4:44.60	2011 Servite	1:29.95	2011 Luke Hewko, SER	:52.97
2012 Chris Taber, SM	4:39.94	2012 Mater Dei	1:27.54	2012 Zachary Graves, SER	:53.68
2013 Grant Shoults, SM	4:31.41	2013 Mater Dei	1:27.04	2013 Max Walsh, SM	:53.14
2014 Jerad Kaskawal, SER	4:27.62	2014 Mater Dei	1:26.28	2014 Daniel Yos, OLU	:52.45
2015 Stephen Marcin, SER	4:30.48	2015 Mater Dei	1:26.63	2015 Grant Shoults, SM	:51.04
2016 Marc Morizono, SM	4:32.73	2016 Mater Dei	1:25.61	2016 Kevin Tu, SM	:51.63
2017 Noah Brune, SM	4:34.20	2017 Mater Dei	1:25.14	2017 Kevin Tu, SM	:50.60
2018 Kenneth Woodsum, JS	4:42.90	2018 Servite	1:25.01	2018 Kevin Tu, SM	:50.36
2019 Noah Brune, SM	4:29.30	2019 Santa Margarita	1:26.55	2019 Kevin Tu, SM	:51.00
2021 Alexandru Ispas, SM	4:30.92	2021 Santa Margarita	1:24.86	2021 Ramon Jiang, SM	:51.05
2022 Tony Ju, SM	4:34.12	2022 Santa Margarita	1:23.12	2022 Ramon Jiang, SM	:49.57
100 Breaststroke		400 Freestyle Relay		Diving	
	1:06.51		3:23.24	-	588.30
2000 Matt Sabatasso, SM	1:06.51 1:02.07	2000 Santa Margarita	3:23.24 3:17.08	2000 Michael Hilde, SER	588.30 <b>262.95</b>
				-	
2000 Matt Sabatasso, SM 2001 Harris Radie, SM	1:02.07	2000 Santa Margarita 2001 Santa Margarita	3:17.08	2000 Michael Hilde, SER 2001 Nick Helvey, SM	
2000 Matt Sabatasso, SM 2001 Harris Radie, SM 2002 Mike Cavander, SM	1:02.07 1:02.39	2000 Santa Margarita 2001 Santa Margarita 2002 Servite	<b>3:17.08</b> 3:16.93	2000 Michael Hilde, SER 2001 Nick Helvey, SM 2002 NA	
2000 Matt Sabatasso, SM 2001 Harris Radie, SM 2002 Mike Cavander, SM 2003 Adam Hewko, SER	1:02.07 1:02.39 :59.84	2000 Santa Margarita 2001 Santa Margarita 2002 Servite 2003 Servite	<b>3:17.08</b> 3:16.93 3:15.34	2000 Michael Hilde, SER 2001 Nick Helvey, SM 2002 NA 2003 NA	
2000 Matt Sabatasso, SM 2001 Harris Radie, SM 2002 Mike Cavander, SM 2003 Adam Hewko, SER 2004 Adam Hewko, SER	1:02.07 1:02.39 :59.84 :58.97	2000 Santa Margarita 2001 Santa Margarita 2002 Servite 2003 Servite 2004 Servite	<b>3:17.08</b> 3:16.93 3:15.34 3:18.15	2000 Michael Hilde, SER <b>2001 Nick Helvey, SM</b> 2002 NA 2003 NA 2004 NA	
2000 Matt Sabatasso, SM 2001 Harris Radie, SM 2002 Mike Cavander, SM 2003 Adam Hewko, SER 2004 Adam Hewko, SER 2005 Rickey Wilson, SM	1:02.07 1:02.39 :59.84 :58.97 1:02.58	2000 Santa Margarita 2001 Santa Margarita 2002 Servite 2003 Servite 2004 Servite 2005 Mater Dei	3:17.08 3:16.93 3:15.34 3:18.15 3:18.41	2000 Michael Hilde, SER <b>2001 Nick Helvey, SM</b> 2002 NA 2003 NA 2004 NA 2005 NA	
2000 Matt Sabatasso, SM 2001 Harris Radie, SM 2002 Mike Cavander, SM 2003 Adam Hewko, SER 2004 Adam Hewko, SER 2005 Rickey Wilson, SM 2006 Rickey Wilson, SM	1:02.07 1:02.39 :59.84 :58.97 1:02.58 1:00.89	2000 Santa Margarita 2001 Santa Margarita 2002 Servite 2003 Servite 2004 Servite 2005 Mater Dei 2006 Santa Margarita	3:17.08 3:16.93 3:15.34 3:18.15 3:18.41 3:17.65	2000 Michael Hilde, SER 2001 Nick Helvey, SM 2002 NA 2003 NA 2004 NA 2005 NA 2006 NA	
2000 Matt Sabatasso, SM 2001 Harris Radie, SM 2002 Mike Cavander, SM 2003 Adam Hewko, SER 2004 Adam Hewko, SER 2005 Rickey Wilson, SM 2006 Rickey Wilson, SM 2007 Mark Reese, SM	1:02.07 1:02.39 :59.84 :58.97 1:02.58 1:00.89 1:00.04	2000 Santa Margarita 2001 Santa Margarita 2002 Servite 2003 Servite 2004 Servite 2005 Mater Dei 2006 Santa Margarita 2007 Santa Margarita	3:17.08 3:16.93 3:15.34 3:18.15 3:18.41 3:17.65 3:21.29	2000 Michael Hilde, SER  2001 Nick Helvey, SM  2002 NA  2003 NA  2004 NA  2005 NA  2006 NA  2007 NA	
2000 Matt Sabatasso, SM 2001 Harris Radie, SM 2002 Mike Cavander, SM 2003 Adam Hewko, SER 2004 Adam Hewko, SER 2005 Rickey Wilson, SM 2006 Rickey Wilson, SM 2007 Mark Reese, SM 2008 Mark Reese, SM	1:02.07 1:02.39 :59.84 :58.97 1:02.58 1:00.89 1:00.04 :59.45	2000 Santa Margarita 2001 Santa Margarita 2002 Servite 2003 Servite 2004 Servite 2005 Mater Dei 2006 Santa Margarita 2007 Santa Margarita 2008 Santa Margarita	3:17.08 3:16.93 3:15.34 3:18.15 3:18.41 3:17.65 3:21.29 3:19.86	2000 Michael Hilde, SER 2001 Nick Helvey, SM 2002 NA 2003 NA 2004 NA 2005 NA 2006 NA 2007 NA 2008 NA	262.95
2000 Matt Sabatasso, SM 2001 Harris Radie, SM 2002 Mike Cavander, SM 2003 Adam Hewko, SER 2004 Adam Hewko, SER 2005 Rickey Wilson, SM 2006 Rickey Wilson, SM 2007 Mark Reese, SM 2008 Mark Reese, SM	1:02.07 1:02.39 :59.84 :58.97 1:02.58 1:00.89 1:00.04 :59.45 :58.76	2000 Santa Margarita 2001 Santa Margarita 2002 Servite 2003 Servite 2004 Servite 2005 Mater Dei 2006 Santa Margarita 2007 Santa Margarita 2008 Santa Margarita 2009 Jserra	3:17.08 3:16.93 3:15.34 3:18.15 3:18.41 3:17.65 3:21.29 3:19.86 3:17.18	2000 Michael Hilde, SER 2001 Nick Helvey, SM 2002 NA 2003 NA 2004 NA 2005 NA 2006 NA 2007 NA 2008 NA 2008 NA 2009 Conor Murphy, SM	262.95 375.90
2000 Matt Sabatasso, SM 2001 Harris Radie, SM 2002 Mike Cavander, SM 2003 Adam Hewko, SER 2004 Adam Hewko, SER 2005 Rickey Wilson, SM 2006 Rickey Wilson, SM 2007 Mark Reese, SM 2008 Mark Reese, SM 2009 Mark Reese, SM	1:02.07 1:02.39 :59.84 :58.97 1:02.58 1:00.89 1:00.04 :59.45 :58.76 1:00.27	2000 Santa Margarita 2001 Santa Margarita 2002 Servite 2003 Servite 2004 Servite 2005 Mater Dei 2006 Santa Margarita 2007 Santa Margarita 2008 Santa Margarita 2009 Jserra 2010 Mater Dei	3:17.08 3:16.93 3:15.34 3:18.15 3:18.41 3:17.65 3:21.29 3:19.86 3:17.18 3:12.49	2000 Michael Hilde, SER 2001 Nick Helvey, SM 2002 NA 2003 NA 2004 NA 2005 NA 2006 NA 2007 NA 2008 NA 2009 Conor Murphy, SM 2010 Conor Murphy, SM	262.95 375.90
2000 Matt Sabatasso, SM 2001 Harris Radie, SM 2002 Mike Cavander, SM 2003 Adam Hewko, SER 2004 Adam Hewko, SER 2005 Rickey Wilson, SM 2006 Rickey Wilson, SM 2007 Mark Reese, SM 2008 Mark Reese, SM 2010 Guibord/Hammond MD 2011 Josh Anatalio, SJB	1:02.07 1:02.39 :59.84 :58.97 1:02.58 1:00.89 1:00.04 :59.45 :58.76 1:00.27 1:01.32	2000 Santa Margarita 2001 Santa Margarita 2002 Servite 2003 Servite 2004 Servite 2005 Mater Dei 2006 Santa Margarita 2007 Santa Margarita 2008 Santa Margarita 2009 Jserra 2010 Mater Dei 2011 Servite	3:17.08 3:16.93 3:15.34 3:18.15 3:18.41 3:17.65 3:21.29 3:19.86 3:17.18 3:12.49 3:15.70	2000 Michael Hilde, SER 2001 Nick Helvey, SM 2002 NA 2003 NA 2004 NA 2005 NA 2006 NA 2007 NA 2008 NA 2009 Conor Murphy, SM 2010 Conor Murphy, SM	262.95 375.90 454.40
2000 Matt Sabatasso, SM 2001 Harris Radie, SM 2002 Mike Cavander, SM 2003 Adam Hewko, SER 2004 Adam Hewko, SER 2005 Rickey Wilson, SM 2006 Rickey Wilson, SM 2007 Mark Reese, SM 2008 Mark Reese, SM 2010 Guibord/Hammond MD 2011 Josh Anatalio, SJB 2012 Dylan Payne, MD	1:02.07 1:02.39 :59.84 :58.97 1:02.58 1:00.89 1:00.04 :59.45 :58.76 1:00.27 1:01.32 :57.55	2000 Santa Margarita 2001 Santa Margarita 2002 Servite 2003 Servite 2004 Servite 2005 Mater Dei 2006 Santa Margarita 2007 Santa Margarita 2008 Santa Margarita 2009 Jserra 2010 Mater Dei 2011 Servite 2012 Mater Dei	3:17.08 3:16.93 3:15.34 3:18.15 3:18.41 3:17.65 3:21.29 3:19.86 3:17.18 3:12.49 3:15.70 3:14.99	2000 Michael Hilde, SER  2001 Nick Helvey, SM  2002 NA  2003 NA  2004 NA  2005 NA  2006 NA  2007 NA  2008 NA  2009 Conor Murphy, SM  2010 Conor Murphy, SM  2011 NA  2012 Leopoldo Wiviott, MD	375.90 454.40 267.15
2000 Matt Sabatasso, SM 2001 Harris Radie, SM 2002 Mike Cavander, SM 2003 Adam Hewko, SER 2004 Adam Hewko, SER 2005 Rickey Wilson, SM 2006 Rickey Wilson, SM 2007 Mark Reese, SM 2008 Mark Reese, SM 2010 Guibord/Hammond MD 2011 Josh Anatalio, SJB 2012 Dylan Payne, MD 2013 Dylan Payne, MD	1:02.07 1:02.39 :59.84 :58.97 1:02.58 1:00.89 1:00.04 :59.45 :58.76 1:00.27 1:01.32 :57.55 :56.71	2000 Santa Margarita 2001 Santa Margarita 2002 Servite 2003 Servite 2004 Servite 2005 Mater Dei 2006 Santa Margarita 2007 Santa Margarita 2008 Santa Margarita 2009 Jserra 2010 Mater Dei 2011 Servite 2012 Mater Dei 2013 Santa Margarita	3:17.08 3:16.93 3:15.34 3:18.15 3:18.41 3:17.65 3:21.29 3:19.86 3:17.18 3:12.49 3:15.70 3:14.99 3:13.35	2000 Michael Hilde, SER  2001 Nick Helvey, SM  2002 NA  2003 NA  2004 NA  2005 NA  2006 NA  2007 NA  2008 NA  2009 Conor Murphy, SM  2010 Conor Murphy, SM  2011 NA  2012 Leopoldo Wiviott, MD  2013 Peter Menke, SM	375.90 454.40 267.15 338.20
2000 Matt Sabatasso, SM 2001 Harris Radie, SM 2002 Mike Cavander, SM 2003 Adam Hewko, SER 2004 Adam Hewko, SER 2005 Rickey Wilson, SM 2006 Rickey Wilson, SM 2007 Mark Reese, SM 2008 Mark Reese, SM 2010 Guibord/Hammond MD 2011 Josh Anatalio, SJB 2012 Dylan Payne, MD 2013 Dylan Payne, MD 2014 Arturo Cerda, SM	1:02.07 1:02.39 :59.84 :58.97 1:02.58 1:00.89 1:00.04 :59.45 :58.76 1:00.27 1:01.32 :57.55 :56.71 :59.48	2000 Santa Margarita 2001 Santa Margarita 2002 Servite 2003 Servite 2004 Servite 2005 Mater Dei 2006 Santa Margarita 2007 Santa Margarita 2008 Santa Margarita 2009 Jserra 2010 Mater Dei 2011 Servite 2012 Mater Dei 2013 Santa Margarita 2014 Santa Margarita	3:17.08 3:16.93 3:15.34 3:18.15 3:18.41 3:17.65 3:21.29 3:19.86 3:17.18 3:12.49 3:15.70 3:14.99 3:13.35 3:07.06	2000 Michael Hilde, SER  2001 Nick Helvey, SM  2002 NA  2003 NA  2004 NA  2005 NA  2006 NA  2007 NA  2008 NA  2009 Conor Murphy, SM  2010 Conor Murphy, SM  2011 NA  2012 Leopoldo Wiviott, MD  2013 Peter Menke, SM  2014 Peter Menke, SM	375.90 454.40 267.15 338.20 321.95
2000 Matt Sabatasso, SM 2001 Harris Radie, SM 2002 Mike Cavander, SM 2003 Adam Hewko, SER 2004 Adam Hewko, SER 2005 Rickey Wilson, SM 2006 Rickey Wilson, SM 2007 Mark Reese, SM 2008 Mark Reese, SM 2010 Guibord/Hammond MD 2011 Josh Anatalio, SJB 2012 Dylan Payne, MD 2013 Dylan Payne, MD 2014 Arturo Cerda, SM 2015 Alexander Qu, SM	1:02.07 1:02.39 :59.84 :58.97 1:02.58 1:00.89 1:00.04 :59.45 :58.76 1:00.27 1:01.32 :57.55 :56.71 :59.48 :58.75	2000 Santa Margarita 2001 Santa Margarita 2002 Servite 2003 Servite 2004 Servite 2005 Mater Dei 2006 Santa Margarita 2007 Santa Margarita 2008 Santa Margarita 2009 Jserra 2010 Mater Dei 2011 Servite 2012 Mater Dei 2013 Santa Margarita 2014 Santa Margarita 2015 Santa Margarita	3:17.08 3:16.93 3:15.34 3:18.15 3:18.41 3:17.65 3:21.29 3:19.86 3:17.18 3:12.49 3:15.70 3:14.99 3:13.35 3:07.06 3:07.88	2000 Michael Hilde, SER  2001 Nick Helvey, SM  2002 NA  2003 NA  2004 NA  2005 NA  2006 NA  2007 NA  2008 NA  2009 Conor Murphy, SM  2010 Conor Murphy, SM  2011 NA  2012 Leopoldo Wiviott, MD  2013 Peter Menke, SM  2014 Peter Menke, SM	375.90 454.40 267.15 338.20 321.95 388.30
2000 Matt Sabatasso, SM 2001 Harris Radie, SM 2002 Mike Cavander, SM 2003 Adam Hewko, SER 2004 Adam Hewko, SER 2005 Rickey Wilson, SM 2006 Rickey Wilson, SM 2007 Mark Reese, SM 2008 Mark Reese, SM 2010 Guibord/Hammond MD 2011 Josh Anatalio, SJB 2012 Dylan Payne, MD 2013 Dylan Payne, MD 2014 Arturo Cerda, SM 2015 Alexander Qu, SM 2016 Alexander Qu, SM	1:02.07 1:02.39 :59.84 :58.97 1:02.58 1:00.89 1:00.04 :59.45 :58.76 1:00.27 1:01.32 :57.55 :56.71 :59.48 :58.75 :57.77	2000 Santa Margarita 2001 Santa Margarita 2002 Servite 2003 Servite 2004 Servite 2005 Mater Dei 2006 Santa Margarita 2007 Santa Margarita 2008 Santa Margarita 2009 Jserra 2010 Mater Dei 2011 Servite 2012 Mater Dei 2013 Santa Margarita 2014 Santa Margarita 2015 Santa Margarita 2016 Santa Margarita	3:17.08 3:16.93 3:15.34 3:18.15 3:18.41 3:17.65 3:21.29 3:19.86 3:17.18 3:12.49 3:15.70 3:14.99 3:13.35 3:07.06 3:07.88 3:07.08	2000 Michael Hilde, SER  2001 Nick Helvey, SM  2002 NA  2003 NA  2004 NA  2005 NA  2006 NA  2007 NA  2008 NA  2009 Conor Murphy, SM  2010 Conor Murphy, SM  2011 NA  2012 Leopoldo Wiviott, MD  2013 Peter Menke, SM  2014 Peter Menke, SM  2015 Peter Menke, SM  2016 Peter Menke, SM	375.90 454.40 267.15 338.20 321.95 388.30 339.05
2000 Matt Sabatasso, SM 2001 Harris Radie, SM 2002 Mike Cavander, SM 2003 Adam Hewko, SER 2004 Adam Hewko, SER 2005 Rickey Wilson, SM 2006 Rickey Wilson, SM 2007 Mark Reese, SM 2008 Mark Reese, SM 2009 Mark Reese, SM 2010 Guibord/Hammond MD 2011 Josh Anatalio, SJB 2012 Dylan Payne, MD 2013 Dylan Payne, MD 2014 Arturo Cerda, SM 2015 Alexander Qu, SM 2016 Alexander Qu, SM	1:02.07 1:02.39 :59.84 :58.97 1:02.58 1:00.89 1:00.04 :59.45 :58.76 1:00.27 1:01.32 :57.55 :56.71 :59.48 :58.75 :57.77 :57.38	2000 Santa Margarita 2001 Santa Margarita 2002 Servite 2003 Servite 2004 Servite 2005 Mater Dei 2006 Santa Margarita 2007 Santa Margarita 2008 Santa Margarita 2009 Jserra 2010 Mater Dei 2011 Servite 2012 Mater Dei 2013 Santa Margarita 2014 Santa Margarita 2015 Santa Margarita 2016 Santa Margarita 2016 Santa Margarita 2017 Mater Dei	3:17.08 3:16.93 3:15.34 3:18.15 3:18.41 3:17.65 3:21.29 3:19.86 3:17.18 3:12.49 3:15.70 3:14.99 3:13.35 3:07.06 3:07.88 3:07.08	2000 Michael Hilde, SER 2001 Nick Helvey, SM 2002 NA 2003 NA 2004 NA 2005 NA 2006 NA 2007 NA 2008 NA 2009 Conor Murphy, SM 2010 Conor Murphy, SM 2011 NA 2012 Leopoldo Wiviott, MD 2013 Peter Menke, SM 2014 Peter Menke, SM 2015 Peter Menke, SM 2016 Peter Menke, SM 2017 Juan Cerda, SM	375.90 454.40 267.15 338.20 321.95 388.30 339.05 475.50
2000 Matt Sabatasso, SM 2001 Harris Radie, SM 2002 Mike Cavander, SM 2003 Adam Hewko, SER 2004 Adam Hewko, SER 2005 Rickey Wilson, SM 2006 Rickey Wilson, SM 2007 Mark Reese, SM 2008 Mark Reese, SM 2009 Mark Reese, SM 2010 Guibord/Hammond MD 2011 Josh Anatalio, SJB 2012 Dylan Payne, MD 2013 Dylan Payne, MD 2014 Arturo Cerda, SM 2015 Alexander Qu, SM 2016 Alexander Qu, SM 2017 Alexander Qu, SM 2018 Jackson Odgers, SM	1:02.07 1:02.39 :59.84 :58.97 1:02.58 1:00.89 1:00.04 :59.45 :58.76 1:00.27 1:01.32 :57.55 :56.71 :59.48 :58.75 :57.77 :57.38 :58.99	2000 Santa Margarita 2001 Santa Margarita 2002 Servite 2003 Servite 2004 Servite 2005 Mater Dei 2006 Santa Margarita 2007 Santa Margarita 2008 Santa Margarita 2009 Jserra 2010 Mater Dei 2011 Servite 2012 Mater Dei 2013 Santa Margarita 2014 Santa Margarita 2015 Santa Margarita 2016 Santa Margarita 2017 Mater Dei 2018 Mater Dei 2018 Mater Dei	3:17.08 3:16.93 3:15.34 3:18.15 3:18.41 3:17.65 3:21.29 3:19.86 3:17.18 3:12.49 3:15.70 3:14.99 3:13.35 3:07.06 3:07.88 3:07.08 3:07.39 3:09.23	2000 Michael Hilde, SER 2001 Nick Helvey, SM 2002 NA 2003 NA 2004 NA 2004 NA 2005 NA 2006 NA 2007 NA 2008 NA 2009 Conor Murphy, SM 2010 Conor Murphy, SM 2011 NA 2012 Leopoldo Wiviott, MD 2013 Peter Menke, SM 2014 Peter Menke, SM 2015 Peter Menke, SM 2016 Peter Menke, SM 2017 Juan Cerda, SM 2018 Nicholas Leavell, SM	375.90 454.40 267.15 338.20 321.95 388.30 339.05 475.50 492.35



### **Trinity League Champions-Boys Varsity**



#### **Team Champions**

#### 2000 Santa Margarita 569.50 2001 Santa Margarita 664.50 2002 Servite 664.00 2003 Servite 646.50 2004 Servite 612.00 2005 Santa Margarita 616.00 2006 Santa Margarita 656.00 2007 Santa Margarita 542.00 2008 Santa Margarita 567.50 2009 Santa Margarita 503.50 2010 Servite 369.00 2011 Santa Margarita 519.00 2012 Mater Dei 532.00 2013 Santa Margarita 554.00 2014 Santa Margarita 609.50 2015 Mater Dei 580.00 2016 Mater Dei 594.50 2017 Mater Dei 579.50 2018 Santa Margarita 523.50 2019 Santa Margarita 594.00 2021 Santa Margarita 708.50 2022 Santa Margarita 631.00

#### Swimmer of the Year

2000	Jonathan Russell, SM
	Harris Radie, SM
2001	Jonathan Russell, SM
	Harris Radie, SM
	Doug Ciolli, SM
2002	Adam Hewko, SER
2003	Adam Hewko, SER
	Scott Schauer, SER
2004	Adam Hewko, SER
2005	Eric Babbitt, SM
	Brett Chamberlain, SM
2006	Brett Chamberlain, SM
2007	Rickey Wilson, SM
2008	Andrew LaForge, SER
2009	Tommy Jankovich, SM
2010	David Guibord, MD
2011	Luke Hewko, SER
2012	Dylan Payne, MD
2013	Dylan Payne, MD
2014	Grant Shoults, SM

2015 Grant Shoults, SM
Alexander Qu, SM
2016 Marc Morizono, SM
2017 Christian Hockenbury, MD
2018 Jackson Odgers, SM
2019 Kevin Tu, SM
2021 Allen Cai, SM
Ramon Jiang, SM
2022 Tony Ju, SM
Bode Brinkema, JS



Junior Jerry Yan blasted to two CIF State swims in the 100 back and 100 fly in 2022.



### Trinity League Champions-Girls Junior Varsity

2023

*	Short	Distance	in	2000
	SHOLL	Distance	ш	2000

200 Medley Relay	
2000 Santa Margarita	2:05.08
2001 Mater Dei	2:08.78
2002 Santa Margarita	2:05.65
2003 Santa Margarita	2:08.35
2004 Santa Margarita	2:07.10
2005 Santa Margarita	2:03.00
2006 Santa Margarita	2:08.31
2007 Rosary	2:10.22
2008 Santa Margarita	2:06.29
2009 Santa Margarita	2:07.16
2010 Santa Margarita	2:00.22
2011 Santa Margarita	2:01.85
2012 Santa Margarita	2:01.70
2013 Santa Margarita	2:02.79
2014 Santa Margarita	1:54.39
2015 Santa Margarita	1:56.76
2016 Santa Margarita	1:55.66
2017 Santa Margarita	1:55.47
2018 Santa Margarita	1:53.00
2019 Santa Margarita	1:55.38
2021 Santa Margarita	1:56.91
2022 Santa Margarita	1:51.52

200 Freestyle	
2000 Darcy Mulhaupt, SM	2:11.22
2001 Joann Groff, SM	2:11.96
2002 Alex McLain, SM	2:15.15
2003 Vanessa Gonzalez, SM	2:10.92
2004 Alex McLain, SM	2:10.88
2005 Kacey Anderson, SM	2:08.19
2006 Mackenzie Maurer, SM	2:12.55
2007 Julia Brown, SM	2:10.54
2008 Mary Martin, SM	2:08.16
2009 Dante Luke, SM	2:11.03
2010 Morgan Martinez, SM	2:11.78
2011 Morgan Martinez, SM	2:05.40
2012 Kelli Baumgardner, SM	2:02.15
2013 Kelli Baumgardner, SM	1:57.71
2014 Kelli Baumgardner, SM	2:03.38
2015 Hannah Ashbrook, SM	1:59.71
2016 Abigail Nugent, SM	1:58.95
2017 Vanessa Kane, SM	2:03.00
2018 Bailey Woinarowicz, SM	2:03.76
2019 Sophia Green, MD	2:01.20
2021 Mila Drakeford, SM	2:01.39
2022 Haasini Prabhakar, SM	1:56.37

· Short Distance in 2	.000
200 Individual Medley	
2000 Jessica Ahlering, SM	1:08.93
2001 Alexis Beamer, MD	2:31.06
2002 Chloe Martin, MD	2:25.46
2003 Taylor Smith, SM	2:34.19
2004 Taylor Lockett, SM	2:33.43
2005 Vanessa Gonzalez, SM	2:33.63
2006 Allison Beck, SM	2:33.98
2007 Allison Beck, SM	2:34.05
2008 Mackenzie Beck, SM	2:32.44
2009 Shannon Scola, SM	2:35.61
2010 Kelly Ryan, SM	2:35.96
2011 Ali Kraft, SM	2:26.22
2012 Jordan Lee, SM	2:19.64
2013 Riley Beeler, SM	2:16.04
2014 Jordan Lee, SM	2:18.82
2015 Teresa Cerda, SM	2:14.09
2016 Amber Henmi, SM	2:16.32
2017 Amber Henmi, SM	2:14.46
2018 Caitlin Caruso, SM	2:10.57
2019 Leila Kezelman, SM	2:14.88
2021 Makenna Wilson, SM	2:12.68
2022 Leah Healy, SM	2:11.65

2000 Kelsey Caulu	m, MD	:26.84
2001 Haley Hennii	ngson, SM	:27.87
2002 Carly Conner	s, MD	:27.81
2003 Kristen Haug	en, MD	:27.37
2004 Lindsay Peck	cham, SM	:26.72
2005 Kristin Palas	e, SM	:27.05
2006 Alexa Fuller	, SM	:28.06
2007 Katie Rigler,	ROS	:26.96
2008 Megan Arms	trong, JS	:26.75
2009 Kacie Hogan	, SM	:28.34
2010 Carina Carb	allo, SM	:27.19
2011 Emily Hamar	nn, SM	:25.87
2012 Sharon Li, SM	М	:27.46
2013 Sophia Baia,	SM	:25.49
2014 Sophia Baia,	SM	:25.01

:26.34

:25.75

:25.39

:24.69

:25.13

:25.16

:24.46

50 Freestyle

N RM	ttertiy		
2000	Rachel Gergen, MD	:30.03	×
2001	Brianne Murphy, MD	1:11.12	
2002	Vanessa Hall, SM	1:10.84	
2003	Veronica Romero, BM	1:12.69	
2004	Brianna Delfin, MD	1:08.65	
2005	Kacey Anderson, SM	1:05.74	
2006	Lyndsay Hilde, SM	1:11.07	
2007	Nicole Cook, MD	1:11.28	
2008	Kacie Hogan, SM	1:09.38	
2009	Shannon Scola, SM	1:09.21	
2010	Tessa deRecat, SM	1:08.52	
2011	Tessa deRecat, SM	1:04.17	
2012	Jordan Lee, SM	1:02.68	
2013	Sarah Niemi, SM	1:01.73	
2014	Sarah Niemi, SM	1:00.16	
2015	Sarah Niemi, SM	1:01.89	
2016	Stephanie Morris, SM	1:04.22	
2017	Alicia Stewart, SM	1:02.07	
2018	Alicia Stewart, SM	:59.24	
2019	Alicia Stewart, SM	1:01.57	
2021	Leah Healy, SM	:59.99	
2022	Haasini Prabhakar, SM	:57.07	

100 Freestyle	
2000 Mandy Dutton, MD	:59.70
2001 Lindsay Vaughn, SM	1:00.25
2002 Kacy Kunkel, SM	:58.57
2003 Kristen Haugen, MD	:59.31
2004 Nicole Kaiser, MD	:59.31
2005 Kristin Palase, SM	1:00.22
2006 Alexa Fuller, SM	1:01.40
2007 Katie Rigler, ROS	:58.67
2008 Lauren Sanvido, SM	:59.84
2009 Crista Beach, SM	1:01.98
2010 Carina Carballo, SM	:59.82
2011 Emily Hamann, SM	:57.88
2012 Morgan Martinez, SM	:57.36
2013 Sophia Baia, SM	:55.99
2014 Sophia Baia, SM	:54.32
2015 Teresa Cerda, SM	:55.34
2016 Amber Henmi, SM	:56.93
2017 Alicia Stewart, SM	:55.51
2018 Maya Pinedo, SM	:53.69
2019 Maya Pinedo, SM	:55.65
2021 Kaitlyn Kreb, SM	:55.58
2022 Morgan Hoppe, SM	:53.37



2015 Sarah Niemi, SM

2016 Brooke Sloman, MD

2017 Tina Doherty, SM

2018 Maya Pinedo, SM

2019 Maya Pinedo, SM

2021 Kaitlyn Kreb, SM

2022 Morgan Hoppe, SM

500 Freestyle

2000 Darcy Mulhaupt, SM

### **Trinity League Champions-Girls Junior Varsity**

100 Backstroke

2000 Kristen Carfioli, SM

1:49.67

200 Freestyle Relay

2000 Mater Dei

6:01.55



:31.79 \*

2000 Darcy Mulhaupt, SM	6:01.55	2000 Mater Dei	1:49.67	2000 Kristen Carfioli, SM	:31.79 *
2001 Lauren Welch, SM	5:59.49	2001 Santa Margarita	1:51.99	2001 Anne Markel, SM	1:10.40
2002 Erica Laughlin, SM	6:07.14	2002 Mater Dei	1:53.14	2002 Chloe Martin, MD	1:08.41
2003 Vanessa Gonzalez, SM	6:01.07	2003 Santa Margarita	1:52.38	2003 Stephanie Franz, SM	1:07.36
2004 Stephanie Lavayen, SM	5:52.00	2004 Santa Margarita	1:50.97	2004 Karen Heisler, SM	1:11.83
2005 Ashley Novack, SM	5:49.40	2005 Santa Margarita	1:51.34	2005 Lyndsay Hilde, SM	1:12.02
2006 Ashley Novack, SM	5:58.13	2006 Santa Margarita	1:54.24	2006 Allison Beck, SM	1:12.51
2007 Julia Brown, SM	5:53.40	2007 Rosary	1:52.03	2007 Theresa Flanagan, ROS	1:11.33
2008 Mary Martin, SM	5:43.53	2008 Santa Margarita	1:52.99	2008 Allison Pulley, SM	1:10.26
2009 Dante Luke, SM	5:58.79	2009 Santa Margarita	1:54.07	2009 Kacie Hogan, SM	1:09.70
2010 Morgan Martinez, SM	5:42.69	2010 Santa Margarita	1:56.69	2010 Olivia Romo, SM	1:07.64
2011 Morgan Martinez, SM	5:30.60	2011 Santa Margarita	1:49.97	2011 Ali Kraft, SM	1:08.03
2012 Kelli Baumgardner, SM	5:23.77	2012 Santa Margarita	1:50.75	2012 Morgan Martinez, SM	1:04.19
2013 Kelli Baumgardner, SM	5:14.38	2013 Santa Margarita	1:44.41	2013 Sarah Niemi, SM	1:04.24
2014 Kelli Baumgardner, SM	5:22.14	2014 Santa Margarita	1:45.86	2014 Grace Dawson, SM	1:03.19
2015 Caroline Needell, SM	5:15.26	2015 Santa Margarita	1:47.51	2015 Abigail Nugent, SM	1:04.31
2016 Caroline Needell, SM	5:18.22	2016 Santa Margarita	1:47.10	2016 Abigail Nugent, SM	1:01.16
2017 Jessica Leckich, SM	5:25.67	2017 Mater Dei	1:45.67	2017 Tyler Johnson, SM	1:03.39
2018 Fernanda Navarro, SM	5:26.27	2018 Santa Margarita	1:43.61	2018 Andrea Smith, SM	1:01.68
2019 Mary Kate Tracy, SM	5:31.03	2019 Santa Margarita	1:44.08	2019 Andrea Smith, SM	1:01.44
2021 Kailia Utley, MD	4:54.51	2021 Santa Margarita	1:43.42	2021 Kailia Utley, MD	:56.02
2022 Zoe Le, SM	5:23.87	2022 Santa Margarita	1:38.71	2022 Leah Healy, SM	:59.21
100 Breaststroke		400 Freestyle Relay		Team Champions	
100 Breaststroke 2000 Katie Jarmul, MD	:33.92 *	400 Freestyle Relay 2000 Mater Dei	4:05.20	Team Champions 2000 Santa Margarita	564.00
2000 Katie Jarmul, MD	:33.92 *	2000 Mater Dei	4:05.20 <b>4:07.35</b>	2000 Santa Margarita	564.00 632.00
2000 Katie Jarmul, MD 2001 Alexis Beamer, MD	1:16.68	2000 Mater Dei <b>2001 Santa Margarita</b>	4:07.35	2000 Santa Margarita 2001 Santa Margarita	632.00
2000 Katie Jarmul, MD 2001 Alexis Beamer, MD 2002 Annie Babikian, MD	1:16.68 1:16.87	2000 Mater Dei 2001 Santa Margarita 2002 Santa Margarita	4:07.35 4:08.62	2000 Santa Margarita 2001 Santa Margarita 2002 Santa Margarita	632.00 662.00
2000 Katie Jarmul, MD 2001 Alexis Beamer, MD 2002 Annie Babikian, MD 2003 Brianna Baker, MD	1:16.68 1:16.87 1:20.52	2000 Mater Dei 2001 Santa Margarita 2002 Santa Margarita 2003 Santa Margarita	4:07.35 4:08.62 4:10.65	2000 Santa Margarita 2001 Santa Margarita 2002 Santa Margarita 2003 Santa Margarita	632.00 662.00 689.50
2000 Katie Jarmul, MD 2001 Alexis Beamer, MD 2002 Annie Babikian, MD 2003 Brianna Baker, MD 2004 Danica Elbertse, SM	1:16.68 1:16.87 1:20.52 <b>1:17.01</b>	2000 Mater Dei 2001 Santa Margarita 2002 Santa Margarita 2003 Santa Margarita 2004 Santa Margarita	4:07.35 4:08.62 4:10.65 4:05.84	2000 Santa Margarita 2001 Santa Margarita 2002 Santa Margarita 2003 Santa Margarita 2004 Santa Margarita	632.00 662.00 689.50 667.00
2000 Katie Jarmul, MD 2001 Alexis Beamer, MD 2002 Annie Babikian, MD 2003 Brianna Baker, MD 2004 Danica Elbertse, SM 2005 Sarah Mancino, MD	1:16.68 1:16.87 1:20.52 <b>1:17.01</b> 1:17.25	2000 Mater Dei 2001 Santa Margarita 2002 Santa Margarita 2003 Santa Margarita 2004 Santa Margarita 2005 Santa Margarita	4:07.35 4:08.62 4:10.65 4:05.84 4:00.74	2000 Santa Margarita 2001 Santa Margarita 2002 Santa Margarita 2003 Santa Margarita 2004 Santa Margarita 2005 Santa Margarita	632.00 662.00 689.50 667.00 729.00
2000 Katie Jarmul, MD 2001 Alexis Beamer, MD 2002 Annie Babikian, MD 2003 Brianna Baker, MD 2004 Danica Elbertse, SM 2005 Sarah Mancino, MD 2006 Elizabeth Heisler, SM	1:16.68 1:16.87 1:20.52 <b>1:17.01</b> 1:17.25 <b>1:20.27</b>	2000 Mater Dei 2001 Santa Margarita 2002 Santa Margarita 2003 Santa Margarita 2004 Santa Margarita 2005 Santa Margarita 2006 Santa Margarita	4:07.35 4:08.62 4:10.65 4:05.84 4:00.74 4:10.24	2000 Santa Margarita 2001 Santa Margarita 2002 Santa Margarita 2003 Santa Margarita 2004 Santa Margarita 2005 Santa Margarita 2006 Santa Margarita	632.00 662.00 689.50 667.00 729.00 678.00
2000 Katie Jarmul, MD 2001 Alexis Beamer, MD 2002 Annie Babikian, MD 2003 Brianna Baker, MD 2004 Danica Elbertse, SM 2005 Sarah Mancino, MD 2006 Elizabeth Heisler, SM 2007 Antoinette Saavedra, MD	1:16.68 1:16.87 1:20.52 <b>1:17.01</b> 1:17.25 <b>1:20.27</b> 1:18.44	2000 Mater Dei 2001 Santa Margarita 2002 Santa Margarita 2003 Santa Margarita 2004 Santa Margarita 2005 Santa Margarita 2006 Santa Margarita 2006 Santa Margarita	4:07.35 4:08.62 4:10.65 4:05.84 4:00.74 4:10.24 4:10.78	2000 Santa Margarita 2001 Santa Margarita 2002 Santa Margarita 2003 Santa Margarita 2004 Santa Margarita 2005 Santa Margarita 2006 Santa Margarita 2006 Santa Margarita 2007 Santa Margarita	632.00 662.00 689.50 667.00 729.00 678.00 576.00
2000 Katie Jarmul, MD 2001 Alexis Beamer, MD 2002 Annie Babikian, MD 2003 Brianna Baker, MD 2004 Danica Elbertse, SM 2005 Sarah Mancino, MD 2006 Elizabeth Heisler, SM 2007 Antoinette Saavedra, MD 2008 Elizabeth Heisler, SM	1:16.68 1:16.87 1:20.52 1:17.01 1:17.25 1:20.27 1:18.44 1:19.36	2000 Mater Dei 2001 Santa Margarita 2002 Santa Margarita 2003 Santa Margarita 2004 Santa Margarita 2005 Santa Margarita 2006 Santa Margarita 2007 Santa Margarita 2007 Santa Margarita	4:07.35 4:08.62 4:10.65 4:05.84 4:00.74 4:10.24 4:10.78 4:06.64	2000 Santa Margarita 2001 Santa Margarita 2002 Santa Margarita 2003 Santa Margarita 2004 Santa Margarita 2005 Santa Margarita 2006 Santa Margarita 2006 Santa Margarita 2007 Santa Margarita 2008 Santa Margarita	632.00 662.00 689.50 667.00 729.00 678.00 576.00 688.00
2000 Katie Jarmul, MD 2001 Alexis Beamer, MD 2002 Annie Babikian, MD 2003 Brianna Baker, MD 2004 Danica Elbertse, SM 2005 Sarah Mancino, MD 2006 Elizabeth Heisler, SM 2007 Antoinette Saavedra, MD 2008 Elizabeth Heisler, SM 2009 Catherine Morin, SM	1:16.68 1:16.87 1:20.52 1:17.01 1:17.25 1:20.27 1:18.44 1:19.36 1:17.15	2000 Mater Dei 2001 Santa Margarita 2002 Santa Margarita 2003 Santa Margarita 2004 Santa Margarita 2005 Santa Margarita 2006 Santa Margarita 2007 Santa Margarita 2007 Santa Margarita 2008 Santa Margarita 2008 Santa Margarita	4:07.35 4:08.62 4:10.65 4:05.84 4:00.74 4:10.24 4:10.78 4:06.64 4:10.50	2000 Santa Margarita 2001 Santa Margarita 2002 Santa Margarita 2003 Santa Margarita 2004 Santa Margarita 2005 Santa Margarita 2006 Santa Margarita 2007 Santa Margarita 2007 Santa Margarita 2008 Santa Margarita 2008 Santa Margarita	632.00 662.00 689.50 667.00 729.00 678.00 576.00 688.00 703.00
2000 Katie Jarmul, MD 2001 Alexis Beamer, MD 2002 Annie Babikian, MD 2003 Brianna Baker, MD 2004 Danica Elbertse, SM 2005 Sarah Mancino, MD 2006 Elizabeth Heisler, SM 2007 Antoinette Saavedra, MD 2008 Elizabeth Heisler, SM 2009 Catherine Morin, SM 2010 Catherine Morin, SM	1:16.68 1:16.87 1:20.52 1:17.01 1:17.25 1:20.27 1:18.44 1:19.36 1:17.15 1:18.00	2000 Mater Dei 2001 Santa Margarita 2002 Santa Margarita 2003 Santa Margarita 2004 Santa Margarita 2005 Santa Margarita 2006 Santa Margarita 2006 Santa Margarita 2007 Santa Margarita 2008 Santa Margarita 2009 Santa Margarita 2010 Santa Margarita	4:07.35 4:08.62 4:10.65 4:05.84 4:00.74 4:10.24 4:10.78 4:06.64 4:10.50 4:03.43	2000 Santa Margarita 2001 Santa Margarita 2002 Santa Margarita 2003 Santa Margarita 2004 Santa Margarita 2005 Santa Margarita 2005 Santa Margarita 2006 Santa Margarita 2007 Santa Margarita 2008 Santa Margarita 2008 Santa Margarita 2009 Santa Margarita 2010 Santa Margarita	632.00 662.00 689.50 667.00 729.00 678.00 576.00 688.00 703.00 716.00
2000 Katie Jarmul, MD 2001 Alexis Beamer, MD 2002 Annie Babikian, MD 2003 Brianna Baker, MD 2004 Danica Elbertse, SM 2005 Sarah Mancino, MD 2006 Elizabeth Heisler, SM 2007 Antoinette Saavedra, MD 2008 Elizabeth Heisler, SM 2009 Catherine Morin, SM 2010 Catherine Morin, SM 2011 Brooke Maushund, SM	1:16.68 1:16.87 1:20.52 1:17.01 1:17.25 1:20.27 1:18.44 1:19.36 1:17.15 1:18.00 1:18.64	2000 Mater Dei 2001 Santa Margarita 2002 Santa Margarita 2003 Santa Margarita 2004 Santa Margarita 2005 Santa Margarita 2006 Santa Margarita 2007 Santa Margarita 2008 Santa Margarita 2009 Santa Margarita 2019 Santa Margarita 2010 Santa Margarita 2011 Santa Margarita	4:07.35 4:08.62 4:10.65 4:05.84 4:00.74 4:10.24 4:10.78 4:06.64 4:10.50 4:03.43 3:59.31	2000 Santa Margarita 2001 Santa Margarita 2002 Santa Margarita 2003 Santa Margarita 2004 Santa Margarita 2004 Santa Margarita 2005 Santa Margarita 2006 Santa Margarita 2007 Santa Margarita 2008 Santa Margarita 2008 Santa Margarita 2009 Santa Margarita 2010 Santa Margarita 2011 Santa Margarita	632.00 662.00 689.50 667.00 729.00 678.00 576.00 688.00 703.00 716.00
2000 Katie Jarmul, MD 2001 Alexis Beamer, MD 2002 Annie Babikian, MD 2003 Brianna Baker, MD 2004 Danica Elbertse, SM 2005 Sarah Mancino, MD 2006 Elizabeth Heisler, SM 2007 Antoinette Saavedra, MD 2008 Elizabeth Heisler, SM 2009 Catherine Morin, SM 2010 Catherine Morin, SM 2011 Brooke Maushund, SM 2012 Lauren Czaja, SM	1:16.68 1:16.87 1:20.52 1:17.01 1:17.25 1:20.27 1:18.44 1:19.36 1:17.15 1:18.00 1:18.64 1:11.49	2000 Mater Dei 2001 Santa Margarita 2002 Santa Margarita 2003 Santa Margarita 2004 Santa Margarita 2005 Santa Margarita 2006 Santa Margarita 2007 Santa Margarita 2008 Santa Margarita 2009 Santa Margarita 2019 Santa Margarita 2010 Santa Margarita 2011 Santa Margarita 2011 Santa Margarita	4:07.35 4:08.62 4:10.65 4:05.84 4:00.74 4:10.24 4:10.78 4:06.64 4:10.50 4:03.43 3:59.31 3:54.98	2000 Santa Margarita 2001 Santa Margarita 2002 Santa Margarita 2003 Santa Margarita 2004 Santa Margarita 2004 Santa Margarita 2005 Santa Margarita 2006 Santa Margarita 2007 Santa Margarita 2008 Santa Margarita 2008 Santa Margarita 2009 Santa Margarita 2010 Santa Margarita 2011 Santa Margarita 2011 Santa Margarita	632.00 662.00 689.50 667.00 729.00 678.00 576.00 688.00 703.00 716.00 716.00
2000 Katie Jarmul, MD 2001 Alexis Beamer, MD 2002 Annie Babikian, MD 2003 Brianna Baker, MD 2004 Danica Elbertse, SM 2005 Sarah Mancino, MD 2006 Elizabeth Heisler, SM 2007 Antoinette Saavedra, MD 2008 Elizabeth Heisler, SM 2009 Catherine Morin, SM 2010 Catherine Morin, SM 2011 Brooke Maushund, SM 2012 Lauren Czaja, SM 2013 Mikayla Kosmala, SM	1:16.68 1:16.87 1:20.52 1:17.01 1:17.25 1:20.27 1:18.44 1:19.36 1:17.15 1:18.00 1:18.64 1:11.49 1:13.40	2000 Mater Dei 2001 Santa Margarita 2002 Santa Margarita 2003 Santa Margarita 2004 Santa Margarita 2005 Santa Margarita 2006 Santa Margarita 2007 Santa Margarita 2008 Santa Margarita 2009 Santa Margarita 2010 Santa Margarita 2011 Santa Margarita 2011 Santa Margarita 2012 Santa Margarita 2013 Santa Margarita	4:07.35 4:08.62 4:10.65 4:05.84 4:00.74 4:10.24 4:10.78 4:06.64 4:10.50 4:03.43 3:59.31 3:54.98 3:50.03	2000 Santa Margarita 2001 Santa Margarita 2002 Santa Margarita 2003 Santa Margarita 2004 Santa Margarita 2004 Santa Margarita 2005 Santa Margarita 2006 Santa Margarita 2007 Santa Margarita 2008 Santa Margarita 2008 Santa Margarita 2009 Santa Margarita 2010 Santa Margarita 2011 Santa Margarita 2011 Santa Margarita 2012 Santa Margarita 2013 Santa Margarita	632.00 662.00 689.50 667.00 729.00 678.00 576.00 688.00 703.00 716.00 706.00 716.00 663.00
2000 Katie Jarmul, MD 2001 Alexis Beamer, MD 2002 Annie Babikian, MD 2003 Brianna Baker, MD 2004 Danica Elbertse, SM 2005 Sarah Mancino, MD 2006 Elizabeth Heisler, SM 2007 Antoinette Saavedra, MD 2008 Elizabeth Heisler, SM 2009 Catherine Morin, SM 2010 Catherine Morin, SM 2011 Brooke Maushund, SM 2012 Lauren Czaja, SM 2013 Mikayla Kosmala, SM 2014 Elizabeth Morris, SM	1:16.68 1:16.87 1:20.52 1:17.01 1:17.25 1:20.27 1:18.44 1:19.36 1:17.15 1:18.00 1:18.64 1:11.49 1:13.40 1:11.33	2000 Mater Dei 2001 Santa Margarita 2002 Santa Margarita 2003 Santa Margarita 2004 Santa Margarita 2005 Santa Margarita 2006 Santa Margarita 2007 Santa Margarita 2008 Santa Margarita 2009 Santa Margarita 2010 Santa Margarita 2011 Santa Margarita 2011 Santa Margarita 2012 Santa Margarita 2013 Santa Margarita 2013 Santa Margarita 2014 Santa Margarita	4:07.35 4:08.62 4:10.65 4:05.84 4:00.74 4:10.24 4:10.78 4:06.64 4:10.50 4:03.43 3:59.31 3:54.98 3:50.03 3:48.30	2000 Santa Margarita 2001 Santa Margarita 2002 Santa Margarita 2003 Santa Margarita 2004 Santa Margarita 2004 Santa Margarita 2005 Santa Margarita 2006 Santa Margarita 2007 Santa Margarita 2008 Santa Margarita 2008 Santa Margarita 2009 Santa Margarita 2010 Santa Margarita 2011 Santa Margarita 2011 Santa Margarita 2012 Santa Margarita 2013 Santa Margarita 2013 Santa Margarita 2014 Santa Margarita	632.00 662.00 689.50 667.00 729.00 678.00 576.00 688.00 703.00 716.00 706.00 716.00 663.00 686.00
2000 Katie Jarmul, MD 2001 Alexis Beamer, MD 2002 Annie Babikian, MD 2003 Brianna Baker, MD 2004 Danica Elbertse, SM 2005 Sarah Mancino, MD 2006 Elizabeth Heisler, SM 2007 Antoinette Saavedra, MD 2008 Elizabeth Heisler, SM 2009 Catherine Morin, SM 2010 Catherine Morin, SM 2011 Brooke Maushund, SM 2012 Lauren Czaja, SM 2013 Mikayla Kosmala, SM 2014 Elizabeth Morris, SM 2015 Elizabeth Morris, SM	1:16.68 1:16.87 1:20.52 1:17.01 1:17.25 1:20.27 1:18.44 1:19.36 1:17.15 1:18.00 1:18.64 1:11.49 1:13.40 1:11.33 1:09.42	2000 Mater Dei 2001 Santa Margarita 2002 Santa Margarita 2003 Santa Margarita 2004 Santa Margarita 2005 Santa Margarita 2006 Santa Margarita 2007 Santa Margarita 2008 Santa Margarita 2009 Santa Margarita 2010 Santa Margarita 2011 Santa Margarita 2011 Santa Margarita 2012 Santa Margarita 2013 Santa Margarita 2013 Santa Margarita 2014 Santa Margarita 2014 Santa Margarita	4:07.35 4:08.62 4:10.65 4:05.84 4:00.74 4:10.24 4:10.78 4:06.64 4:10.50 4:03.43 3:59.31 3:54.98 3:50.03 3:48.30 3:47.42	2000 Santa Margarita 2001 Santa Margarita 2002 Santa Margarita 2003 Santa Margarita 2004 Santa Margarita 2004 Santa Margarita 2005 Santa Margarita 2006 Santa Margarita 2007 Santa Margarita 2008 Santa Margarita 2008 Santa Margarita 2009 Santa Margarita 2010 Santa Margarita 2011 Santa Margarita 2011 Santa Margarita 2012 Santa Margarita 2013 Santa Margarita 2014 Santa Margarita 2015 Santa Margarita	632.00 662.00 689.50 667.00 729.00 678.00 576.00 688.00 703.00 716.00 766.00 663.00 686.00 705.00
2000 Katie Jarmul, MD 2001 Alexis Beamer, MD 2002 Annie Babikian, MD 2003 Brianna Baker, MD 2004 Danica Elbertse, SM 2005 Sarah Mancino, MD 2006 Elizabeth Heisler, SM 2007 Antoinette Saavedra, MD 2008 Elizabeth Heisler, SM 2009 Catherine Morin, SM 2010 Catherine Morin, SM 2011 Brooke Maushund, SM 2012 Lauren Czaja, SM 2013 Mikayla Kosmala, SM 2014 Elizabeth Morris, SM 2015 Elizabeth Morris, SM 2016 Sophia Perwas, SM	1:16.68 1:16.87 1:20.52 1:17.01 1:17.25 1:20.27 1:18.44 1:19.36 1:17.15 1:18.00 1:18.64 1:11.49 1:13.40 1:11.33 1:09.42 1:08.62	2000 Mater Dei 2001 Santa Margarita 2002 Santa Margarita 2003 Santa Margarita 2004 Santa Margarita 2005 Santa Margarita 2006 Santa Margarita 2007 Santa Margarita 2008 Santa Margarita 2009 Santa Margarita 2010 Santa Margarita 2011 Santa Margarita 2011 Santa Margarita 2012 Santa Margarita 2013 Santa Margarita 2014 Santa Margarita 2014 Santa Margarita 2015 Santa Margarita 2015 Santa Margarita 2016 Santa Margarita	4:07.35 4:08.62 4:10.65 4:05.84 4:00.74 4:10.24 4:10.78 4:06.64 4:10.50 4:03.43 3:59.31 3:54.98 3:50.03 3:48.30 3:47.42 3:48.38	2000 Santa Margarita 2001 Santa Margarita 2002 Santa Margarita 2003 Santa Margarita 2004 Santa Margarita 2004 Santa Margarita 2005 Santa Margarita 2006 Santa Margarita 2007 Santa Margarita 2008 Santa Margarita 2008 Santa Margarita 2009 Santa Margarita 2010 Santa Margarita 2011 Santa Margarita 2011 Santa Margarita 2012 Santa Margarita 2013 Santa Margarita 2014 Santa Margarita 2015 Santa Margarita 2015 Santa Margarita 2016 Santa Margarita	632.00 662.00 689.50 667.00 729.00 678.00 576.00 688.00 703.00 716.00 663.00 663.00 686.00 705.00 679.00
2000 Katie Jarmul, MD 2001 Alexis Beamer, MD 2002 Annie Babikian, MD 2003 Brianna Baker, MD 2004 Danica Elbertse, SM 2005 Sarah Mancino, MD 2006 Elizabeth Heisler, SM 2007 Antoinette Saavedra, MD 2008 Elizabeth Heisler, SM 2009 Catherine Morin, SM 2010 Catherine Morin, SM 2011 Brooke Maushund, SM 2012 Lauren Czaja, SM 2013 Mikayla Kosmala, SM 2014 Elizabeth Morris, SM 2015 Elizabeth Morris, SM 2016 Sophia Perwas, SM 2017 Katie Martin, SM	1:16.68 1:16.87 1:20.52 1:17.01 1:17.25 1:20.27 1:18.44 1:19.36 1:17.15 1:18.00 1:18.64 1:11.49 1:13.40 1:11.33 1:09.42 1:08.62 1:12.67	2000 Mater Dei 2001 Santa Margarita 2002 Santa Margarita 2003 Santa Margarita 2004 Santa Margarita 2005 Santa Margarita 2006 Santa Margarita 2007 Santa Margarita 2008 Santa Margarita 2009 Santa Margarita 2010 Santa Margarita 2011 Santa Margarita 2011 Santa Margarita 2012 Santa Margarita 2013 Santa Margarita 2014 Santa Margarita 2014 Santa Margarita 2015 Santa Margarita 2016 Santa Margarita 2016 Santa Margarita 2017 Santa Margarita	4:07.35 4:08.62 4:10.65 4:05.84 4:00.74 4:10.24 4:10.78 4:06.64 4:10.50 4:03.43 3:59.31 3:54.98 3:50.03 3:48.30 3:47.42 3:48.38 3:46.99	2000 Santa Margarita 2001 Santa Margarita 2002 Santa Margarita 2003 Santa Margarita 2004 Santa Margarita 2004 Santa Margarita 2005 Santa Margarita 2006 Santa Margarita 2007 Santa Margarita 2008 Santa Margarita 2008 Santa Margarita 2009 Santa Margarita 2010 Santa Margarita 2011 Santa Margarita 2011 Santa Margarita 2012 Santa Margarita 2013 Santa Margarita 2014 Santa Margarita 2015 Santa Margarita 2016 Santa Margarita 2017 Santa Margarita	632.00 662.00 689.50 667.00 729.00 678.00 576.00 688.00 703.00 716.00 663.00 663.00 686.00 705.00 679.00 689.00
2000 Katie Jarmul, MD 2001 Alexis Beamer, MD 2002 Annie Babikian, MD 2003 Brianna Baker, MD 2004 Danica Elbertse, SM 2005 Sarah Mancino, MD 2006 Elizabeth Heisler, SM 2007 Antoinette Saavedra, MD 2008 Elizabeth Heisler, SM 2009 Catherine Morin, SM 2010 Catherine Morin, SM 2011 Brooke Maushund, SM 2012 Lauren Czaja, SM 2013 Mikayla Kosmala, SM 2014 Elizabeth Morris, SM 2015 Elizabeth Morris, SM 2016 Sophia Perwas, SM 2017 Katie Martin, SM 2018 Caitlin Caruso, SM	1:16.68 1:16.87 1:20.52 1:17.01 1:17.25 1:20.27 1:18.44 1:19.36 1:17.15 1:18.00 1:18.64 1:11.49 1:13.40 1:11.33 1:09.42 1:08.62 1:12.67 1:06.30	2000 Mater Dei 2001 Santa Margarita 2002 Santa Margarita 2003 Santa Margarita 2004 Santa Margarita 2005 Santa Margarita 2006 Santa Margarita 2007 Santa Margarita 2008 Santa Margarita 2009 Santa Margarita 2010 Santa Margarita 2011 Santa Margarita 2011 Santa Margarita 2012 Santa Margarita 2013 Santa Margarita 2014 Santa Margarita 2014 Santa Margarita 2015 Santa Margarita 2016 Santa Margarita 2017 Santa Margarita 2017 Santa Margarita 2018 Santa Margarita	4:07.35 4:08.62 4:10.65 4:05.84 4:00.74 4:10.24 4:10.78 4:06.64 4:10.50 4:03.43 3:59.31 3:54.98 3:50.03 3:48.30 3:47.42 3:48.38 3:46.99 3:43.50	2000 Santa Margarita 2001 Santa Margarita 2002 Santa Margarita 2003 Santa Margarita 2004 Santa Margarita 2004 Santa Margarita 2005 Santa Margarita 2006 Santa Margarita 2007 Santa Margarita 2008 Santa Margarita 2008 Santa Margarita 2009 Santa Margarita 2010 Santa Margarita 2011 Santa Margarita 2011 Santa Margarita 2012 Santa Margarita 2013 Santa Margarita 2014 Santa Margarita 2015 Santa Margarita 2016 Santa Margarita 2017 Santa Margarita 2018 Santa Margarita 2018 Santa Margarita	632.00 662.00 689.50 667.00 729.00 678.00 576.00 688.00 703.00 716.00 663.00 663.00 686.00 705.00 679.00 689.00 705.50
2000 Katie Jarmul, MD 2001 Alexis Beamer, MD 2002 Annie Babikian, MD 2003 Brianna Baker, MD 2004 Danica Elbertse, SM 2005 Sarah Mancino, MD 2006 Elizabeth Heisler, SM 2007 Antoinette Saavedra, MD 2008 Elizabeth Heisler, SM 2009 Catherine Morin, SM 2010 Catherine Morin, SM 2011 Brooke Maushund, SM 2012 Lauren Czaja, SM 2013 Mikayla Kosmala, SM 2014 Elizabeth Morris, SM 2015 Elizabeth Morris, SM 2016 Sophia Perwas, SM 2017 Katie Martin, SM 2018 Caitlin Caruso, SM 2019 Mika Gargantiel, SM	1:16.68 1:16.87 1:20.52 1:17.01 1:17.25 1:20.27 1:18.44 1:19.36 1:17.15 1:18.00 1:18.64 1:11.49 1:13.40 1:11.33 1:09.42 1:08.62 1:12.67 1:06.30 1:10.47	2000 Mater Dei 2001 Santa Margarita 2002 Santa Margarita 2003 Santa Margarita 2004 Santa Margarita 2005 Santa Margarita 2006 Santa Margarita 2007 Santa Margarita 2008 Santa Margarita 2009 Santa Margarita 2010 Santa Margarita 2011 Santa Margarita 2011 Santa Margarita 2012 Santa Margarita 2013 Santa Margarita 2014 Santa Margarita 2015 Santa Margarita 2015 Santa Margarita 2016 Santa Margarita 2017 Santa Margarita 2017 Santa Margarita 2018 Santa Margarita 2018 Santa Margarita 2019 Santa Margarita	4:07.35 4:08.62 4:10.65 4:05.84 4:00.74 4:10.24 4:10.78 4:06.64 4:10.50 4:03.43 3:59.31 3:54.98 3:50.03 3:48.30 3:47.42 3:48.38 3:46.99 3:43.50 3:47.63	2000 Santa Margarita 2001 Santa Margarita 2002 Santa Margarita 2003 Santa Margarita 2004 Santa Margarita 2004 Santa Margarita 2005 Santa Margarita 2006 Santa Margarita 2007 Santa Margarita 2008 Santa Margarita 2008 Santa Margarita 2009 Santa Margarita 2010 Santa Margarita 2011 Santa Margarita 2011 Santa Margarita 2012 Santa Margarita 2013 Santa Margarita 2014 Santa Margarita 2015 Santa Margarita 2016 Santa Margarita 2017 Santa Margarita 2018 Santa Margarita 2018 Santa Margarita 2018 Santa Margarita	632.00 662.00 689.50 667.00 729.00 678.00 576.00 688.00 703.00 716.00 663.00 663.00 666.00 705.00 679.00 689.00 705.50 675.00
2000 Katie Jarmul, MD 2001 Alexis Beamer, MD 2002 Annie Babikian, MD 2003 Brianna Baker, MD 2004 Danica Elbertse, SM 2005 Sarah Mancino, MD 2006 Elizabeth Heisler, SM 2007 Antoinette Saavedra, MD 2008 Elizabeth Heisler, SM 2009 Catherine Morin, SM 2010 Catherine Morin, SM 2011 Brooke Maushund, SM 2012 Lauren Czaja, SM 2013 Mikayla Kosmala, SM 2014 Elizabeth Morris, SM 2015 Elizabeth Morris, SM 2016 Sophia Perwas, SM 2017 Katie Martin, SM 2018 Caitlin Caruso, SM	1:16.68 1:16.87 1:20.52 1:17.01 1:17.25 1:20.27 1:18.44 1:19.36 1:17.15 1:18.00 1:18.64 1:11.49 1:13.40 1:11.33 1:09.42 1:08.62 1:12.67 1:06.30	2000 Mater Dei 2001 Santa Margarita 2002 Santa Margarita 2003 Santa Margarita 2004 Santa Margarita 2005 Santa Margarita 2006 Santa Margarita 2007 Santa Margarita 2008 Santa Margarita 2009 Santa Margarita 2010 Santa Margarita 2011 Santa Margarita 2011 Santa Margarita 2012 Santa Margarita 2013 Santa Margarita 2014 Santa Margarita 2014 Santa Margarita 2015 Santa Margarita 2016 Santa Margarita 2017 Santa Margarita 2017 Santa Margarita 2018 Santa Margarita	4:07.35 4:08.62 4:10.65 4:05.84 4:00.74 4:10.24 4:10.78 4:06.64 4:10.50 4:03.43 3:59.31 3:54.98 3:50.03 3:48.30 3:47.42 3:48.38 3:46.99 3:43.50	2000 Santa Margarita 2001 Santa Margarita 2002 Santa Margarita 2003 Santa Margarita 2004 Santa Margarita 2004 Santa Margarita 2005 Santa Margarita 2006 Santa Margarita 2007 Santa Margarita 2008 Santa Margarita 2008 Santa Margarita 2009 Santa Margarita 2010 Santa Margarita 2011 Santa Margarita 2011 Santa Margarita 2012 Santa Margarita 2013 Santa Margarita 2014 Santa Margarita 2015 Santa Margarita 2016 Santa Margarita 2017 Santa Margarita 2018 Santa Margarita 2018 Santa Margarita	632.00 662.00 689.50 667.00 729.00 678.00 576.00 688.00 703.00 716.00 663.00 663.00 686.00 705.00 679.00 689.00 705.50





200 Medley Relay

### **Trinity League Champions-Boys Junior Varsity**

200 Freestyle

**2023** 

\* Short Distance in 2000

200 Individual Medley

2000 Santa Margarita	1:52.89	2000 Brett Myer, SM	1:59.44	2000 Adam Szeremeta, SM	1:02.91 *
2001 Santa Margarita	1:53.46	2001 Brett Myer, SM	2:00.48	2001 Lou Radie, SM	2:17.24
2002 Santa Margarita	1:54.98	2002 Toshi Kido, SM	2:00.54	2002 Bryce Baker, MD	2:20.80
2003 Santa Margarita	1:54.63	2003 John Garcia, SM	2:04.28	2003 Peter Schloemer, MD	2:23.12
2004 Santa Margarita	1:51.67	2004 Matt Hansen, SM	1:58.40	2004 Mark Connor, SM	2:20.56
2005 Santa Margarita	1:49.96	2005 Blake Mellgren, SM	2:00.00	2005 Eric Macey, SM	2:07.04
2006 Santa Margarita	1:48.63	2006 Luke Connor, SM	1:55.30	2006 Michael Tran, SM	2:12.67
2007 Santa Margarita	1:49.43	2007 Zach Wherry, MD	1:55.20	2007 Shawn Gilmore, SM	2:15.84
2008 Mater Dei	1:49.71	2008 Paul Connor, SM	1:55.85	2008 Jeffrey Jarvis, MD	2:13.46
2009 Santa Margarita	1:46.57	2009 Chad Naughton, SM	1:56.26	2009 Jason Varela, SER	2:18.12
2010 Santa Margarita	1:48.09	2010 Corey Lachance, SM	1:56.86	2010 Stephen Riggins, SM	2:15.74
2011 Santa Margarita	1:49.44	2011 Connor Anderson, SM	1:53.97	2011 Pablo Carballo, SM	2:12.36
2012 Santa Margarita	1:48.67	2012 Connor Anderson, SM	1:51.87	2012 Justin Wang, MD	2:06.17
2013 Mater Dei	1:46.75	2013 Austin Engelbrecht, SM	1:54.28	2013 Spencer Lupin, SM	2:08.01
2014 Santa Margarita	1:42.16	2014 Kyle Monteleone, SM	1:47.85	2014 Spencer Lupin, SM	2:03.08
2015 Mater Dei	1:46.42	2015 Myles Stapelberg, MD	1:48.62	2015 Corey Smith, MD	2:06.42
2016 Mater Dei	1:43.23	2016 Jason Dompke, MD	1:52.33	2016 Corey Smith, MD	2:03.36
2017 Mater Dei	1:43.61	2017 Jack Reid, MD	1:49.75	2017 Aiden Asuncion-Duong, SM	2:04.53
2018 Mater Dei	1:42.79	2018 Grant Loth, MD	1:49.07	2018 Erik Franck, MD	1:59.97
2019 Santa Margarita	1:44.13	2019 Zachary Hundley, SM	1:48.85	2019 Cole Constantino, MD	2:06.65
2021 Mater Dei	1:40.37	2021 Nicholas Burke, SM	1:46.40	2021 Andrew Douglas, SM	2:03.29
2022 Santa Margarita	1:42.56	2022 Dean Fujimoto, SM	1:46.95	2022 Trey Shaffer, MD	2:04.81
50 Freestyle		100 Butterfly		100 Freestyle	
2000 Robert Raney, SM	:23.77	2000 Chase Gilomen, SM	:26.84 *	2000 Cubie Hernandez, SM	:53.98
2000 Robert Raney, SM 2001 Pat Buckner, SER	:23.11	2000 Chase Gilomen, SM 2001 Charles Theriot, SJB	1:02.63	2000 Cubie Hernandez, SM 2001 Pat Buckner, SER	:50.63
2000 Robert Raney, SM 2001 Pat Buckner, SER 2002 Brian Renden, SM	:23.11 :23.99	2000 Chase Gilomen, SM 2001 Charles Theriot, SJB 2002 Alex Rogers, SM	1:02.63 :58.65	2000 Cubie Hernandez, SM 2001 Pat Buckner, SER 2002 Scott Low, MD	:50.63 :54.54
2000 Robert Raney, SM 2001 Pat Buckner, SER 2002 Brian Renden, SM 2003 James Sublette, SM	:23.11 :23.99 :23.72	2000 Chase Gilomen, SM 2001 Charles Theriot, SJB 2002 Alex Rogers, SM 2003 Tony Martin, MD	1:02.63 : <b>58.65</b> 1:04.54	2000 Cubie Hernandez, SM 2001 Pat Buckner, SER 2002 Scott Low, MD 2003 James Sublette, SM	:50.63 :54.54 : <b>52.29</b>
2000 Robert Raney, SM 2001 Pat Buckner, SER 2002 Brian Renden, SM 2003 James Sublette, SM 2004 Cort DiStanislao, MD	:23.11 :23.99 :23.72 :24.45	2000 Chase Gilomen, SM 2001 Charles Theriot, SJB 2002 Alex Rogers, SM 2003 Tony Martin, MD 2004 Mark Connor, SM	1:02.63 :58.65 1:04.54 1:00.05	2000 Cubie Hernandez, SM 2001 Pat Buckner, SER 2002 Scott Low, MD 2003 James Sublette, SM 2004 Kris Prygrocki, SM	:50.63 :54.54 :52.29 :55.17
2000 Robert Raney, SM 2001 Pat Buckner, SER 2002 Brian Renden, SM 2003 James Sublette, SM 2004 Cort DiStanislao, MD 2005 Ryan Tharaldson, SM	:23.11 :23.99 :23.72 :24.45 :23.46	2000 Chase Gilomen, SM 2001 Charles Theriot, SJB 2002 Alex Rogers, SM 2003 Tony Martin, MD 2004 Mark Connor, SM 2005 Eric Stoker, SM	1:02.63 :58.65 1:04.54 1:00.05 1:00.10	2000 Cubie Hernandez, SM 2001 Pat Buckner, SER 2002 Scott Low, MD 2003 James Sublette, SM 2004 Kris Prygrocki, SM 2005 Eric Macey, SM	:50.63 :54.54 :52.29 :55.17 :51.57
2000 Robert Raney, SM 2001 Pat Buckner, SER 2002 Brian Renden, SM 2003 James Sublette, SM 2004 Cort DiStanislao, MD 2005 Ryan Tharaldson, SM 2006 Stephen Paff, MD	:23.11 :23.99 :23.72 :24.45 :23.46 :24.11	2000 Chase Gilomen, SM 2001 Charles Theriot, SJB 2002 Alex Rogers, SM 2003 Tony Martin, MD 2004 Mark Connor, SM 2005 Eric Stoker, SM 2006 Rodolfo Nieto, SER	1:02.63 :58.65 1:04.54 1:00.05 1:00.10 :59.15	2000 Cubie Hernandez, SM 2001 Pat Buckner, SER 2002 Scott Low, MD 2003 James Sublette, SM 2004 Kris Prygrocki, SM 2005 Eric Macey, SM 2006 Luke Connor, SM	:50.63 :54.54 :52.29 :55.17 :51.57 :52.69
2000 Robert Raney, SM 2001 Pat Buckner, SER 2002 Brian Renden, SM 2003 James Sublette, SM 2004 Cort DiStanislao, MD 2005 Ryan Tharaldson, SM 2006 Stephen Paff, MD 2007 Stephen Paff, MD	:23.11 :23.99 :23.72 :24.45 :23.46 :24.11 :22.67	2000 Chase Gilomen, SM 2001 Charles Theriot, SJB 2002 Alex Rogers, SM 2003 Tony Martin, MD 2004 Mark Comnor, SM 2005 Eric Stoker, SM 2006 Rodolfo Nieto, SER 2007 Eric Mear, SER	1:02.63 :58.65 1:04.54 1:00.05 1:00.10 :59.15 :59.62	2000 Cubie Hernandez, SM 2001 Pat Buckner, SER 2002 Scott Low, MD 2003 James Sublette, SM 2004 Kris Prygrocki, SM 2005 Eric Macey, SM 2006 Luke Connor, SM 2007 Patrick Stange, MD	:50.63 :54.54 :52.29 :55.17 :51.57 :52.69 :49.43
2000 Robert Raney, SM 2001 Pat Buckner, SER 2002 Brian Renden, SM 2003 James Sublette, SM 2004 Cort DiStanislao, MD 2005 Ryan Tharaldson, SM 2006 Stephen Paff, MD 2007 Stephen Paff, MD 2008 Max Gallindo, MD	:23.11 :23.99 :23.72 :24.45 :23.46 :24.11 :22.67 :23.40	2000 Chase Gilomen, SM 2001 Charles Theriot, SJB 2002 Alex Rogers, SM 2003 Tony Martin, MD 2004 Mark Comnor, SM 2005 Eric Stoker, SM 2006 Rodolfo Nieto, SER 2007 Eric Mear, SER 2008 Jeffrey Jarvis, MD	1:02.63 :58.65 1:04.54 1:00.05 1:00.10 :59.15 :59.62 1:00.04	2000 Cubie Hernandez, SM 2001 Pat Buckner, SER 2002 Scott Low, MD 2003 James Sublette, SM 2004 Kris Prygrocki, SM 2005 Eric Macey, SM 2006 Luke Connor, SM 2007 Patrick Stange, MD 2008 Max Galindo, MD	:50.63 :54.54 :52.29 :55.17 :51.57 :52.69 :49.43 :50.59
2000 Robert Raney, SM 2001 Pat Buckner, SER 2002 Brian Renden, SM 2003 James Sublette, SM 2004 Cort DiStanislao, MD 2005 Ryan Tharaldson, SM 2006 Stephen Paff, MD 2007 Stephen Paff, MD 2008 Max Gallindo, MD 2009 George Moll, SM	:23.11 :23.99 :23.72 :24.45 :23.46 :24.11 :22.67 :23.40 :23.13	2000 Chase Gilomen, SM 2001 Charles Theriot, SJB 2002 Alex Rogers, SM 2003 Tony Martin, MD 2004 Mark Connor, SM 2005 Eric Stoker, SM 2006 Rodolfo Nieto, SER 2007 Eric Mear, SER 2008 Jeffrey Jarvis, MD 2009 Tyler Jankovich, SM	1:02.63 :58.65 1:04.54 1:00.05 1:00.10 :59.15 :59.62 1:00.04 :55.35	2000 Cubie Hernandez, SM 2001 Pat Buckner, SER 2002 Scott Low, MD 2003 James Sublette, SM 2004 Kris Prygrocki, SM 2005 Eric Macey, SM 2006 Luke Connor, SM 2007 Patrick Stange, MD 2008 Max Galindo, MD 2009 George Moll, SM	:50.63 :54.54 :52.29 :55.17 :51.57 :52.69 :49.43 :50.59 :50.82
2000 Robert Raney, SM 2001 Pat Buckner, SER 2002 Brian Renden, SM 2003 James Sublette, SM 2004 Cort DiStanislao, MD 2005 Ryan Tharaldson, SM 2006 Stephen Paff, MD 2007 Stephen Paff, MD 2008 Max Gallindo, MD 2009 George Moll, SM 2010 Sean Antonacci, MD	:23.11 :23.99 :23.72 :24.45 :23.46 :24.11 :22.67 :23.40 :23.13 :23.40	2000 Chase Gilomen, SM 2001 Charles Theriot, SJB 2002 Alex Rogers, SM 2003 Tony Martin, MD 2004 Mark Connor, SM 2005 Eric Stoker, SM 2006 Rodolfo Nieto, SER 2007 Eric Mear, SER 2008 Jeffrey Jarvis, MD 2009 Tyler Jankovich, SM 2010 Phillip Tran, MD	1:02.63 :58.65 1:04.54 1:00.05 1:00.10 :59.15 :59.62 1:00.04 :55.35 :58.55	2000 Cubie Hernandez, SM 2001 Pat Buckner, SER 2002 Scott Low, MD 2003 James Sublette, SM 2004 Kris Prygrocki, SM 2005 Eric Macey, SM 2006 Luke Connor, SM 2007 Patrick Stange, MD 2008 Max Galindo, MD 2009 George Moll, SM 2010 Corey Lachance, SM	:50.63 :54.54 :52.29 :55.17 :51.57 :52.69 :49.43 :50.59 :50.82 :52.95
2000 Robert Raney, SM 2001 Pat Buckner, SER 2002 Brian Renden, SM 2003 James Sublette, SM 2004 Cort DiStanislao, MD 2005 Ryan Tharaldson, SM 2006 Stephen Paff, MD 2007 Stephen Paff, MD 2008 Max Gallindo, MD 2009 George Moll, SM 2010 Sean Antonacci, MD 2011 Jesse Myers, SM	:23.11 :23.99 :23.72 :24.45 :23.46 :24.11 :22.67 :23.40 :23.13 :23.40 :23.69	2000 Chase Gilomen, SM 2001 Charles Theriot, SJB 2002 Alex Rogers, SM 2003 Tony Martin, MD 2004 Mark Connor, SM 2005 Eric Stoker, SM 2006 Rodolfo Nieto, SER 2007 Eric Mear, SER 2008 Jeffrey Jarvis, MD 2009 Tyler Jankovich, SM 2010 Phillip Tran, MD 2011 Nick Carignan, SM	1:02.63 :58.65 1:04.54 1:00.05 1:00.10 :59.15 :59.62 1:00.04 :55.35 :58.55 :59.53	2000 Cubie Hernandez, SM 2001 Pat Buckner, SER 2002 Scott Low, MD 2003 James Sublette, SM 2004 Kris Prygrocki, SM 2005 Eric Macey, SM 2006 Luke Connor, SM 2007 Patrick Stange, MD 2008 Max Galindo, MD 2009 George Moll, SM 2010 Corey Lachance, SM 2011 Luke Morand, SM	:50.63 :54.54 :52.29 :55.17 :51.57 :52.69 :49.43 :50.59 :50.82 :52.95 :52.39
2000 Robert Raney, SM 2001 Pat Buckner, SER 2002 Brian Renden, SM 2003 James Sublette, SM 2004 Cort DiStanislao, MD 2005 Ryan Tharaldson, SM 2006 Stephen Paff, MD 2007 Stephen Paff, MD 2008 Max Gallindo, MD 2009 George Moll, SM 2010 Sean Antonacci, MD 2011 Jesse Myers, SM 2012 Spencer Carroll, MD	:23.11 :23.99 :23.72 :24.45 :23.46 :24.11 :22.67 :23.40 :23.13 :23.40 :23.69 :22.97	2000 Chase Gilomen, SM 2001 Charles Theriot, SJB 2002 Alex Rogers, SM 2003 Tony Martin, MD 2004 Mark Connor, SM 2005 Eric Stoker, SM 2006 Rodolfo Nieto, SER 2007 Eric Mear, SER 2008 Jeffrey Jarvis, MD 2009 Tyler Jankovich, SM 2010 Phillip Tran, MD 2011 Nick Carignan, SM 2012 Nick Carignan, SM	1:02.63 :58.65 1:04.54 1:00.05 1:00.10 :59.15 :59.62 1:00.04 :55.35 :58.55 :59.53 :57.55	2000 Cubie Hernandez, SM 2001 Pat Buckner, SER 2002 Scott Low, MD 2003 James Sublette, SM 2004 Kris Prygrocki, SM 2005 Eric Macey, SM 2006 Luke Connor, SM 2007 Patrick Stange, MD 2008 Max Galindo, MD 2009 George Moll, SM 2010 Corey Lachance, SM 2011 Luke Morand, SM 2012 Spencer Carroll, MD	:50.63 :54.54 :52.29 :55.17 :51.57 :52.69 :49.43 :50.59 :50.82 :52.95 :52.39 :51.49
2000 Robert Raney, SM 2001 Pat Buckner, SER 2002 Brian Renden, SM 2003 James Sublette, SM 2004 Cort DiStanislao, MD 2005 Ryan Tharaldson, SM 2006 Stephen Paff, MD 2007 Stephen Paff, MD 2008 Max Gallindo, MD 2009 George Moll, SM 2010 Sean Antonacci, MD 2011 Jesse Myers, SM 2012 Spencer Carroll, MD 2013 Logan Wright, SM	:23.11 :23.99 :23.72 :24.45 :23.46 :24.11 :22.67 :23.40 :23.13 :23.40 :23.69 :22.97 :23.08	2000 Chase Gilomen, SM 2001 Charles Theriot, SJB 2002 Alex Rogers, SM 2003 Tony Martin, MD 2004 Mark Connor, SM 2005 Eric Stoker, SM 2006 Rodolfo Nieto, SER 2007 Eric Mear, SER 2008 Jeffrey Jarvis, MD 2009 Tyler Jankovich, SM 2010 Phillip Tran, MD 2011 Nick Carignan, SM 2012 Nick Carignan, SM 2013 David Bao, SM	1:02.63 :58.65 1:04.54 1:00.05 1:00.10 :59.15 :59.62 1:00.04 :55.35 :58.55 :59.53 :57.55 :57.07	2000 Cubie Hernandez, SM 2001 Pat Buckner, SER 2002 Scott Low, MD 2003 James Sublette, SM 2004 Kris Prygrocki, SM 2005 Eric Macey, SM 2006 Luke Connor, SM 2007 Patrick Stange, MD 2008 Max Galindo, MD 2009 George Moll, SM 2010 Corey Lachance, SM 2011 Luke Morand, SM 2012 Spencer Carroll, MD 2013 Logan Wright, SM	:50.63 :54.54 :52.29 :55.17 :51.57 :52.69 :49.43 :50.59 :50.82 :52.95 :52.39 :51.49 :50.46
2000 Robert Raney, SM 2001 Pat Buckner, SER 2002 Brian Renden, SM 2003 James Sublette, SM 2004 Cort DiStanislao, MD 2005 Ryan Tharaldson, SM 2006 Stephen Paff, MD 2007 Stephen Paff, MD 2008 Max Gallindo, MD 2009 George Moll, SM 2010 Sean Antonacci, MD 2011 Jesse Myers, SM 2012 Spencer Carroll, MD 2013 Logan Wright, SM 2014 Sam Slobodien, SM	:23.11 :23.99 :23.72 :24.45 :23.46 :24.11 :22.67 :23.40 :23.13 :23.40 :23.69 :22.97 :23.08 :22.26	2000 Chase Gilomen, SM 2001 Charles Theriot, SJB 2002 Alex Rogers, SM 2003 Tony Martin, MD 2004 Mark Connor, SM 2005 Eric Stoker, SM 2006 Rodolfo Nieto, SER 2007 Eric Mear, SER 2008 Jeffrey Jarvis, MD 2009 Tyler Jankovich, SM 2010 Phillip Tran, MD 2011 Nick Carignan, SM 2012 Nick Carignan, SM 2013 David Bao, SM 2014 David Bao, SM	1:02.63 :58.65 1:04.54 1:00.05 1:00.10 :59.15 :59.62 1:00.04 :55.35 :58.55 :59.53 :57.55 :57.07 :55.68	2000 Cubie Hernandez, SM 2001 Pat Buckner, SER 2002 Scott Low, MD 2003 James Sublette, SM 2004 Kris Prygrocki, SM 2005 Eric Macey, SM 2006 Luke Connor, SM 2007 Patrick Stange, MD 2008 Max Galindo, MD 2009 George Moll, SM 2010 Corey Lachance, SM 2011 Luke Morand, SM 2012 Spencer Carroll, MD 2013 Logan Wright, SM 2014 Jack Garcia, SM	:50.63 :54.54 :52.29 :55.17 :51.57 :52.69 :49.43 :50.59 :50.82 :52.95 :52.39 :51.49 :50.46 :50.00
2000 Robert Raney, SM 2001 Pat Buckner, SER 2002 Brian Renden, SM 2003 James Sublette, SM 2004 Cort DiStanislao, MD 2005 Ryan Tharaldson, SM 2006 Stephen Paff, MD 2007 Stephen Paff, MD 2008 Max Gallindo, MD 2009 George Moll, SM 2010 Sean Antonacci, MD 2011 Jesse Myers, SM 2012 Spencer Carroll, MD 2013 Logan Wright, SM 2014 Sam Slobodien, SM 2015 Kirby Slater, MD	:23.11 :23.99 :23.72 :24.45 :23.46 :24.11 :22.67 :23.40 :23.13 :23.40 :23.69 :22.97 :23.08 :22.26 :22.85	2000 Chase Gilomen, SM 2001 Charles Theriot, SJB 2002 Alex Rogers, SM 2003 Tony Martin, MD 2004 Mark Connor, SM 2005 Eric Stoker, SM 2006 Rodolfo Nieto, SER 2007 Eric Mear, SER 2008 Jeffrey Jarvis, MD 2009 Tyler Jankovich, SM 2010 Phillip Tran, MD 2011 Nick Carignan, SM 2012 Nick Carignan, SM 2013 David Bao, SM 2014 David Bao, SM 2015 Myles Stapelberg, MD	1:02.63 :58.65 1:04.54 1:00.05 1:00.10 :59.15 :59.62 1:00.04 :55.35 :58.55 :59.53 :57.55 :57.07 :55.68	2000 Cubie Hernandez, SM 2001 Pat Buckner, SER 2002 Scott Low, MD 2003 James Sublette, SM 2004 Kris Prygrocki, SM 2005 Eric Macey, SM 2006 Luke Connor, SM 2007 Patrick Stange, MD 2008 Max Galindo, MD 2009 George Moll, SM 2010 Corey Lachance, SM 2011 Luke Morand, SM 2012 Spencer Carroll, MD 2013 Logan Wright, SM 2014 Jack Garcia, SM 2015 Kirby Slater, MD	:50.63 :54.54 :52.29 :55.17 :51.57 :52.69 :49.43 :50.59 :50.82 :52.95 :52.39 :51.49 :50.46 :50.00
2000 Robert Raney, SM 2001 Pat Buckner, SER 2002 Brian Renden, SM 2003 James Sublette, SM 2004 Cort DiStanislao, MD 2005 Ryan Tharaldson, SM 2006 Stephen Paff, MD 2007 Stephen Paff, MD 2008 Max Gallindo, MD 2009 George Moll, SM 2010 Sean Antonacci, MD 2011 Jesse Myers, SM 2012 Spencer Carroll, MD 2013 Logan Wright, SM 2014 Sam Slobodien, SM 2015 Kirby Slater, MD 2016 Nick Classen, MD	:23.11 :23.99 :23.72 :24.45 :23.46 :24.11 :22.67 :23.40 :23.13 :23.40 :23.69 :22.97 :23.08 :22.26 :22.85 :22.51	2000 Chase Gilomen, SM 2001 Charles Theriot, SJB 2002 Alex Rogers, SM 2003 Tony Martin, MD 2004 Mark Connor, SM 2005 Eric Stoker, SM 2006 Rodolfo Nieto, SER 2007 Eric Mear, SER 2008 Jeffrey Jarvis, MD 2009 Tyler Jankovich, SM 2010 Phillip Tran, MD 2011 Nick Carignan, SM 2012 Nick Carignan, SM 2013 David Bao, SM 2014 David Bao, SM 2015 Myles Stapelberg, MD 2016 Corey Smith, MD	1:02.63 :58.65 1:04.54 1:00.05 1:00.10 :59.15 :59.62 1:00.04 :55.35 :58.55 :59.53 :57.55 :57.07 :55.68 :55.26 :53.61	2000 Cubie Hernandez, SM 2001 Pat Buckner, SER 2002 Scott Low, MD 2003 James Sublette, SM 2004 Kris Prygrocki, SM 2005 Eric Macey, SM 2006 Luke Connor, SM 2007 Patrick Stange, MD 2008 Max Galindo, MD 2009 George Moll, SM 2010 Corey Lachance, SM 2011 Luke Morand, SM 2012 Spencer Carroll, MD 2013 Logan Wright, SM 2014 Jack Garcia, SM 2015 Kirby Slater, MD 2016 Jack Klingler, MD	:50.63 :54.54 :52.29 :55.17 :51.57 :52.69 :49.43 :50.59 :50.82 :52.95 :52.39 :51.49 :50.46 :50.00 :50.42 :50.23
2000 Robert Raney, SM 2001 Pat Buckner, SER 2002 Brian Renden, SM 2003 James Sublette, SM 2004 Cort DiStanislao, MD 2005 Ryan Tharaldson, SM 2006 Stephen Paff, MD 2007 Stephen Paff, MD 2008 Max Gallindo, MD 2009 George Moll, SM 2010 Sean Antonacci, MD 2011 Jesse Myers, SM 2012 Spencer Carroll, MD 2013 Logan Wright, SM 2014 Sam Slobodien, SM 2015 Kirby Slater, MD 2016 Nick Classen, MD 2017 Nick Classen, MD	:23.11 :23.99 :23.72 :24.45 :23.46 :24.11 :22.67 :23.40 :23.13 :23.40 :23.69 :22.97 :23.08 :22.26 :22.85 :22.51 :22.60	2000 Chase Gilomen, SM 2001 Charles Theriot, SJB 2002 Alex Rogers, SM 2003 Tony Martin, MD 2004 Mark Connor, SM 2005 Eric Stoker, SM 2006 Rodolfo Nieto, SER 2007 Eric Mear, SER 2008 Jeffrey Jarvis, MD 2009 Tyler Jankovich, SM 2010 Phillip Tran, MD 2011 Nick Carignan, SM 2012 Nick Carignan, SM 2013 David Bao, SM 2014 David Bao, SM 2015 Myles Stapelberg, MD 2016 Corey Smith, MD 2017 Jack Reid, MD	1:02.63 :58.65 1:04.54 1:00.05 1:00.10 :59.15 :59.62 1:00.04 :55.35 :58.55 :59.53 :57.55 :57.07 :55.68 :55.26 :53.61 :54.74	2000 Cubie Hernandez, SM 2001 Pat Buckner, SER 2002 Scott Low, MD 2003 James Sublette, SM 2004 Kris Prygrocki, SM 2005 Eric Macey, SM 2006 Luke Connor, SM 2007 Patrick Stange, MD 2008 Max Galindo, MD 2009 George Moll, SM 2010 Corey Lachance, SM 2011 Luke Morand, SM 2012 Spencer Carroll, MD 2013 Logan Wright, SM 2014 Jack Garcia, SM 2015 Kirby Slater, MD 2016 Jack Klingler, MD 2017 Warren Loth, MD	:50.63 :54.54 :52.29 :55.17 :51.57 :52.69 :49.43 :50.59 :50.82 :52.95 :52.39 :51.49 :50.46 :50.00 :50.42 :50.23 :49.61
2000 Robert Raney, SM 2001 Pat Buckner, SER 2002 Brian Renden, SM 2003 James Sublette, SM 2004 Cort DiStanislao, MD 2005 Ryan Tharaldson, SM 2006 Stephen Paff, MD 2007 Stephen Paff, MD 2008 Max Gallindo, MD 2009 George Moll, SM 2010 Sean Antonacci, MD 2011 Jesse Myers, SM 2012 Spencer Carroll, MD 2013 Logan Wright, SM 2014 Sam Slobodien, SM 2015 Kirby Slater, MD 2016 Nick Classen, MD 2017 Nick Classen, MD 2018 Jakob Romo, SM	:23.11 :23.99 :23.72 :24.45 :23.46 :24.11 :22.67 :23.40 :23.13 :23.40 :23.69 :22.97 :23.08 :22.26 :22.85 :22.51 :22.60 :22.37	2000 Chase Gilomen, SM 2001 Charles Theriot, SJB 2002 Alex Rogers, SM 2003 Tony Martin, MD 2004 Mark Connor, SM 2005 Eric Stoker, SM 2006 Rodolfo Nieto, SER 2007 Eric Mear, SER 2008 Jeffrey Jarvis, MD 2009 Tyler Jankovich, SM 2010 Phillip Tran, MD 2011 Nick Carignan, SM 2012 Nick Carignan, SM 2013 David Bao, SM 2014 David Bao, SM 2015 Myles Stapelberg, MD 2016 Corey Smith, MD 2017 Jack Reid, MD 2018 Paul Finby, MD	1:02.63 :58.65 1:04.54 1:00.05 1:00.10 :59.15 :59.62 1:00.04 :55.35 :58.55 :59.53 :57.55 :57.07 :55.68 :55.26 :53.61 :54.74 :55.13	2000 Cubie Hernandez, SM 2001 Pat Buckner, SER 2002 Scott Low, MD 2003 James Sublette, SM 2004 Kris Prygrocki, SM 2005 Eric Macey, SM 2006 Luke Connor, SM 2007 Patrick Stange, MD 2008 Max Galindo, MD 2009 George Moll, SM 2010 Corey Lachance, SM 2011 Luke Morand, SM 2012 Spencer Carroll, MD 2013 Logan Wright, SM 2014 Jack Garcia, SM 2015 Kirby Slater, MD 2016 Jack Klingler, MD 2017 Warren Loth, MD 2018 Angel Sanchez, SM	:50.63 :54.54 :52.29 :55.17 :51.57 :52.69 :49.43 :50.59 :50.82 :52.95 :51.49 :50.46 :50.00 :50.42 :50.23 :49.61 :48.85
2000 Robert Raney, SM 2001 Pat Buckner, SER 2002 Brian Renden, SM 2003 James Sublette, SM 2004 Cort DiStanislao, MD 2005 Ryan Tharaldson, SM 2006 Stephen Paff, MD 2007 Stephen Paff, MD 2008 Max Gallindo, MD 2009 George Moll, SM 2010 Sean Antonacci, MD 2011 Jesse Myers, SM 2012 Spencer Carroll, MD 2013 Logan Wright, SM 2014 Sam Slobodien, SM 2015 Kirby Slater, MD 2016 Nick Classen, MD 2017 Nick Classen, MD 2018 Jakob Romo, SM 2019 William O'Sullivan, MD	:23.11 :23.99 :23.72 :24.45 :23.46 :24.11 :22.67 :23.40 :23.13 :23.40 :23.69 :22.97 :23.08 :22.26 :22.85 :22.51 :22.60 :22.37 :22.31	2000 Chase Gilomen, SM 2001 Charles Theriot, SJB 2002 Alex Rogers, SM 2003 Tony Martin, MD 2004 Mark Connor, SM 2005 Eric Stoker, SM 2006 Rodolfo Nieto, SER 2007 Eric Mear, SER 2008 Jeffrey Jarvis, MD 2009 Tyler Jankovich, SM 2010 Phillip Tran, MD 2011 Nick Carignan, SM 2012 Nick Carignan, SM 2013 David Bao, SM 2014 David Bao, SM 2015 Myles Stapelberg, MD 2016 Corey Smith, MD 2017 Jack Reid, MD 2018 Paul Finby, MD 2019 Jacob Stephen, MD	1:02.63 :58.65 1:04.54 1:00.05 1:00.10 :59.15 :59.62 1:00.04 :55.35 :58.55 :59.53 :57.55 :57.07 :55.68 :55.26 :53.61 :54.74 :55.13 :56.61	2000 Cubie Hernandez, SM 2001 Pat Buckner, SER 2002 Scott Low, MD 2003 James Sublette, SM 2004 Kris Prygrocki, SM 2005 Eric Macey, SM 2006 Luke Connor, SM 2007 Patrick Stange, MD 2008 Max Galindo, MD 2009 George Moll, SM 2010 Corey Lachance, SM 2011 Luke Morand, SM 2012 Spencer Carroll, MD 2013 Logan Wright, SM 2014 Jack Garcia, SM 2015 Kirby Slater, MD 2016 Jack Klingler, MD 2017 Warren Loth, MD 2018 Angel Sanchez, SM 2019 William O'Sullivan, MD	:50.63 :54.54 :52.29 :55.17 :51.57 :52.69 :49.43 :50.59 :50.82 :52.95 :51.49 :50.46 :50.00 :50.42 :50.23 :49.61 :48.85 :49.63
2000 Robert Raney, SM 2001 Pat Buckner, SER 2002 Brian Renden, SM 2003 James Sublette, SM 2004 Cort DiStanislao, MD 2005 Ryan Tharaldson, SM 2006 Stephen Paff, MD 2007 Stephen Paff, MD 2008 Max Gallindo, MD 2009 George Moll, SM 2010 Sean Antonacci, MD 2011 Jesse Myers, SM 2012 Spencer Carroll, MD 2013 Logan Wright, SM 2014 Sam Slobodien, SM 2015 Kirby Slater, MD 2016 Nick Classen, MD 2017 Nick Classen, MD 2018 Jakob Romo, SM	:23.11 :23.99 :23.72 :24.45 :23.46 :24.11 :22.67 :23.40 :23.13 :23.40 :23.69 :22.97 :23.08 :22.26 :22.85 :22.51 :22.60 :22.37	2000 Chase Gilomen, SM 2001 Charles Theriot, SJB 2002 Alex Rogers, SM 2003 Tony Martin, MD 2004 Mark Connor, SM 2005 Eric Stoker, SM 2006 Rodolfo Nieto, SER 2007 Eric Mear, SER 2008 Jeffrey Jarvis, MD 2009 Tyler Jankovich, SM 2010 Phillip Tran, MD 2011 Nick Carignan, SM 2012 Nick Carignan, SM 2013 David Bao, SM 2014 David Bao, SM 2015 Myles Stapelberg, MD 2016 Corey Smith, MD 2017 Jack Reid, MD 2018 Paul Finby, MD	1:02.63 :58.65 1:04.54 1:00.05 1:00.10 :59.15 :59.62 1:00.04 :55.35 :58.55 :59.53 :57.55 :57.07 :55.68 :55.26 :53.61 :54.74 :55.13	2000 Cubie Hernandez, SM 2001 Pat Buckner, SER 2002 Scott Low, MD 2003 James Sublette, SM 2004 Kris Prygrocki, SM 2005 Eric Macey, SM 2006 Luke Connor, SM 2007 Patrick Stange, MD 2008 Max Galindo, MD 2009 George Moll, SM 2010 Corey Lachance, SM 2011 Luke Morand, SM 2012 Spencer Carroll, MD 2013 Logan Wright, SM 2014 Jack Garcia, SM 2015 Kirby Slater, MD 2016 Jack Klingler, MD 2017 Warren Loth, MD 2018 Angel Sanchez, SM	:50.63 :54.54 :52.29 :55.17 :51.57 :52.69 :49.43 :50.59 :50.82 :52.95 :51.49 :50.46 :50.00 :50.42 :50.23 :49.61 :48.85



2022 Diego Dilao, SM

1:00.70

### Trinity League Champions-Boys Junior Varsity



O Freestyle		200 Freestyle Relay		100 Backstroke	
2000 Sean Indra, SM	5:52.16	2000 Santa Margarita	1:38.00	2000 Brett Myer, SM	:29.12
2001 Scott Collins, SM	5:27.21	2001 Santa Margarita	1:43.08	2001 Brett Myer, SM	1:02.35
2002 Toshi Kido, SM	5:44.86	2002 Mater Dei	1:41.03	2002 Alex Rogers, SM	1:01.83
2003 Peter Schloemer, MD	5:36.23	2003 Santa Margarita	1:39.24	2003 Tim Renden, SM	1:03.51
2004 John Nuccio, SM	5:37.57	2004 Santa Margarita	1:38.56	2004 Greg Welch, SM	1:03.04
2005 Sean Adl, SM	5:20.67	2005 Santa Margarita	1:35.87	2005 Greg Welch, SM	1:00.83
2006 Matt Wintheiser, MD	5:07.47	2006 Mater Dei	1:37.75	2006 Matt Wintheiser, MD	1:00.09
2007 Matt Wintheiser, MD	5:26.14	2007 Mater Dei	1:34.89	2007 Thomas Husen, SM	1:03.32
2008 Sam Digiovanni, MD	5:13.49	2008 Mater Dei	1:38.81	2008 Sean Donahue, MD	1:02.27
2009 Joseph Simmons, SER	5:27.46	2009 Santa Margarita	1:35.44	2009 Tyler Jankovich, SM	1:01.15
2010 Jacob Conway, MD	5:24.39	2010 Mater Dei	1:35.90	2010 Sean Antonacci, MD	:59.33
2011 Connor Anderson, SM	5:11.27	2011 Santa Margarita	1:36.40	2011 Donald Callender, MD	1:01.56
2012 Nicholas Silvers, MD	5:01.54	2012 Santa Margarita	1:35.11	2012 Jerod Magazine, SM	1:00.55
2013 Clint Hurdle, MD	5:05.40	2013 Mater Dei	1:32.73	2013 David Bao, SM	:59.75
2014 Kyle Monteleone, SM	4:51.92	2014 Santa Margarita	1:30.65	2014 David Bao, SM	:58.02
2015 Nick Lavayen, MD	5:03.91	2015 Mater Dei	1:33.60	2015 Justin Ko, MD	:57.57
2016 Joe Inoue, MD	4:57.71	2016 Mater Dei	1:31.25	2016 Alex Ness, SM	:57.61
2017 Harry Needell, SM	4:56.69	2017 Mater Dei	1:30.98	2017 Jack Gannaway, MD	:56.92
2018 Harry Needell, SM	4:55.59	2018 Santa Margarita	1:31.79	2018 Grant Thomas, MD	:59.44
2019 Harry Needell, SM	4:48.58	2019 Mater Dei	1:31.35	2019 Harry Needell, SM	:56.76
2021 Ryan Hattar, SM	4:56.78	2021 Santa Margarita	1:31.51	2021 Ethan Kaplan, MD	:55.02
2022 Cole Matsuoka, SM	5:01.82	2022 Santa Margarita	1:32.47	2022 Diego Dilao, SM	:57.30
) Breaststroke		400 Freestyle Relay		Team Champions	
2000 Lou Radie, SM	:33.55 *	2000 Santa Margarita	3:44.39	2000 Santa Margarita	623.00
2001 Scott Collins, SM	1:04.98	2001 Santa Margarita	3:47.30	2001 Santa Margarita	631.00
2002 Bryce Baker, MD	1:08.60	2002 Mater Dei	3:44.07	2002 Santa Margarita	518.00
2003 Nick Shorr, SM	1:08.60	2003 Santa Margarita	3:41.33	2003 Santa Margarita	643.00
2004 Pat Schaeffer, SM	1:10.21	2004 Santa Margarita	3:48.09	2004 Santa Margarita	689.00
2005 Sean Adl, SM	1:09.39	2005 Santa Margarita	3:34.94	2005 Santa Margarita	707.00
2006 Michael Tran, SM	1:05.85	2006 Mater Dei	3:35.92	2006 Santa Margarita	634.00
2007 Derek Elbertse, SM	1:07.55	2007 Mater Dei	3:26.30	2007 Santa Margarita	626.00
2008 Jeffrey Latham, MD	1:07.85	2008 Santa Margarita	3:30.50	2008 Mater Dei	617.00
2009 Alex Simmons, SM	1:09.70	2009 Santa Margarita	3:29.82	2009 Santa Margarita	564.00
2010 John Morin, SM	1:08.70	2010 Mater Dei	3:33.81	2010 Santa Margarita	650.50
2011 Sean Freeman, SM	1:07.48	2011 Santa Margarita	3:35.39	2011 Santa Margarita	703.00
2012 Justin Wang, MD	1:03.67	2012 Santa Margarita	3:32.66	2012 Santa Margarita	645.00
2013 Spencer Lupin, SM	1:05.76	2013 Santa Margarita	3:30.51	2013 Santa Margarita	605.00
2013 Spencer Lupin, Sivi		20110 . 35	2.22.11	2014 Santa Margarita	652.00
2014 Spencer Lupin, SM	1:03.52	2014 Santa Margarita	3:23.11	8	
	1:06.92	2014 Santa Margarita 2015 Mater Dei	3:23.77	2015 Mater Dei	625.00
2014 Spencer Lupin, SM		· ·		8	625.00
2014 Spencer Lupin, SM 2015 Keegan Coleman, MD	1:06.92	2015 Mater Dei	3:23.77	2015 Mater Dei	625.00 667.00
2014 Spencer Lupin, SM 2015 Keegan Coleman, MD 2016 Nick Classen, MD	1:06.92 1:04.35	2015 Mater Dei 2016 Mater Dei	3:23.77 3:23.50	2015 Mater Dei 2016 Mater Dei	625.00 667.00 625.50
2014 Spencer Lupin, SM 2015 Keegan Coleman, MD 2016 Nick Classen, MD 2017 Nick Classen, MD	1:06.92 1:04.35 1:04.86	2015 Mater Dei 2016 Mater Dei 2017 Mater Dei	3:23.77 3:23.50 3:21.72	2015 Mater Dei 2016 Mater Dei 2017 Mater Dei	625.00 667.00 625.50 <b>581.50</b>
2014 Spencer Lupin, SM 2015 Keegan Coleman, MD 2016 Nick Classen, MD 2017 Nick Classen, MD 2018 Erik Franck, MD	1:06.92 1:04.35 1:04.86 1:02.83	2015 Mater Dei 2016 Mater Dei 2017 Mater Dei <b>2018 Santa Margarita</b>	3:23.77 3:23.50 3:21.72 <b>3:21.38</b>	2015 Mater Dei 2016 Mater Dei 2017 Mater Dei 2018 Santa Margarita	625.00 667.00 625.50 <b>581.50</b> 613.00



3:24.68

2022 Santa Margarita

2022 Santa Margarita

685.00



### Trinity League Champions-Girls Open

200 Medley Relay		20
2000 Santa Margarita	2:13.22	
2001 Santa Margarita	2:19.49	
2002 Mater Dei	2:16.22	
2003 Rosary	2:15.47	
2004 Santa Margarita	2:11.94	
2005 Santa Margarita	2:16.13	
2006 Santa Margarita	2:14.58	
2007 Santa Margarita	2:13.46	
2008 Santa Margarita	2:14.50	
2009 Santa Margarita	2:09.37	
2010 Santa Margarita	2:13.11	
2011 Mater Dei	2:04.08	
2012 Mater Dei	2:03.61	
2013 Santa Margarita	2:00.88	
2014 Santa Margarita	2:01.45	
2015 Santa Margarita	2:06.60	
2016 Santa Margarita	2:05.38	
2017 Santa Margarita	2:02.96	
2018 Santa Margarita	2:08.19	
2019 Santa Margarita	2:04.31	
2021 Santa Margarita	2:01.91	
2022 Santa Margarita	2:02.80	
50 Freestyle		50
2000 Dallas Goshall, SM	:29.54	

00 Fr	eestyle	
2000	Leslie Christiansen, MD	2:31.67
2001	Frances Miles, STJ	2:24.07
2002	Marina Hernandez, SM	2:28.03
2003	Corey Best, MD	2:20.13
2004	Emily Harper, SM	2:18.41
2005	Mackenzie Maurer, SM	2:14.77
2006	Brittany Hastings, SM	2:25.99
2007	Dante Luke, SM	2:16.77
2008	Clare Lenard, SM	2:17.74
2009	Olivia Romo, SM	2:22.99
2010	Angela Hunter, ROS	2:16.51
2011	Nicole LaBruna, SM	2:16.08
2012	Stefanie Goldbach, MD	2:11.26
2013	Fiona Goh, SM	2:06.73
2014	Riley Cunningham, SM	2:01.23
2015	Claudia Gonzalez, SM	2:15.07
2016	Natalie Tuerk, SM	2:00.46
2017	Jane Hutchinson, SM	2:09.04
2018	Mara Loughlin, SM	2:09.51
2019	Nicole Tyner, MD	2:11.30
2021	Natasha Kieckhafer, SM	2:09.03
2022	Jamie Ciborowski, SM	2:08.30

100 Ind	ividual Medley	
2000	Jessica Jarmul, MD	1:12.6
2001	Renae Logston, MD	1:17.3
2002	Whitney Middleton, ROS	1:15.4
2003	Danielle Husen, SM	1:12.8
2004	$Courtney\ Rosenquist, SM$	1:12.8
2005	Jessica Stevenson, SM	1:13.5
2006	Jennifer Dixon, SM	1:14.6
2007	Allison Pulley, SM	1:12.5
2008	Samantha Goff, SM	1:16.8
2009	Emily Hamann, SM	1:12.1
2010	Tori Jankovich, SM	1:12.7
2011	Audrey Thellman, MD	1:09.8
2012	Audrey Thellman, MD	1:07.8
2013	May Li, SM	1:07.9
2014	Kristine Liao, SM	1:04.9
2015	Mary Hutchinson, SM	1:10.6
2016	Jane Hutchinson, SM	1:06.2
2017	Jane Hutchinson, SM	1:07.7
2018	Angelina Mejia, SM	1:09.0
2019	Katherine Watson, MD	1:10.5
2021	Kelly Lu, SM	1:08.6
2022	Kelly Lu, SM	1:06.7

D Freestyle	
2000 Dallas Goshall, SM	:29.54
2001 Chris Portillo, STJ	:28.91
2002 Beth King, MD	:28.89
2003 Rebecca McCall, ROS	:28.20
2004 Eileen Mahoney, SM	:28.84
2005 Mackenzie Maurer, SM	:28.50
2006 Danielle Carlson, SM	:28.80
2007 Bridget Terrebonne, MD	:29.06
2008 Clare Lenard, SM	:27.55
2009 Darian Podmajersky, OL	:27.62
2010 Erin Kenney, SM	:28.82
2011 Courtney Garcia, JS	:27.54
2012 Portia Alexander, OLU	:27.15
2013 Nisha Goddard, SM	:27.49
2014 Delaney Mazelin, SM	:25.89
2015 Delaney Mazelin, SM	:25.78
2016 Mia Chanove, SM	:27.09
2017 Kori Bento, SM	:26.08
2018 Ashley Nguyen, MD	:27.10
2019 Bianca Bays, MD	:26.37
2021 Anna Krishnan, SM	:26.96
2022 Kelly Lu, SM	:26.80

0	Butt	erfly	
	2000	Kim Bahnsen, SM	:33.82
	2001	Renae Logston, MD	:33.50
	2002	Laura Billeci, MD	:32.23
	2003	Lisa DelaPena, ROS	:32.53
	2004	Jessica Bunkis, SM	:29.97
	2005	Alexandra Kuhle, MD	:33.46
	2006	Jackie Biss, SM	:33.76
	2007	Jackie Biss, SM	:31.99
	2008	Kelsey Walker, SM	:33.20
	2009	Emily Hamann, SM	:30.56
	2010	Emma Tice, ROS	:31.50
	2011	Jamie Patton, MD	:30.19
	2012	Jamie Patton, MD	:30.16
	2013	Hannah Johnston, SM	:30.59
	2014	Hannah Johnston, SM	:29.80
	2015	Stephanie Morris, SM	:29.17
	2016	Katherine Todor, SM	:29.60
	2017	Katherine Todor, SM	:29.92
	2018	Allie Pincus, JS	:29.32
	2019	Morgan Davies, SM	:30.29
	2021	Anna Krishnan, SM	:29.72
	2022	Emma Tijanich, SM	:28.89

100 Frees	tyle	
2000 Kr	istina Plante, SM	1:04.37
2001 Fra	inces Miles, STJ	1:04.21
2002 Be	th King, MD	1:04.12
2003 Re	becca McCall, ROS	1:02.47
2004 Ch	anning Miller, SM	1:03.94
2005 Jul	ia Mekrut, SM	1:04.54
2006 Da	nielle Carlson, SM	1:02.75
2007 Da	nte Luke, SM	1:01.52
2008 An	a Augustson, SM	1:05.98
2009 Da	rian Podmajersky, OL	1:03.23
2010 Bri	ttany Cooper, ROS	1:02.08
2011 Ste	fanie Goldbach, MD	1:00.64
2012 Ste	fanie Goldbach, MD	:59.59
2013 Fig	ona Goh, SM	:59.33
2014 Ril	ley Cunningham, SM	:55.83
2015 De	laney Mazelin, SM	:56.52
2016 Na	talie Tuerk, SM	:55.81
2017 Ca	meron Christensen, SM	1:00.58
2018 Sav	vannah Burns, SM	:58.61
2019 En	nily McCarthy, SM	1:00.44
2021 Ka	ssidy Goddard, SM	:58.17
2022 Jai	mie Ciborowski, SM	:57.48



### Trinity League Champions-Girls Open



200 Freestyle Relay	
2000 Mater Dei	1:56.91
2001 St. Joseph	2:00.67
2002 Santa Margarita	2:04.31
2003 Rosary	1:58.42
2004 Santa Margarita	1:58.33
2005 Santa Margarita	2:01.09
2006 Santa Margarita	1:54.70
2007 Santa Margarita	1:56.75
2008 Santa Margarita	2:00.93
2009 Santa Margarita	2:01.32
2010 Santa Margarita	1:56.77
2011 Mater Dei	1:55.49
2012 Mater Dei	1:53.27
2013 Santa Margarita	1:49.23
2014 Santa Margarita	1:46.98
2015 Santa Margarita	1:55.13
2016 Santa Margarita	1:50.79
2017 Santa Margarita	1:52.23
2018 Jserra	1:53.68
2019 Santa Margarita	1:54.18
2021 Mater Dei	1:56.96

2022 Santa Margarita

0 E	Backstroke	
2	000 Heidi Kallen, SM	:33.38
2	001 Erica Welch, SM	:35.85
2	002 Kelly O'Brien, STJ	:35.95
2	003 Jackie Dechaves, ROS	:33.15
2	004 Tiffany Martin, SM	:33.46
2	005 Lauren Weiss, SM	:34.29
2	006 Allison Pulley, SM	:34.13
2	007 Allison Pulley, SM	:34.11
2	008 Gabby Carpello, ROS	:33.52
2	009 Olivia Romo, SM	:34.17
2	010 Tori Jankovich, SM	:34.17
2	011 Sydney Blubaugh, MD	:31.89
2	012 May Li, SM	:30.01
2	013 May Li, SM	:30.39
2	014 Nisha Goddard, SM	:30.70
2	015 Stephanie Morris, SM	:30.84
2	016 Katherine Tudor, SM	:31.63
2	017 Ashley Park, SM	:31.58
2	018 Savannah Burns, SM	:30.88
2	019 Makena Tozzer, SM	:31.64
2	021 Kassidy Goddard, SM	:30.07
2	022 Dolma Arow, SM	:31.02

D Breaststroke	
2000 Jessica Blakeney, SM	:37.50
2001 Veronica Rosenquist, SM	:39.61
2002 Brigid Burnham, MD	:36.67
2003 Courtney Rosenquist, SM	:38.85
2004 Eileen Mahoney, SM	:37.53
2005 Elizabeth Heisler, SM	:37.32
2006 Devon Luke, SM	:39.07
2007 Alisa Olson, SM	:37.73
2008 Samantha Goff, SM	:36.42
2009 MacKayla Class, OL	:37.55
2010 Carrie Dubeau, SM	:38.62
2011 Audrey Thellman, MD	:34.56
2012 Audrey Thellman, MD	:34.88
2013 Elizabeth Morris, SM	:34.40
2014 Delaney Mazelin, SM	:34.46
2015 Shawdy Hedayati, SM	:37.59
2016 Samantha Loughlin, SM	:38.47
2017 Maggie Moran, MD	:37.76
2018 Kelly Woolfenden, SM	:34.69
2019 Kelly Woolfenden, SM	:35.47
2021 Ava Chamkhaleh, SM	:37.43
2022 Emma Tijanich, SM	:35.16

400 Freestyle Relay	
2000 Santa Margarita	4:29.62
2001 St. Joseph	4:27.53
2002 Mater Dei	4:33.51
2003 Santa Margarita	4:28.13
2004 Santa Margarita	4:21.85
2005 Santa Margarita	4:21.15
2006 Santa Margarita	4:27.29
2007 Santa Margarita	4:18.96
2008 Santa Margarita	4:24.28
2009 Santa Margarita	4:25.38
2010 Santa Margarita	4:18.26
2011 Mater Dei	4:11.55
2012 Mater Dei	4:02.72
2013 Santa Margarita	4:04.52
2014 Santa Margarita	3:50.52
2015 Santa Margarita	4:04.64
2016 Santa Margarita	3:57.76
2017 Santa Margarita	4:12.10
2018 Santa Margarita	4:06.02
2019 Mater Dei	4:10.72
2021 Santa Margarita	4:03.94
2022 Santa Margarita	4:02.71

1:54.35

eam cnampions	
2000 Santa Margarita	609.00
2001 Santa Margarita	513.00
2002 Mater Dei	514.00
2003 Santa Margarita	547.50
2004 Santa Margarita	661.00
2005 Santa Margarita	643.00
2006 Santa Margarita	649.00
2007 Santa Margarita	623.00
2008 Santa Margarita	615.00
2009 Santa Margarita	585.00
2010 Santa Margarita	612.00
2011 Mater Dei	505.00
2012 Mater Dei	567.00
2013 Santa Margarita	637.00
2014 Santa Margarita	633.50
2015 Santa Margarita	629.00
2016 Santa Margarita	621.00
2017 Santa Margarita	526.50
2018 Santa Margarita	582.00
2019 Santa Margarita	584.00
2021 Santa Margarita	581.00
2022 Santa Margarita	612.00



### Trinity League Champions-Boys Open

200 Medley Relay	
2000 Servite	2:03.25
2001 Servite	1:56.07
2002 Servite	2:05.28
2003 Servite	1:59.57
2004 Servite	2:00.60
2005 Santa Margarita	1:55.95
2006 Santa Margarita	1:56.30
2007 Santa Margarita	1:53.95
2008 Servite	1:53.93
2009 Mater Dei	1:56.81
2010 Santa Margarita	1:59.10
2011 Santa Margarita	1:52.93
2012 Santa Margarita	1:55.97
2013 Santa Margarita	1:52.80
2014 Mater Dei	1:52.70
2015 Mater Dei	1:53.07
2016 Servite	1:51.33
2017 Mater Dei	1:48.16
2018 Mater Dei	1:49.10
2019 Mater Dei	1:51.65
2021 Mater Dei	1:51.53
2022 Santa Margarita	1:51.29
50 Freestyle	

200 Fre	estyle	
2000	Jeff Paquet, SER	2:12.17
2001	Brett Hurley, SER	2:00.36
2002	Cort Distanislao, MD	2:14.17
2003	Phillip Simmons, SER	2:05.00
2004	Andrew Orr, SER	2:16.27
2005	Mike Alosio, SM	2:03.10
2006	Max Gallindo, MD	2:03.00
2007	Paul Connor, SM	2:00.33
2008	Brian Maurer, SM	2:01.57
2009	Corey Lachance, SM	2:03.63
2010	Patrick Harding, SER	1:57.03
2011	Neil LeVecke, MD	1:59.04
2012	Langley Petrie, SM	2:00.53
2013	Liam McClafferty, SER	1:53.75
2014	Brandon, Aguirre, SM	1:57.04
2015	Joey Secard, MD	1:55.74
2016	Jack Reid, MD	1:53.46
2017	Ben Teske, SER	1:54.74
2018	Clay Kaneko, MD	1:54.54
2019	Drew Mena, MD	1:59.10
2021	Rylan Piani, MD	1:58.71
2022	Matthew Wood, SM	2:01.67

100 Individu	al Medley	
2000 Joe O	Sullivan, MD	1:07.61
2001 Adam	McCall, SER	1:02.96
2002 Nick S	Stauber, SER	1:04.40
2003 Joe D	evoy, SER	1:08.52
2004 Nolan	Cannon, SER	1:07.33
2005 Isiahs	Ramirez, SJB	1:06.20
2006 Ivan N	Martinez, MD	1:05.80
2007 Blake	Bunte, SM	1:04.53
2008 Nick l	Rodriguez, MD	1:04.70
2009 Sean	Freeman, SM	1:05.02
2010 Adam	Rutz, SJB	1:07.10
2011 Ryan	Finney, SM	1:03.70
2012 Adam	Campbell, JS	1:04.87
2013 Sam S	Slobodien, SM	1:02.90
2014 Kirby	Slater, MD	1:02.17
2015 Daws	on Gresch, OLU	1:04.10
2016 Nicho	las Maramica, SM	1:01.35
2017 Ryan	Lee, SER	1:00.22
2018 Willia	m O'Sullivan, MD	:58.93
2019 Julio I	Delgado, MD	1:02.83
2021 Zacha	ry Woods, MD	:59.73
2022 Evan	Bueras, SM	:59.61

0	Freestyle	
	2000 Matt Garcia, SER	:25.22
	2001 Tony Arriaga, SER	:27.84
	2002 Tony Miles, SER	:26.96
	2003 Charlie LeVasseur, SM	:24.54
	2004 Ryan Tharaldson, SM	:24.99
	2005 Kevin Griley, MD	:24.99
	2006 Eric Martin, SM	:24.58
	2007 Jeffrey Lathan, MD	:24.57
	2008 George Moll, SM	:24.42
	2009 Michael Matich, MD	:25.18
	2010 Brian Hastings, SM	:23.83
	2011 Greg Hansen, SM	:24.35
	2012 Sam Slobodien, JS	:24.79
	2013 Jack Garcia, SM	:23.94
	2014 Christian Hockenbury, MD	:23.76
	2015 Nick Van Horn, MD	:23.21
	2016 Oliver Teitscheid, MD	:23.58
	2017 Oliver Teitscheid, MD	:23.20
	2018 William Ludovico, MD	:23.00
	2019 Emmett Gallivan, MD	:24.09
	2021 Tyler Davis, MD	:24.41
	2022 Milan Sumich, JS	:24.00

O Butterfly	
2000 Jeff Paquet, SER	:30.57
2001 Chris Lingle, SER	:29.32
2002 Tim Renden, SM	:33.61
2003 Daniel Garcia, SER	:28.73
2004 Mike Cocchi, SER	:28.90
2005 Alex Maher, SM	:29.39
2006 Tommy Jankovich, SM	:28.04
2007 Kevin Dowe, SM	:27.28
2008 Matt Cocchi, SER	:26.20
2009 Michael Matich, MD	:26.81
2010 Ryan Manoogian, SM	:27.47
2011 Ryan Finney, SM	:27.10
2012 Garrett Kaltenbach, JS	:27.06
2013 Liam McClafferty, SER	:26.41
2014 Jacob Good, SM	:25.86
2015 Jacob Wright, SM	:25.37
2016 Jake Bays, MD	:26.00
2017 Ben Teske, SER	:26.14
2018 William O'Sullivan, MD	:26.31
2019 Cas Stevens, MD	:27.67
2021 Zachary Woods, MD	:26.99
2022 Evan Bueras, SM	:24.32

56.06
53.66
54.71
55.47
56.04
56.45
56.69
54.09
53.37
54.87
52.49
53.81
53.20
52.38
52.63
51.92
52.57
51.38
51.17
53.54
53.37
53.04



### Trinity League Champions-Boys Open



<b>200 Freestyle Relay</b> 2000 Servite 1:48	
2000 501110	
2001 Servite 1:51	
2002 Santa Margarita 1:52	69
2003 Servite 1:44	
2004 Santa Margarita 1:48	
2005 Santa Margarita 1:43	
2006 Santa Margarita 1:41	
2007 Santa Margarita 1:41	26
2008 Servite 1:40	.01
2009 Mater Dei 1:46	.12
2010 Santa Margarita 1:42	22
2011 Mater Dei 1:38	.86
2012 Santa Margarita 1:40	.06
2013 Servite 1:36	.33
2014 Mater Dei 1:37	.53
2015 Mater Dei 1:36	.40
2016 Mater Dei 1:36	49
2017 Mater Dei 1:36	
2018 Mater Dei 1:36	.16
2019 Mater Dei 1:38	.48
2021 Mater Dei 1:39	.08
2022 Santa Margarita 1:41	

O Backstroke	
2000 Ramino Gallegos, MD	:32.90
2001 Adam McCall, SER	:29.09
2002 Tony Miles, SER	:29.74
2003 Tony Miles, SER	:30.14
2004 Blake Mellgren, SM	:30.75
2005 Mike Lockett, SM	:30.31
2006 Thomas Husen, SM	:30.57
2007 Garrison Nauman, SM	:29.18
2008 Connor McKhann, OL	:29.86
2009 Andrew Michalak, SER	:31.70
2010 Ryan Manoogian, SM	:31.15
2011 Joseph Busch, MD	:29.42
2012 Drew Thomas, MD	:29.06
2013 Austin Clark, SM	:28.96
2014 Sean Duncan, MD	:28.34
2015 Jack Klinger, MD	:28.55
2016 Warren Loth, MD	:28.56
2017 Preston Sanders, MD	:28.49
2018 Ethan Kaplan, MD	:28.08
2019 Jack Peterson, MD	:30.39
2021 Joseph Yocum, MD	:30.43
2022 Jace Williams, JS	:28.96

iO Breaststroke	
2000 Matt Garcia, SER	:33.18
2001 Brian Finnerty, SER	:34.26
2002 Sean Bougler, SER	:34.90
2003 Justin Josen, SJB	:32.93
2004 Nolan Cannon, SER	:32.67
2005 Derek Elbertse, SM	:32.60
2006 Tommy Jankovich, SM	:32.78
2007 Ross Kirkbaumer, SM	:32.83
2008 Michael O'Toole, MD	:31.84
2009 Juan Pablo Jose Ramos, MD	:32.79
2010 Adam Rutz, SJB	:34.14
2011 Brian Luong, SER	:31.95
2012 Ryan Melosini, SM	:30.98
2013 Will Lapkin, SER	:30.75
2014 Alex Piecuch, SM	:32.13
2015 Chris Martinez, MD	:33.68
2016 Jake Bays, MD	:30.98
2017 Ryan Lee, SER	:30.05
2018 Keith Openshaw, MD	:30.85
2019 Shane Baird, SM	:30.97
2021 Ryan McClintick, SM	:30.31
2022 James Zhou, SM	:31.73

00 Freestyle Relay	
2000 Servite	3:56.52
2001 NA	NA
2002 Servite	4:09.24
2003 Servite	3:56.98
2004 Santa Margarita	3:55.64
2005 Santa Margarita	3:52.77
2006 Santa Margarita	3:45.85
2007 Santa Margarita	3:45.09
2008 Servite	3:43.25
2009 Mater Dei	3:51.92
2010 Santa Margarita	3:49.93
2011 Mater Dei	3:40.29
2012 Santa Margarita	3:43.55
2013 Servite	3:32.46
2014 Mater Dei	3:30.65
2015 Mater Dei	3:31.59
2016 Mater Dei	3:37.58
2017 Mater Dei	3:33.18

3:34.28

3:45.37

3:39.63

3:39.64

2018 Mater Dei

2019 Mater Dei

2021 Mater Dei

2022 Santa Margarita

Team Champions	
2000 Servite	348.00
2001 Servite	271.00
2002 Servite	325.00
2003 Servite	453.00
2004 Santa Margarita	498.00
2005 Santa Margarita	578.00
2006 Santa Margarita	641.00
2007 Santa Margarita	515.00
2008 Servite	523.00
2009 Santa Margarita	506.00
2010 Santa Margarita	575.00
2011 Santa Margarita	558.00
2012 Santa Margarita	571.00
2013 Santa Margarita	545.00
2014 Mater Dei	517.00
2015 Mater Dei	621.00
2016 Mater Dei	528.00
2017 Mater Dei	533.50
2018 Santa Margarita	488.00
2019 Santa Margarita	501.00
2021 Mater Dei	598.00
2022 Santa Margarita	604.00





For the first time ever, the Santa Margarita Catholic High School girls' swim team is 5w high school national champion. The Eagles' program was previously the top independent school in 2017 and 2021, but this year, Sonta Margarita finished 10.5 points ahead of Carmel, the public school national champion, in the mythical rankings to earn the crown.

Santa Margarita Catholic High School (located in Rancho Santa Masgarita in Southern Colifornia—about five miles northeas of Mission Virgo) is led by co-head couches and brothers, Ros and Rich Blanc. Ron works in admissions at the school, while Rich traches economics and besiness management, and the two have been at the belm of the swimming program since 1996.

During that time, Santa Margarita has won nine CIF (California) Southern Section titles, including eight straight since 2014 (not counting 2020, when most of the high school season was cancelled due to COVID-19). This year also saw the Engles capture a fourth rutica stata championship.

You can now add the school's first national championship to

The Blanc brothers have been eyeing the national title for years, and it meant a lot to them to secure this year's championship.
"Considering that we've been oraching for 35 years and this is

the first time we've been able to win the Somming World mythical autional champiouship, it's pretty incredible," Ron said.

"It's something that we never imagined we would do when we started this," Rich solded, "When we started out, we just wanted to be a good influence on hids and see how fast we could get our swimmers, but to be able to do this is a dream cause true and

something that we don't take for granted."

#### TALENT RUNS DEEP

The pieces fell into place perfectly for Santa Margarita this year. Several swimmers relocated to the area during the COVID pasternic, and the girls' variety fears unded up with 29 swimmers, much higher than the varial 16. That included 10 freshmen who much variety and als sentions who are justing. Division I swim teams that fall. So the Blancs encled up with one of the deepest teams they had ever coached.

"I think once you have that depth, once you have that quality "I time ence you neve mae expend enter you neve me spansor young other kids just want to be a part of it becomes they know that if they swin with mismad kids that bave similar goals and values, it's going to push them to be better, too, "Rich said. "The seam just kind of pushed each other and just made each other better."

California holds high school awarening in the spring, so Santa Margarita was getting their season underway in February when their closest competition, Carmel, was swimming at Indiana's state championship meet. The coaches brought up Carmel's performances with their awinesses to give them semething to chase, and those

and-of-scenon goals helped being the team closer together.

Early in the season, the coaches started to sense the special

so PICTURED ABOVE Leading the individual scoring for burns Pumparturean freedman Tragen O'Delt, who radiast 20 paints as the top high actual network the country in the 200 IM (total 15) and the fourth-ranked too functions to my). The size fundated number up to Claim Current as Sectionary World's Pensale School | Section 100 Immediately (Fried Country) Santa Margarita Catholic High School | or Weekly-Pensale With School Swimmer of the Viso: (Photo Courtsoy Santa Margortta Ca



2021-2022 HIGH SCHO CHAMPIONSHIP HEAT SHEET

> When the swammers returned to their hotel that evening after prelims, Rich remembered being struck by their attitude and intensity as they grapaned for the record attempt the next day.

2021 2022 HGH SC

LEANNE SMITH

"Lynally, we like to have a tour dinner and then get the Eith back to their rooms for finals the next day," Rich said, "All those girls were so focused. They were over, than we go to bed early? We want to got a good night's net for the next day." Deadly, you're checking curfew to make were everyone is safe."

The moment when they broke the second, becoming the first high school turn to swim under \$13 and swimming a time not far off what it taken to more at the NCAA Championships? Surreal.

"I remember going to talk to the girls right afterward, and I

told them, 'In the 50 or 60 years high school swimming has been going on in the United States, the floor of you just distribut race faster than any floor girls ever, "Rich said, "I could see by the look as their faces that I clear't think they really processed that, attlan. It was erruif and very humbling, actually, to be able to do something

#### TOTAL TEAM SUPPORT

That moved-breaking performance was undoubtedly special, but one of the couches' Experise parts of this championship season had nothing to do with performances or maing. It was seeing the entire team support each other and support the team's overall goals, even if mers missed out on apportunities because of the tests 's size and depth

With high school awimming, it's much more of a team sport, and I think of the friendships that the girls make with each other is something that sets high school swimming apart." Rich said. "At the sectional meet, a lot of the kids that would have bad a qualifying time but didn't get a chance to compete, they were there for us, and they were leading all the cheers. And in our local newspaper, the land picture was not of any of the kids swimming in their nices, but it was all the kids obsering from bekind the blocks."

#### NATIONWIDE RIVALRY

free months later, Ron went to watch some of his high school wimmers competing at junior nationals, which were held close be in by are, and he found that some of the Santa Margarita swimmers had already become friends with swimmers from Curnel.

When the Carned witnesses in reduced the Carned team over the times. When the Carned witnesses introduced themselves, he already know their names because he fad scouled the Carned team over the internet, but he enjoyed seeing switnmers from the cross-country reads going as know each other in previous. Several Sents Margarita switnmers have expressed interest in naveling to Indiana for a dual country. must against Carmel, but the non-swertapping high school sensors

would make that difficult.
"It was just fun to host that they have the same interest in how our kide are doing sed how our team is doing," Ren usid. "We have a nationwide rividity—a good, thientily, respectful rividity with another high school that is 2,000 miles away." •

## 2022 GIRLS HIG



sion Justina Kimur. as Olympic Triefs finalist in 2021 and heading to the University of Seathern California this full, was third in the mythical cardings in the 200 feetings (e.g., 0) and reventh in the 100 betterfly (2003). See also contributed to the other Eagle relays the 200 receiving stary descend in the nation at 1:30 o() and the (co) feet using that set an overall national high echool second of 314,00. [Flatto Coursey Seata Mangatha Cathelle High School] rd individual medley rulay, as event where all four girls swam a "Orange County high school swimming (in Southern California)

nature of their team in a relay-only more, which began with a 400

is very strong, but only a few turns had ever broken 4.00 in this selay, where basically the four gets average under 1.00," Ren said. "And the girls went 3:47, and they utterly destroyed that time. This was the first week of the season. They weren't rested. They weren't tapered, and to know that they were this fast was a great (sign) for what was to happers"

#### CHAMPIONSHIP-LEVEL TIMES

And by the time May rolled around, Sierta Magarita recorded championship-level times that voulted the Engles into the top spot.

Leading the way was freshman Trague O'Dell, who was the top high school awinamer in the country in the 200 IM with a murk of U.SS.FS, a murk already quick enough to score at the NCAA Championships. O'Dell was also fourth nationally in the 100 backstroke (52.27).

Senior Justina Kozan, an Olympic Trials finished in 2021 and booting to the University of Southern California this fall, was third in the mythical makings in the 200 freestyle (144.63) and seventh in the 100 busnethy (32.65), and exploration this fall, was third 11th in the 50 free (22.45) and finished 14th in the 100 free (40.34). Junior Macky Hodges ned for minh in the 100 free (49.34).

The Eagles were especially strong in the relay events, with the team securing rational second-place finishes in both the 200 medley relay (Hodges, O'Dell, Kosan, senior Lindsay Ervin: 1:39.04, lens then a half-second off the national independent school record) and 200 free relay (freshman Grazyn Aquino, Sahrino, Ervin, Hodges: 1:32.12), while the 400 free relay town of Hodges, Salvino, O'Dell and Keener set an overall national high school record with a mark of 3:14.80, branking the provious record set in 2015 by a Carmel aquad that included future NCAA standouts Veronica Burchill, Claim

Adams and Amy Bilguist.

That four-tone had already lowered their own independent school record in the raisy at the CIF-SS Championships and in prelima at the mane championships, "It was the guts who gut together and said," We can totally do this. We just have to shave off just a limit but from r, ch person," They really attacked that race with gusto in the final,

10 SW

FOLLOWING IS A MOCK HEAT SHEET OF THE GIRLS' MYTHICAL NATIONAL CHAMPIONSHIPS, BASED ON THE TOP TIMES SWUM DURING THE 2021-22 HIGH SCHOOL SEASON.

#### EVENT #1 200 YARD MEDLEY RELAY

Fossil Hidge—Ft. Collins, Co. (2-10-18) 1:38.13 Andre Stevers, Orchants, Color (Shins, Gree Alexs Hampeth Hull-Nestwille, Th. (2-9-18) 1:38,77

CHAMPIONSHIP LANE I	Bookles Last — Brokkes; NL	141.0
DANE 2	Chery Carls Expressed Whape, Co.	1403
LANES	Hew Yor.—Wheethy, E.	1991
LARE 6	Cornel - Cornel In.	13451
LANES	Santa Rargionia - Mandro Santa Marquetto, G.	1.99
DARLY.	Davis Senior—Gents, Ta	14001
LANE?	Patrice—Bradle, Co.	140
LAVER	Regardant - Harris, Co.	54131

LANE?	Territor—Bradler, Co.	147,00
LANER	Regarieus - Hanny, Co.	54139
C0059C4TI	ON TIME	
LATE T	Nations Hordson - Montgomety Cly., Fig.	1404
LANEZ	Forest Nage — Fort Collins, Co.	14259
LANES	Majerie Wist - Wellerke, Wi.	19039
LANE #	Sattefield - Haytrarbet, Vs	1414
DAMES	Harmor Southeastern - Holers, br.	54130
UNIER	Zerode Zanatik, is	JALIT
DARLE	Empresid - Houses, Tr.	1,42,61
DAMER	Compelled a Messay, Co.	34238

EVENT #2
200 YARD PREESTYLE
NATIONAL RECORD: PUBLIC SCHOOL
Dagny KONTEN-Minot, NJJ, (1)-14-60] E42.BT
NATIONAL RECORD INDEPENDENT SCHOOL
RECORD INDEPENDENT SCHOOL Katie Ledecky-Stone Ridge, Md. (2:7-15) 1:41.55

LAM		Cavir Sirrors, N Sand Hourt, NT	1464
LUI	12	Anniu Farthe, Sa Dearfold, K.	14651
1216	ii.	Judini Rosey, N.—Larco Mingarita, Ca	1966
LANE	4	Tark Whos, Sc.—Bortok Hastery, Vs	.1#33
LAM	1	Distinged, h.—Stole fithe MI.	14431
LIM	16	Claim Taggie, St. —St. Imagh, Co.	J##
UAM	17	Annahea Noesch, St Vandrung Hills, HL.	.18134
LAM	18	Lans Rayes, X — Hoter Sains, 6)	140.00
CON	SOLATION	WIL .	
CAM	1	finity form, Se - Bubble Outlines, Ills.	186.91
UM	12	Kotherbre Helen, Se. — South County, Va	14640
CAM	18	Some Carded, it Countries, FL	14530
CAN	16	Josephine Burney, 25 — Follows, In	7,6624
Litte	18	Repliet Mility Sc Openi Crest, Sc.	.04636

Bally History St. - Consolist Co. -

Refun Cotton, b. -- Gees Ingre, N.C. Birth Malls, St.—Red Cleans Sentences, Rt., 1 66 87

CONGRATULATIONS

CASES

CHEP CHER

### EVENT #3 200 YARD INDMOUAL MEDLEY NATIONAL RECORD FUBLE SCHOOL Torr Husbe—Voltmen, Yu. (2-22-21) 1-53-73 MATIONAL RECORD INDEPINIENT SCHOOL Elic Easilin—Croan Lumberra, Ca. (3-10-13) 1-53-70

	SANF FINAL Exto Christopherum Sa. — Mecroprotes Sa.	1000000
SME	ELES CANDIDALISMOST - MALLANDING CO.	
LINEZ	Sarry Rett. St.—Front Ratge, Co.	_138,0
LINES .	Zieg Dixon, St.—Cardele, No.	114.8
LANEA	Trager (Clief, fr Sans Warperts, Ca	153.15
CHES	Blog Whole, it — Figers Park, MT	155.75
(ARCE	(net flages, Sc.—landard, R	- NACE
LAMES	Charlotte Blad, in Cary Academy, MC	
LINES	Some Statut, Sr Zirevolla, In	10/0
CONSOLATI		
LANEL	Anna Haran, St.—Bakke in Street, Fa	11633
18973	And of Property is - Proper Marcel To	946.63

Gig Library, In -- Westminster, Ga

Early Thompson, So.—Ridge, NJ. ....

Martins Preset, St. -- Destargy, Uh.

138.55

11970

LEVE	Egypheli Stall, Ir — Anombred, W.	
UNCT	State Operating - History May, Mil.	158/0
LINES	Stateth St. it — Lambry Sc.	136,15
	EVENT ex	
	50 YARD FREESTYLE	
	NATIONAL RECORD: PUBLIC SCHOO	
	ey Wettook - Saugus, Ca. (5-16-15)	
MAT	TONAL RECORD: INDEPENDENT SCH	OOL.

18903

LINE

LINE

Gretch	en Walsh Harpeth Hall, Tr., (2:7-20)	21.59
NAMPON	SIPTINE	
134	Ainunds Shathel Fe Carnel III	12.46
MEE	History Pargle, St. Browning for South, In.	22.00
ME N	Bria Polace, So. — South Rooks HEAT, R	32.29
MIL	EllyChitelianus, Na.—Pros. In.	1234
ARS	Contaction, 8 - But the Co.	32.14
AK A	Anna School Selection (Se - Bullet, Fl	17.76
MET	Elewards St Assemption, No.	12.61
MEN	AbbyWarrant, St Brossfield East, W	72:54
SPASSOLATI		
ANE T	Magazicates a, it — Evenous Ts.	27.65
THE	Mogan Daniel & St Avent, Is	- 21/0

constant em	NU CHARLE	
AMET	Stregar Certains, it — Borrowest, To	
LANCE	Mogae Danid & Sa Aces, Sa	2100
LANET	Ten Salving Sc Carco Wargarth, Co	73.99
LANC 4	Gree Harrier, St Hutterwes, MA.	10.07
LHES	Steven Walf, St Independence, Va.	25:57
MES	Anson Olsseyers, Ts.—Prayles, Ct.	37.58
LHET	Body Resid S Rymoth, Mi.	32.63
LINES	Alesh Futuri, Jr Developme List, Fe	27.65
	Condition Lambers, So. — Edited Products, Mr	12,65

#### KEY

#### EVENT #3 100 YARD BUTTERFLY

Tool Huske-Yorktown, Vs. (2-25-21) 49:95 Claire Cargan - Cardinal Gibbons, N (2-7-20, 2-13-21, 2-20-21) 50.33

MARKET.	WILLIA JOSEP TT Manch send heart ray	36.80
DME 2	Test Howley, In-Sazed Hours, NY.	32.0k
1840.3	Complete Stoll, In Borowhead, Mr.	13.89
LMICK	Clear Factors (in Contact Chicken, NCQ-10-20).	ALM !
LNRS	Wesnetz Wastell, It — Carrell Ix.	51.31
LANCE	Anne (a.f) Helian-Bashan, Pl.	12:04
LANGE	Gag Televani, St Morandolog, Sa.	12.54
LANCE	Another Parkins, So.—Orenfeld, M.	51.72
CONSCIATION	PINAL.	
LANCE	Horgan Carbons, A.—Harrewood, Sr	38.24
1082	Ann Warning, It - Bodyand, Tr.	5501
DATE	Hartina Person, Ix.—Octobergs, On.	52.96
12001.4	Lazy Bell, St. Frank Ratge, Co.	\$1.77
1/HES	Maggie Schildow, Rr. — Carrier Mrt Plan, Co	440
INEE	innoon lighters, St.—Lake Sons, Fl	3901
LANCT	Recent Gillian, Sc.—Result Ratge, Co.	.0124
<b>SMER</b>	Ephigh Turken), Se — Greffere, Ve	1127

### EVENT #6 100 YARD FREESTYLE

40

Abbey Weitzell - Saugus, Ca. (5-16-15) 47-09/ Gretchen Wahh-Harpeth Hall, Tn. (2-8-20) 46.98 

THET	Seet Bergland, St.—Currol, In.	AB_70
TAMES	Seed Highs, No.—Karrland H.	48.16
IME#	Anches Bergin, St Bloomington South, In	-44.0V
INE3	Conditional III - Barteford Vi	<b>-#11</b>
LOE #	Lily Oronavers, Sc Pynx, In	48.57
MET	Amelicie Mecret, So Wathung Hills, RL	-44.71
L/HE S	Carly Havefilme, Nr.—Henry Tries, R	-012
омни		
EVME 2	Alty Waversk, Sc.—BrankSeld East, W.	49.75
IMEX	Nate Com, Sc.—Brians Co	4934
LAME 5	file Neich, 3c Assumption, By	44.05
LME 4	Maritesco Hodges, II Speny Margarita, Co.	-811
LANES	Alexis Fulton, it. — Downington East, Fis	_49.04
IMEG	Manita Satisandoloshan, Sr.—Bolen, Fl	-49.19
LANCE	Tela Salvine, Sc Santa Margarita, Co	431
MEE	Betherlanks St. Corpl. Is.	4841

**LANE 2** 



Bur U.S. -- Harriott. In. 

CAMES	Carrol - Carrol, In	0.07.10
Lane	Southernber - Bredfirth, W.	131.0
LIMES	Sent Western - Banda Sent Western, G.	
MA	ten illany - line Albay (R)	13540
CHET	Open Schapter - Open Adington, Oc.	
80.8	Darty Territr - Clarit, Ca	107
pocarr	CANTANAL CANTANAL SALENAL MC.	109
	King) Audieny—Well fairs beach, Fi	£12.19
•	Ferrory - Baltim Is.	1114
	Clery Ond - Grenwood Village Co.	100
	Helion-Burken - Hotgomoy Oy, Na	59837
	Herbit Auderts—Arrists, III	
	Per Drd No firm Fi.	2119

Carelli - Fort Wages, In....

#### 2021-2022 HIGH SCHOO CHAMPIONSHIP HEAT SHEETS

LEANNE SMITH PARA SWIMMING SUPERSTAF





#### TOO YARD BACKSTROKE NATIONAL RECORD PUBLIC SCHOOL Obvia Smolliga — Gentrovek So., IR. (11-17-12): S1.43recorder. Record Interestion School Phaebe Bacon — Stein Birgs, Md. G-8-20): 50.89

411000	A CONTRACTOR OF THE PARTY OF TH	735
CHAMPION LINE 1	Stee Wilhelm, 2: — Myrth Gard, M.	82.57
LHET		61.34
LHET	Happy Nameste, St Broad-Hillard, W	32.00
LME+	Date Gasse, N Gerbrot Gibbons, WCO 19-20.	49.817
DRES	Best Ferginal, It Cornel, It.	\$1.50
DIECO	Toppe (1946, N Sales Margaritis, G.	19.37
LHET	leat Vactory in Befford, Ph.	SUN
HER	Servely States, St. — Williamson, Al.	43.72
COMMONIA	DK FIRM	
1981	Sain Books, in Novems, Ko.	21.75
(ARC)	Was DAVING, In Fact Wayner Carroll, Yo	-BW
LINES	Carly Meeting 2: New Mixing Ch	
1866	Flore Housean, Sc Response To.	3188
	Market & Banks and Mark	

#### 100 YARD BIREASTSTROKE NICTIONAL RECORD PUBLIC ECHOOL RANISM Dubler, Aleba, One. 12-22-29, 56-35 MATIONAL RECORD: INDEPENDENT SO/4006. Alex Wellsh... Hospith Hall, Tr., (2-19-18) 59-08

1005

14909

938

43.77

Michaeles & ParCest R.

Dia Messay is -- Magistraca, Fig.

DIMEROR	SHIP FROME.	
MANEY	Sonly bandgern, Nr Barbline, Sa.	140.00
IME2:	Jeon Is S Debout HR, Dr.	10047
IMES	July Thomas, In Southful East, Mr.	1.00,00
JUE 4	lyda body 31. Sword dt.	96.40
IANES .	Earlys Gridley, Sc.—Bencher, B.,	3830
MES	Piper Crops, So Electricitated, Wa.	300.84
VAIC?	Middense String, k Linota Stevense, W.,	10046
LARS	Sever limber, lo Scenelle, le	7995,64
COMMODATI	ONTHAL	
LAMET	Rigge Toparichelas, 8 — own rersey II	-non
(AME)	Land World, St.—Territof, ()	tital
LHES	Some Holas, Sc Radiguet, NY	18035
INE4	Gara-Christopherian, Sa.—Westwinder, Ga.	3/8/81
INES	Many Carbellla, St Physiol, Co.	100.84
LAMEG	San Rainy, t William A. Swigh, M	100.00
LUES .	Serlin Britis, 2.—Chapmer Mantian, Lt.	101.05

#### SWIMMING WORLD

### 400 YMBD - 988-1 VBBDC SCHOOL NATIONAL RECORD, PARL (2-34-15) 2-15.18 page Bavet Cennel, ball (2-34-15) 2-15.18 page Bavet Cennel, Advan, Architecture, proposition of Carlos (2-34-16) 2-15.18 page Bavet Cennel (2-34-16) 2-15.18 day of Carlos (2-34-16) 2-

LAKET	Seekded-Borlins,II	125-98
LWR2	Facul Rober - Part Colline, Co.	12226
LAVES	Carrol - Carrol In	
CMEA	Senta Allegarita - III Allegarita, Sa. S. 18 22 Maria Magas, San Lahara, Region Clini, Janisa Na	ENLES-
CANCO.	Donated Law - Donated W.	1900
Lanca	Asserted - Washing County VS	+31.95
CHRET	Futroire—Blooklys Co.	12134
LARES	Billion - Activarille, R.	100
COMMOUN	Dictions Cardi-Sedise N	498.11
13672	Water Fark Winter Park, R.	
10013	Diarry Smith - Sourcesof Milege, Sp.	13140
UMLE	Rathore Hondam - Morrosmery Dy., Fa.	12161
LANES:	Dani Series Bern, Ta	570.06
LANE	ter they they disay (to	17046
DMLT	Men-Tries, h	121.70
CANED.		13120-0

CHANNEL		
	The Westerstee Schools Sa	
	Facilitate Con	
	NOENT SCHOOLS	

HICH SHOW SMIMMING & DIVING



1 Teagan O'Dell       1:55.15       22         2 Justina Kozan       1:58.32       21         3 Katie McLaughlin       1:59.84       15         4 Isabelle Odgers       1:59.99       18         5 Samantha Shelton       2:00.00       18         6 Asia Kozan       2:01.34       22         7 Lizzie Devitt       2:01.83       12         8 Julia Stafford       2:02.84       22         9 Mackenzie Degn       2:03.32       19         10 Isabella Abrajan       2:04.27       22	Girls 50 Freestyle		
3 Katie McLaughlin 4 Macky Hodges 5 Lindsay Ervin 6 Mackenzie Degn 7 Gracyn Aquino 8 Samantha Shelton 9 Justina Kozan 10 Teagan O'Dell 1 Katie McLaughlin 1 Heagan O'Dell 2 Teagan O'Dell 3 Samantha Shelton 9 Justina Kozan 1 Samantha Shelton 1 Samantha Shelton 1 Heagan O'Dell 2 Teagan O'Dell 3 Samantha Shelton 1 Heagan O'Dell 3 Samantha Shelton 1 Heagan O'Dell 3 Samantha Shelton 3 Samantha Shelton 3 Samantha Shelton 4 Teagan O'Dell 4 Samantha Shelton 5 Samantha Shelton 5 Samantha Shelton 6 Asia Kozan 5 Samantha Shelton 6 Samantha Shelton 7 Lizzie Devitt 8 Julia Stafford 8 Samantha Shelton 8 Samantha Shelton 8 Samantha Shelton 9 Mackenzie Degn 1 Sabella Abrajan 1 Samantha Shelton 2 Samantha Shelton 3 Anicka Delgado 1 Samantha Shelton 3 Samantha Shelton 5 Samantha	1 Anicka Delgao	:22.54	19
4 Macky Hodges	2 Teia Salvino	:22.58	22
5 Lindsay Ervin	· ·		
6 Mackenzie Degn			
7 Gracyn Aquino 223.09 8 Samantha Shelton 9 Justina Kozan 10 Teagan O'Dell 10 Teagan O'Dell 11 Katie McLaughlin 2 Macky Hodges 3 Ella Ristic 2 Teagan O'Dell 3 Ella Ristic 3 Teagan O'Dell 4 Teagan O'Dell 5 Teia Salvino 6 Justina Kozan 7 Anicka Delgado 8 Lindsay Ervin 9 Samantha Shelton 10 Mackenzie Degn 11 Eagan O'Dell 11 Espan O'Dell 12 Justina Kozan 12 Justina Shelton 12 Justina Shelton 13 Katie McLaughlin 14 Justina Shelton 15 Samantha Shelton 16 Asia Kozan 17 Lizzie Devitt 18 Julia Stafford 19 Justina Kozan 20 Justina Kozan			
8 Samantha Shelton	_		
9 Justina Kozan			
Internation			
I Katie McLaughlin			
1 Katie McLaughlin	J Teagan O Den	:23.30	22
Macky Hodges       :49.04       22       2 1         Ella Ristic       :49.24       19       3 1         Teagan O'Dell       :49.27       22       4 2         Teia Salvino       :49.34       22       5 1         Justina Kozan       :49.40       21       6 3         Anicka Delgado       :49.43       17       7 2         Lindsay Ervin       :49.48       22       8 3         Samantha Shelton       :49.58       17       9 3         Mackenzie Degn       :49.91       16       10 3         8 200 Individual Medley       Girls         Teagan O'Dell       1:55.15       22       1 3         Justina Kozan       1:58.32       21       2 3         Katie McLaughlin       1:59.84       15       3 1         Isabelle Odgers       1:59.99       18       4 1         Samantha Shelton       2:00.00       18       5 1         Asia Kozan       2:01.34       22       6 1         Lizzie Devitt       2:01.83       12       7 1         Julia Stafford       2:02.84       22       8 6         Mackenzie Degn       2:03.32       19       9 3	s 100 Freestyle		
3 Ella Ristic	1 Katie McLaughlin	:48.69	15
4 Teagan O'Dell	2 Macky Hodges	:49.04	22
5 Teia Salvino         :49.34         22         5 Katie McL           6 Justina Kozan         :49.40         21         6 Sydney Fr           7 Anicka Delgado         :49.43         17         7 Asia Kozar           8 Lindsay Ervin         :49.48         22         8 Samantha S           9 Samantha Shelton         :49.58         17         9 Justina Ko           10 Mackenzie Degn         :49.91         16         10 Teagan OT           irls 200 Individual Medley          1:55.15         22         1 Teagan OT           2 Justina Kozan         1:58.32         21         2 Samantha S           3 Katie McLaughlin         1:59.84         15         3 Macky Ho           4 Isabelle Odgers         1:59.99         18         4 Maggie M           5 Samantha Shelton         2:00.00         18         5 Katie McL           6 Asia Kozan         2:01.34         22         6 Isabella Ab           7 Lizzie Devitt         2:01.83         12         7 Ella Ristic           8 Julia Stafford         2:02.84         22         8 Gracyn Aq           9 Mackenzie Degn         2:03.32         19         9 Jax Shoult           10 Isabella Abrajan         2:04.27         22 </td <td>3 Ella Ristic</td> <td>:49.24</td> <td>19</td>	3 Ella Ristic	:49.24	19
6 Justina Kozan 7 Anicka Delgado 8 Lindsay Ervin 9 Samantha Shelton 10 Mackenzie Degn 11:55.15 12 Justina Kozan 11:55.15 13 Macky Hodgens 14:59.84 15 Jamantha Shelton 15:59.99 18 Julia Stafford 16 Justina Kozan 17 Lizzie Degn 18 Julia Stafford 19 Mackenzie Degn 2:04.27 2 Justina Kozan 2:04.27 2 Liztina Kozan 2:04.27 2 Lizzie Degn 2:05.25 2 Rifes 100 Butterfly 2 Listina Kozan 2:04.27 2 Liztina Kozan 2:05.25 2 Rifes 100 Backs 2:07.34 2 Rifes 100 Backs 3 Macky Hodgens 4 Maggie Mcd 5 Samantha Shelton 2:08.00 6 Asia Kozan 2:01.34 22 6 Isabella Abra 7 Lizzie Devitt 2:01.83 2:02.84 22 3 Rifes 12 3 Racky Hodgens 3 Lizzie Degn 2:03.32 3 Rifes McLaughlin 3 Lizzie Degn 3 Rifes McLaughlin 4 Samantha Shelton 5 Samantha	4 Teagan O'Dell	:49.27	22
7 Anicka Delgado	5 Teia Salvino	:49.34	22
8 Lindsay Ervin	6 Justina Kozan	:49.40	21
9 Samantha Shelton 10 Mackenzie Degn 249.91 16 10 Teagan O'Dell 11 Teagan O'Dell 2 Justina Kozan 158.32 2 1 2 Samantha Shelt 3 Katie McLaughlin 159.84 15 3 Macky Hodges 4 Isabelle Odgers 15 Samantha Shelton 200.00 18 5 Katie McLaugh 6 Asia Kozan 201.34 22 6 Isabella Abrajan 7 Lizzie Devitt 2 Justina Stefford 9 Mackenzie Degn 203.32 19 9 Jax Shoults 10 Isabella Abrajan 2:04.27 22 10 Teia Salvino    Cirls 100 Breastst  Cirls 100 Breasts  Cirls 100 Breastst  Cirls 100 Breasts  Cirls 100 Breasts  Cirls 100 Breasts  Cirls 100 Breasts  Cirls 100 Breast  Cirls 100 Br	_		
10 Mackenzie Degn	_		
Cirls 200 Individual Medley         Girls 100 Backstrol           1 Teagan O'Dell         1:55.15         22         1 Teagan O'Dell           2 Justina Kozan         1:58.32         21         2 Samantha Shelton           3 Katie McLaughlin         1:59.84         15         3 Macky Hodges           4 Isabelle Odgers         1:59.99         18         4 Maggie McGuin           5 Samantha Shelton         2:00.00         18         5 Katie McLaughl           6 Asia Kozan         2:01.34         22         6 Isabella Abrajan           7 Lizzie Devitt         2:01.83         12         7 Ella Ristic           8 Julia Stafford         2:02.84         22         8 Gracyn Aquino           9 Mackenzie Degn         2:03.32         19         9 Jax Shoults           10 Isabella Abrajan         2:04.27         22         10 Teia Salvino           Sirls 100 Butterfly           1 Katie McLaughlin         :51.53         15         1 Isabelle Odgers           2 Justina Kozan         :52.65         22         2 Miranda Renner           3 Anicka Delgado         :53.25         18         3 Katie Nugent           4 Samantha Shelton         :53.72         16         4 Kimmy Woolfer           5 Isabella Abraj	, , , , , , , , , , , , , , , , , , , ,		
1 Teagan O'Dell 2 Justina Kozan 1:58.32 2 1 2 Samantha Sheltot 3 Katie McLaughlin 1:59.84 1 Isabelle Odgers 1:59.99 1 8 4 Maggie McGuire 5 Samantha Shelton 2:00.00 1 8 5 Katie McLaughli 6 Asia Kozan 2:01.34 2 2 6 Isabella Abrajan 7 Lizzie Devitt 2:01.83 1 2 7 Ella Ristic 8 Julia Stafford 2:02.84 2 2 8 Gracyn Aquino 9 Mackenzie Degn 2:03.32 1 9 9 Jax Shoults 10 Isabella Abrajan 2:04.27 2 10 Teia Salvino     Sirls 100 Butterfly   Sirls 100 Breaststr   Katie McLaughlin   Samantha Shelton   Samantha Shelton   Sizessia   Samantha Shelton   Sama	10 Mackenzie Degn	:49.91	16
1 Teagan O'Dell       1:55.15       22       1 Teagan O'Dell         2 Justina Kozan       1:58.32       21       2 Samantha Sheltot         3 Katie McLaughlin       1:59.84       15       3 Macky Hodges         4 Isabelle Odgers       1:59.99       18       4 Maggie McGuire         5 Samantha Shelton       2:00.00       18       5 Katie McLaughlin         6 Asia Kozan       2:01.34       22       6 Isabella Abrajan         7 Lizzie Devitt       2:01.83       12       7 Ella Ristic         8 Julia Stafford       2:02.84       22       8 Gracyn Aquino         9 Mackenzie Degn       2:03.32       19       9 Jax Shoults         10 Isabella Abrajan       2:04.27       22       10 Teia Salvino         Irls 100 Butterfly         Girls 100 Breaststr         1 Katie McLaughlin       :51.53       15       1 Isabelle Odgers         2 Justina Kozan       :52.65       22       2 Miranda Renner         3 Anicka Delgado       :53.25       18       3 Katie Nugent         4 Samantha Shelton       :53.72       16       4 Kimmy Woolfer         5 Isabella Abrajan       :54.09       21       5 Teagan O'Dell         6 Mia Ristic       :55	irls 200 Individual Medley		
2 Justina Kozan       1:58.32       21       2 Samantha Shelto         3 Katie McLaughlin       1:59.84       15       3 Macky Hodges         4 Isabelle Odgers       1:59.99       18       4 Maggie McGuire         5 Samantha Shelton       2:00.00       18       5 Katie McLaughli         6 Asia Kozan       2:01.34       22       6 Isabella Abrajan         7 Lizzie Devitt       2:01.83       12       7 Ella Ristic         8 Julia Stafford       2:02.84       22       8 Gracyn Aquino         9 Mackenzie Degn       2:03.32       19       9 Jax Shoults         10 Isabella Abrajan       2:04.27       22       10 Teia Salvino         Eirls 100 Butterfly         Eirls 100 Breaststr         1 Katie McLaughlin       :51.53       15       1 Isabelle Odgers         2 Justina Kozan       :52.65       22       2 Miranda Renner         3 Anicka Delgado       :53.25       18       3 Katie Nugent         4 Samantha Shelton       :53.72       16       4 Kimmy Woolfen         5 Isabella Abrajan       :54.09       21       5 Teagan O'Dell         6 Mia Ristic       :55.01       19       6 Emily Gibson         7 Chloe Stinson       :55.21		1:55.15	22
3 Katie McLaughlin       1:59.84       15       3 Macky Hodges         4 Isabelle Odgers       1:59.99       18       4 Maggie McGuire         5 Samantha Shelton       2:00.00       18       5 Katie McLaughli         6 Asia Kozan       2:01.34       22       6 Isabella Abrajan         7 Lizzie Devitt       2:01.83       12       7 Ella Ristic         8 Julia Stafford       2:02.84       22       8 Gracyn Aquino         9 Mackenzie Degn       2:03.32       19       9 Jax Shoults         10 Isabella Abrajan       2:04.27       22       10 Teia Salvino         Sirls 100 Breaststr         1 Katie McLaughlin       :51.53       15       1 Isabelle Odgers         2 Justina Kozan       :52.65       22       2 Miranda Renner         3 Anicka Delgado       :53.25       18       3 Katie Nugent         4 Samantha Shelton       :53.72       16       4 Kimmy Woolfen         5 Isabella Abrajan       :54.09       21       5 Teagan O'Dell         6 Mia Ristic       :55.01       19       6 Emily Gibson         7 Chloe Stinson       :55.18       22       7 Amy Qin         8 Teagan O'Dell       :55.21       22       8 Julia Stafford	•		
4 Isabelle Odgers       1:59.99       18       4 Maggie McGuire         5 Samantha Shelton       2:00.00       18       5 Katie McLaughli         6 Asia Kozan       2:01.34       22       6 Isabella Abrajan         7 Lizzie Devitt       2:01.83       12       7 Ella Ristic         8 Julia Stafford       2:02.84       22       8 Gracyn Aquino         9 Mackenzie Degn       2:03.32       19       9 Jax Shoults         10 Isabella Abrajan       2:04.27       22       10 Teia Salvino         Iirls 100 Butterfly         1 Katie McLaughlin       :51.53       15       1 Isabelle Odgers         2 Justina Kozan       :52.65       22       2 Miranda Renner         3 Anicka Delgado       :53.25       18       3 Katie Nugent         4 Samantha Shelton       :53.72       16       4 Kimmy Woolfen         5 Isabella Abrajan       :54.09       21       5 Teagan O'Dell         6 Mia Ristic       :55.01       19       6 Emily Gibson         7 Chloe Stinson       :55.18       22       7 Amy Qin         8 Teagan O'Dell       :55.21       22       8 Julia Stafford         9 Asia Kozan       :55.27       21       9 Emily Boggess <td></td> <td>1:59.84</td> <td>15</td>		1:59.84	15
6 Asia Kozan       2:01.34       22       6 Isabella Abrajan         7 Lizzie Devitt       2:01.83       12       7 Ella Ristic         8 Julia Stafford       2:02.84       22       8 Gracyn Aquino         9 Mackenzie Degn       2:03.32       19       9 Jax Shoults         10 Isabella Abrajan       2:04.27       22       10 Teia Salvino <b>irls 100 Breaststro</b> 1 Katie McLaughlin       :51.53       15       1 Isabelle Odgers         2 Justina Kozan       :52.65       22       2 Miranda Renner         3 Anicka Delgado       :53.25       18       3 Katie Nugent         4 Samantha Shelton       :53.72       16       4 Kimmy Woolfend         5 Isabella Abrajan       :54.09       21       5 Teagan O'Dell         6 Mia Ristic       :55.01       19       6 Emily Gibson         7 Chloe Stinson       :55.18       22       7 Amy Qin         8 Teagan O'Dell       :55.21       22       8 Julia Stafford         9 Asia Kozan       :55.27       21       9 Emily Boggess	_	1:59.99	18
7 Lizzie Devitt       2:01.83       12       7 Ella Ristic         8 Julia Stafford       2:02.84       22       8 Gracyn Aquino         9 Mackenzie Degn       2:03.32       19       9 Jax Shoults         10 Isabella Abrajan       2:04.27       22       10 Teia Salvino         Irls 100 Butterfly         1 Katie McLaughlin       :51.53       15       1 Isabelle Odgers         2 Justina Kozan       :52.65       22       2 Miranda Renner         3 Anicka Delgado       :53.25       18       3 Katie Nugent         4 Samantha Shelton       :53.72       16       4 Kimmy Woolfend         5 Isabella Abrajan       :54.09       21       5 Teagan O'Dell         6 Mia Ristic       :55.01       19       6 Emily Gibson         7 Chloe Stinson       :55.18       22       7 Amy Qin         8 Teagan O'Dell       :55.21       22       8 Julia Stafford         9 Asia Kozan       :55.27       21       9 Emily Boggess	5 Samantha Shelton	2:00.00	18
8 Julia Stafford       2:02.84       22       8 Gracyn Aquino         9 Mackenzie Degn       2:03.32       19       9 Jax Shoults         10 Isabella Abrajan       2:04.27       22       10 Teia Salvino         Girls 100 Breaststro         Lirls 100 Butterfly         1 Katie McLaughlin       :51.53       15       1 Isabelle Odgers         2 Justina Kozan       :52.65       22       2 Miranda Renner         3 Anicka Delgado       :53.25       18       3 Katie Nugent         4 Samantha Shelton       :53.72       16       4 Kimmy Woolfend         5 Isabella Abrajan       :54.09       21       5 Teagan O'Dell         6 Mia Ristic       :55.01       19       6 Emily Gibson         7 Chloe Stinson       :55.18       22       7 Amy Qin         8 Teagan O'Dell       :55.21       22       8 Julia Stafford         9 Asia Kozan       :55.27       21       9 Emily Boggess	6 Asia Kozan	2:01.34	22
9 Mackenzie Degn       2:03.32       19       9 Jax Shoults         10 Isabella Abrajan       2:04.27       22       10 Teia Salvino         Irls 100 Butterfly         1 Katie McLaughlin       :51.53       15       1 Isabelle Odgers         2 Justina Kozan       :52.65       22       2 Miranda Renner         3 Anicka Delgado       :53.25       18       3 Katie Nugent         4 Samantha Shelton       :53.72       16       4 Kimmy Woolfend         5 Isabella Abrajan       :54.09       21       5 Teagan O'Dell         6 Mia Ristic       :55.01       19       6 Emily Gibson         7 Chloe Stinson       :55.18       22       7 Amy Qin         8 Teagan O'Dell       :55.21       22       8 Julia Stafford         9 Asia Kozan       :55.27       21       9 Emily Boggess	7 Lizzie Devitt	2:01.83	12
10   Isabella Abrajan   2:04.27   22   10   Teia Salvino	8 Julia Stafford	2:02.84	22
Girls 100 Butterfly           1 Katie McLaughlin         :51.53         15         1 Isabelle Odgers           2 Justina Kozan         :52.65         22         2 Miranda Renner           3 Anicka Delgado         :53.25         18         3 Katie Nugent           4 Samantha Shelton         :53.72         16         4 Kimmy Woolfende           5 Isabella Abrajan         :54.09         21         5 Teagan O'Dell           6 Mia Ristic         :55.01         19         6 Emily Gibson           7 Chloe Stinson         :55.18         22         7 Amy Qin           8 Teagan O'Dell         :55.21         22         8 Julia Stafford           9 Asia Kozan         :55.27         21         9 Emily Boggess	9 Mackenzie Degn	2:03.32	19
1 Katie McLaughlin       :51.53       15       1 Isabelle Odgers         2 Justina Kozan       :52.65       22       2 Miranda Renner         3 Anicka Delgado       :53.25       18       3 Katie Nugent         4 Samantha Shelton       :53.72       16       4 Kimmy Woolfende         5 Isabella Abrajan       :54.09       21       5 Teagan O'Dell         6 Mia Ristic       :55.01       19       6 Emily Gibson         7 Chloe Stinson       :55.18       22       7 Amy Qin         8 Teagan O'Dell       :55.21       22       8 Julia Stafford         9 Asia Kozan       :55.27       21       9 Emily Boggess	10 Isabella Abrajan	2:04.27	22
1 Katie McLaughlin       :51.53       15       1 Isabelle Odgers         2 Justina Kozan       :52.65       22       2 Miranda Renner         3 Anicka Delgado       :53.25       18       3 Katie Nugent         4 Samantha Shelton       :53.72       16       4 Kimmy Woolfende         5 Isabella Abrajan       :54.09       21       5 Teagan O'Dell         6 Mia Ristic       :55.01       19       6 Emily Gibson         7 Chloe Stinson       :55.18       22       7 Amy Qin         8 Teagan O'Dell       :55.21       22       8 Julia Stafford         9 Asia Kozan       :55.27       21       9 Emily Boggess	Girls 100 Butterfly		
2 Justina Kozan       :52.65       22       2 Miranda Renner         3 Anicka Delgado       :53.25       18       3 Katie Nugent         4 Samantha Shelton       :53.72       16       4 Kimmy Woolfende         5 Isabella Abrajan       :54.09       21       5 Teagan O'Dell         6 Mia Ristic       :55.01       19       6 Emily Gibson         7 Chloe Stinson       :55.18       22       7 Amy Qin         8 Teagan O'Dell       :55.21       22       8 Julia Stafford         9 Asia Kozan       :55.27       21       9 Emily Boggess	-	:51.53	15
3 Anicka Delgado       :53.25       18       3 Katie Nugent         4 Samantha Shelton       :53.72       16       4 Kimmy Woolfende         5 Isabella Abrajan       :54.09       21       5 Teagan O'Dell         6 Mia Ristic       :55.01       19       6 Emily Gibson         7 Chloe Stinson       :55.18       22       7 Amy Qin         8 Teagan O'Dell       :55.21       22       8 Julia Stafford         9 Asia Kozan       :55.27       21       9 Emily Boggess	2		22
4 Samantha Shelton       :53.72       16       4 Kimmy Woolfender         5 Isabella Abrajan       :54.09       21       5 Teagan O'Dell         6 Mia Ristic       :55.01       19       6 Emily Gibson         7 Chloe Stinson       :55.18       22       7 Amy Qin         8 Teagan O'Dell       :55.21       22       8 Julia Stafford         9 Asia Kozan       :55.27       21       9 Emily Boggess	3 Anicka Delgado		18
5 Isabella Abrajan       :54.09       21       5 Teagan O'Dell         6 Mia Ristic       :55.01       19       6 Emily Gibson         7 Chloe Stinson       :55.18       22       7 Amy Qin         8 Teagan O'Dell       :55.21       22       8 Julia Stafford         9 Asia Kozan       :55.27       21       9 Emily Boggess	<del>-</del>		16
6 Mia Ristic       :55.01       19       6 Emily Gibson         7 Chloe Stinson       :55.18       22       7 Amy Qin         8 Teagan O'Dell       :55.21       22       8 Julia Stafford         9 Asia Kozan       :55.27       21       9 Emily Boggess		:54.09	21
7 Chloe Stinson       :55.18       22       7 Amy Qin         8 Teagan O'Dell       :55.21       22       8 Julia Stafford         9 Asia Kozan       :55.27       21       9 Emily Boggess	·	:55.01	19
9 Asia Kozan :55.27 21 9 Emily Boggess	7 Chloe Stinson	:55.18	22
• • • •	8 Teagan O'Dell	:55.21	22
10 Miranda Renner :55.48 19 10 Lia Wiyanto		:55.27	21
	10 Miranda Renner	:55.48	19

### Santa Margarita All-Time Top 10



Boys 50 Freestyle			Boys 200 Freestyle		
1 Phillipe Demers	:20.54	97	1 Grant Shoults	1:33.26	16
2 Grant Shoults	:20.75	16	2 Phillipe Demers	1:37.54	97
3 AJ Rossman	:20.78	17	3 Jaden Ficklen	1:38.57	22
4 Hunter Cehelnik	:20.89	22	4 Marc Morizono	1:38.96	15
5 Ramon Jiang	:20.94	22	5 Tony Ju	1:39.45	21
6 Yurian Quinones	:21.05	19	6 Allen Cai	1:39.96	21
7 Tony Ju	:21.25	22	7 Jonathan Russell	1:40.25	00
8 Allen Cai	:21.26	21	8 Noah Brune	1:40.59	19
9 Frank Uxa	:21.31	97	9 Hunter Cehelnik	1:40.63	22
10 Lucas Morales-Ostergaard	:21.32	21	10 Jack Nugent	1:40.92	22
Boys 100 Freestyle			Boys 500 Freestyle		
1 Grant Shoults	:44.80	16	1 Grant Shoults	4:12.87	16
2 Phillipe Demers	:44.86	97	2 Humberto Najera	4:26.19	21
3 Hunter Cehelnik	:45.30	22	3 Noah Brune	4:26.24	19
4 Tony Ju	:45.55	21	4 Marc Morizono	4:28.10	15
5 Jaden Ficklen	:45.71	22	5 Keller Morgan	4:29.70	21
6 Allen Cai	:45.91	22	6 Alexandru Ispas	4:30.13	21
7 Keller Morgan	:45.98	22	7 Matt Martin	4:33.75	97
8 Marc Morizono	:46.32	14	8 Tony Ju	4:34.00	22
9 AJ Rossman	:46.37	18	9 Edmund Herlihy	4:34.89	01
10 Ramon Jiang	:46.45	22	10 Brendan Herlihy	4:35.75	94
Boys 200 Individual Medley			Boys 100 Backstroke		
1 Humberto Najera	1:47.26	21	1 Ramon Jiang	:49.13	22
2 Keller Morgan	1:47.37	22	2 AJ Rossman	:49.49	18
3 Grant Shoults	1:48.33	15	3 Kevin Tu	:49.85	17
4 Daniel Verdolaga	1:49.10	22	4 Jerry Yan	:50.27	22
5 Lucas Morales-Ostergaard	1:51.12	19	5 Jack Nugent	:50.44	22
6 Frank Uxa	1:51.58	98	6 Humberto Najera	:50.48	22
7 Nathan Wu	1:52.03	21	7 Lucas Morales-Ostergaard	:51.04	19
8 Phillipe Demers	1:52.15	97	8 Grant Shoults	:51.04	15
9 Jack Nugent	1:52.17	21	9 Phillipe Demers	:51.10	97
10 Jackson Odgers	1:52.47	18	10 Harris Radie	:51.68	01
Boys 100 Butterfly			Boys 100 Breaststroke		
1 Grant Shoults	:48.11	16	1 Keller Morgan	:55.66	22
2 Phillipe Demers	:48.25	97	2 Jacky Xing	:56.38	22
3 Daniel Verdolaga	:48.42	22	3 Alexander Qu	:56.74	17
4 Jerry Yan	:48.92	22	4 Nathan Wu	:57.27	21
5 Kevin Tu	:49.72	19	5 Daniel Verdolaga	:57.52	21
6 Tony Ju	:50.09	22	6 Kevin Henricks	:57.59	91
7 Allen Cai	:50.41	21	7 Mark Reese	:57.73	09
8 Keller Morgan	:50.42	22	8 Jackson Odgers	:57.79	18
9 Noah Brune	:50.86	19	9 Arturo Cerda	:58.43	13
10 Jacky Xing	:50.89	21	10 Grant Shoults	:58.54	16
J					- 0





"Did you hear the joke about the chicken and the hippo?"





"Who's taking photos? Should we smile?"



"CIF warm-up looks like an SM practice!"



"Awww...how cute!!"



"Let's GOOOOO!!!!"



# Santa Margarita Swimming & Diving Sponsors 2023

Apple Photography
BSN
California Ultimate Designs
Dezso Farkas
Kevin Duffy
The Eich Family
Harvest Realty—Carol Li
Hoag Orthopedic Institute
Jino Lee
Audrey, Simon, and Teresa Lee
U.S. Bank
William Lyon Homes















PANORAMIX™ HD LENS ULTRA LOW PROFILE FLEXIBLE
NOSE BRIDGE
FOUR SIZE OFTIONS

TYR.com

